

BUREAU OF CRIMINAL IDENTIFICATION

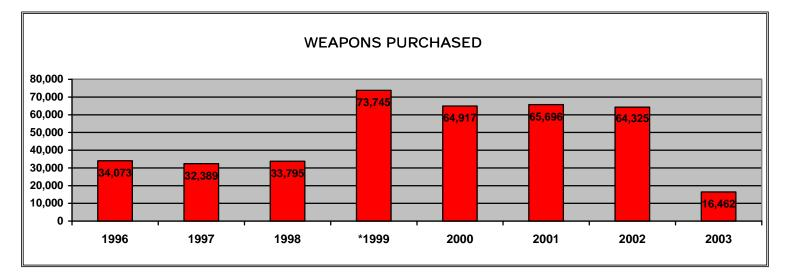
FIREARMS STATISTICAL REVIEW

FIRST QUARTER 2003

Monthly Totals (12 Months)

Month	Total	Denials	Denial Reasons					Denial %
			WARRANT	RECORD	*D V	*P 0	*OTHER	
MAR '03	6,069	172	43	55	28	40	6	2.8%
FEB '03	5,785	130	27	55	23	22	3	2.2%
JAN '03	4,608	120	27	43	26	22	2	2.6%
DEC '02	9,891	176	62	43	23	45	3	1.7%
NOV '02	6,304	136	34	49	23	26	4	2.2%
OCT '02	6,107	125	34	47	25	16	3	2.0%
SEP '02	5,745	122	44	40	19	16	3	2.1%
AUG '02	4,800	116	36	39	21	20	0	2.4%
JUL '02	3,767	98	28	29	22	18	1	2.6%
JUN '02	3,908	98	24	49	15	8	2	2.5%
MAY '02	4,557	81	19	22	19	17	4	1.8%
APR '02	4,625	117	31	39	22	22	3	2.5%
TOTALS	66,166	1,491	409	510	266	272	34	2.3%

* Note D V = Domestic Violence P O = Protective Order * OTHER = Drug addiction, Mental Incompetent, Illegal Alien, Renounce Citizenship, Dishonorable Discharge, National Instant Check Denial



*The dramatic increase in weapon purchases in 1999 can be attributed to the federal statute requiring background checks on long guns, (rifle and shotguns), being implemented in November 1998.

FIREARMS TRANSFERS BY COUNTY FIRST QUARTER 2003

There were 16,462 requests to purchase weapons during the 1ST quarter of 2003. 422 requests were denied. The following tables reflect transfer requests by county, and the reason purchases were denied.

COUNTY	REQUESTS	PERCENT	COUNTY	REQUESTS	PERCENT
BEAVER	128	0.8%	PIUTE	0	0%
BOX ELDER	84	.5%	RICH	1	0%
CACHE	718	4.4%	SALT LAKE	4,581	27.8%
CARBON	255	1.5%	SAN JUAN	19	.1%
DAGGETT	0	0%	SANPETE	75	.5%
DAVIS	539	3.3%	SEVIER	218	1.3%
DUCHESNE	27	.2%	SUMMIT	31	.2%
EMERY	43	.3%	TOOELE	505	3.1%
GARFIELD	12	.1%	UINTAH	795	4.8%
GRAND	62	.4%	UTAH	2,599	15.8%
IRON	560	3.4%	WASATCH	15	.1%
JUAB	93	.6%	WASHINGTON	1,091	6.6%
KANE	69	.4%	WAYNE	1	.0%
MILLARD	160	1.0%	WEBER	2,535	15.4%
MORGAN	13	.1%	TOTAL	22,302	

*1,233 did not list a county

DENIALS

Month	Total	Denials	Denial Reasons					Denial %
			WARRANT	RECORD	*D V	*P O	*OTHER	
MAR '03	6,069	172	43	55	28	40	6	2.8%
FEB '03	5,785	130	27	55	23	22	3	2.2%
JAN '03	4,608	120	27	43	26	22	2	2.6%
	16,462	422	97	153	77	84	11	2.6%

*D.V.= Domestic Violence Conviction *P.O. = Protective Order

* OTHER = Drug addiction, Mental Incompetent, Illegal Alien, Renounce Citizenship, Dishonorable Discharge, National Instant Check Denial

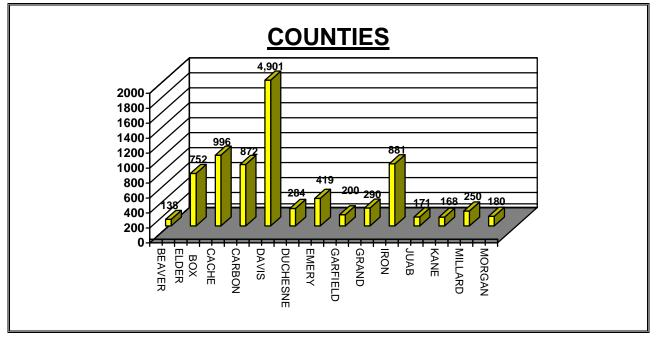
1,505 Requests were pawn redemption's, of which 67 were denied.

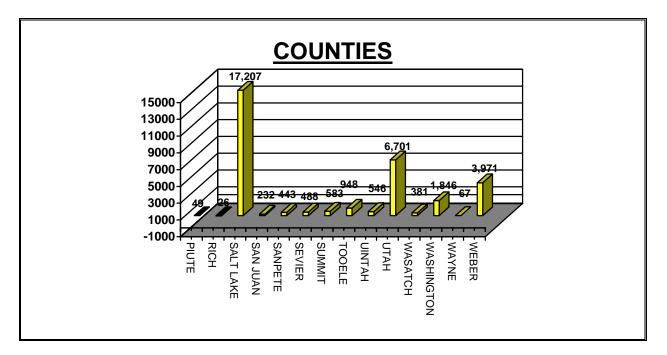
14,957 were sales of new or used weapons, of which 355 were denied.

CONCEALED WEAPONS 1st QUARTER 2003

OVERVIEW 53,232 Total Valid Permits as of Mar 31, 2003 1,588 Permits Issued 1st Quarter 18 Permits Revoked 1ST Quarter

CONCEALED PERMIT DISTRIBUTION BY COUNTY





CONCEALED PERMIT STATISTICS

33.4% of total permits are located in Salt Lake County
13.0% of total permits are located in Utah County
9.5% of total permits are located in Davis County
7.7% of total permits are located in Weber County
22.7% of total permits are located in counties off the Wasatch front
14.4% of total permits are held by non-residents
*All percentages rounded

21 new concealed carry applications were denied during the 4th quarter of 2002. The applicant has the right to appeal to the Concealed Permit Board, which will review the reason for denial. Approximately 20 revocation and denial appeals are reviewed by the Concealed Permit Board each quarter, the Board overturns approximately 1% after review.

A permit application may be denied for any of the following reasons:

- 1. Felony conviction
- 2. Convicted of an offense involving the use of Alcohol
- 3. Convicted of a Crime of Violence
- 4. Convicted of any offenses involving Controlled Substance
- 5. Convicted of an offense of Moral Turpitude (Fraud, Theft, Shoplifting, etc.)
- 6. Convicted of an offense involving Domestic Violence

7. Has been adjudicated as Mentally Incompetent

8. Is not qualified to purchase and possess a dangerous weapon or handgun pursuant to federal law

9. Cause to believe applicant may be a danger to self or others by evidence including but not restricted to:

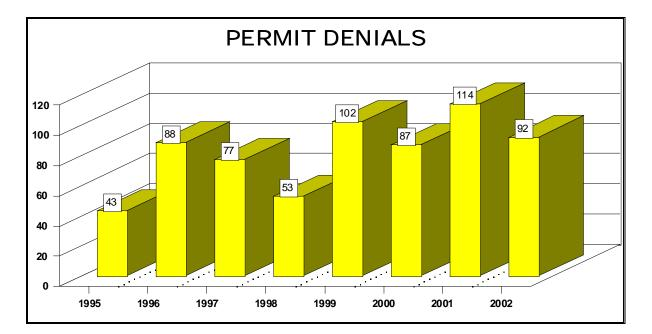
A. Past pattern of behavior involving unlawful violence or threats of unlawful violence

B. Past participation in incidents involving unlawful violence or threats of unlawful violence

C. Conviction of any offense in involving weapons violations

10. Not qualified to purchase and possess a dangerous weapon under federal law. When assessing good character the bureau may consider mitigating circumstances. Mitigating

circumstances may include length of time since an offense, number of offenses, and type of offenses.



REVOCATIONS 4th QUARTER 2002

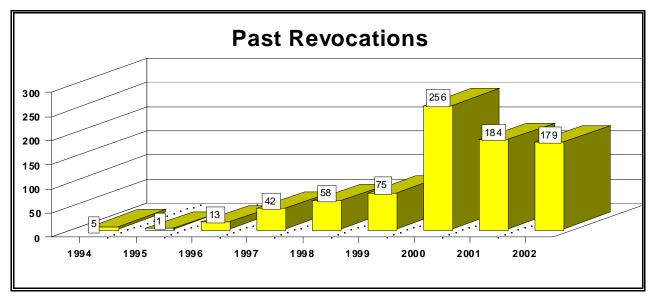
27 Concealed Carry Permits were revoked during the 4th quarter of 2002. Listed below are the reasons for revocation.

REASON	OCT '02	NOV '02	DEC '02
ALCOHOL VIOLATION	0	0	0
PROTECTIVE ORDER	3	0	5
WANTED PERSON	2	0	3
FIREARM OFFENSE	1	0	1
THREAT TO SELF/OTHERS	0	0	0
DOMESTIC VIOLENCE	2	1	1
MORAL TURPITUDE	0	3	0
CONTROLLED SUBSTANCE	0	1	1
FELONY	1	1	1
TOTAL	9	6	12

Felonies included:

Theft Drugs Aggravated Sex Abuse of Child

*Some permit holders had multiple charges, however only the most serious charge is represented.



*In February of 2000, BCI implemented a new program to ensure the integrity of the Utah Concealed Carry Permit by checking arrest records on a daily basis, this accounts for the dramatic 241.3% increase seen in 2000.