UTAH DEPARTMENT OF PUBLIC SAFETY



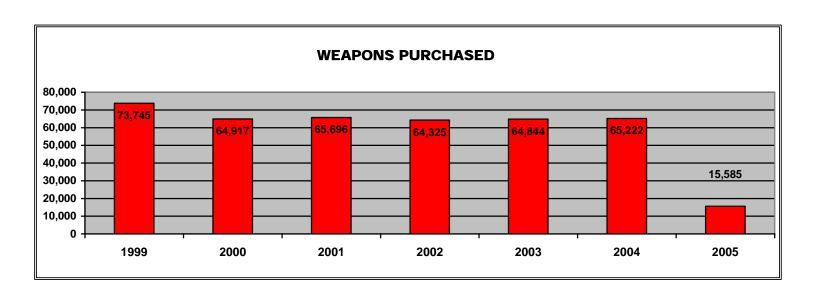
BUREAU OF CRIMINAL IDENTIFICATION

FIREARMS STATISTICAL REVIEW

FIRST QUARTER 2005

Brady Monthly Totals (12 Months)

Month	Total	Denials	Denial Reasons				Denial %	
			WARRANT	RECORD	*D V	*P O	*OTHER	
MAR'05	5,412	219	63	56	62	29	9	4.0%
FEB '05	5,522	223	61	71	56	17	18	4.0%
JAN '05	4,651	143	44	41	22	15	21	3.1%
DEC '04	10,882	254	81	85	41	32	15	2.3%
NOV '04	6,226	198	39	69	47	25	18	3.2%
OCT '04	6,191	206	50	64	43	27	22	3.3%
SEP '04	5,914	227	54	78	42	26	27	3.9%
AUG '04	4,500	156	55	38	35	17	11	3.5%
JUL '04	4,178	184	42	52	37	19	34	4.4%
JUN '04	3,912	157	27	54	45	16	15	4.0%
MAY '04	4,055	120	23	43	34	15	5	3.0%
APR '04	4,602	156	45	38	42	17	14	3.4%
TOTALS	66,045	2,243	584	689	506	255	209	3.4%



^{*} Note D V = Domestic Violence P O = Protective Order * OTHER = Drug addiction, Mental Incompetent, Illegal Alien, Renounced Citizenship, Dishonorable Discharge, National Instant Check Denial (NICS)

FIREARM TRANSFERS BY COUNTY

FIRST QUARTER 2005

There were 15,585 requests to purchase weapons during the 1ST quarter of 2005. 585 requests were denied. The following tables reflect transfer requests by county, and the reason purchases were denied.

COUNTY	REQUESTS	PERCENT	COUNTY	REQUESTS	PERCENT
BEAVER	122	0.8%	PIUTE	0	0.0%
BOX ELDER	103	0.7%	RICH	0	0.0%
CACHE	623	4.0%	SALT LAKE	4,768	30.6%
CARBON	265	1.7%	SAN JUAN	4	0.0%
DAGGETT	0	0.0%	SANPETE	64	0.4%
DAVIS	578	3.7%	SEVIER	274	1.8%
DUCHESNE	170	1.1%	SUMMIT	30	0.2%
EMERY	49	0.3%	TOOELE	479	3.1%
GARFIELD	6	0.0%	UINTAH	950	6.1%
GRAND	56	0.4%	UTAH	2,726	17.5%
IRON	497	3.2%	WASATCH	20	0.1%
JUAB	39	0.3%	WASHINGTON	1,085	7.0%
KANE	66	0.4%	WAYNE	1	0.0%
MILLARD	139	0.9%	WEBER	2,446	15.7%
MORGAN	25	0.2%	TOTAL	15,585	

^{*} All percentages rounded

DENIALS

Month	Total	Denials	Denial Reasons				Denial %	
			WARRANT	RECORD	*D V	*P O	*OTHER	
MAR '05	5,412	219	63	56	62	29	9	4.0%
FEB '05	5,522	223	61	71	56	17	18	4.0%
JAN '05	4,651	143	44	41	22	15	21	3.1%
TOTALS	15,585	585	168	168	140	61	48	3.8%

^{*}D.V.= Domestic Violence Conviction *P.O. = Protective Order

^{*} OTHER = Drug addiction, Mental Incompetent, Illegal Alien, Renounce Citizenship, Dishonorable Discharge, National Instant Check Denial (NICS)

^{1,887} Requests were pawn redemptions, of which 121 (6.4%) were denied.

^{13,698} Requests were sales of new or used weapons, of which 464 (3.4%) were denied.

CONCEALED WEAPONS 1ST QUARTER 2005

OVERVIEW

63,077 Total Valid Permits as of March 31, 2005 2,215 Permits Issued 1st Quarter 4,597 Permits Renewed 1st Quarter 45 Permits Revoked 1st Quarter 34 Applications Denied 1st Quarter

34 new concealed carry applications were denied during the 1st quarter of 2005. The applicant has the right to appeal to the Concealed Permit Review Board, which will review the reason for denial. Approximately 8 revocation and denial appeals are reviewed by the Concealed Permit Board each quarter, the Board overturns approximately 1% after review.

A permit application may be denied for any of the following reasons:

- 1. Felony conviction
- 2. Convicted of an offense involving the use of alcohol
- 3. Convicted of a crime of violence
- 4. Convicted of any offenses involving controlled substance
- 5. Convicted of an offense of moral turpitude (fraud, theft, tax evasion, issuing bad checks, robbery, bribery, perjury, extortion, arson, criminal mischief, falsifying government records, forgery, receiving stolen property, burglary, vandalism, kidnapping)
- 6. Convicted of an offense involving domestic violence
- 7. Has been adjudicated as mentally incompetent
- 8. Is not qualified to purchase and possess a dangerous weapon or handgun pursuant to federal law
- 9. Cause to believe applicant may be a danger to self or others by evidence including but not restricted to:
 - A. Past pattern of behavior involving unlawful violence or threats of unlawful violence
 - B. Past participation in incidents involving unlawful violence or threats of unlawful violence
 - C. Conviction of any offense in involving weapons violations
- 10. Not qualified to purchase and possess a dangerous weapon under federal law.

When assessing good character the bureau may consider mitigating circumstances. Mitigating circumstances may include length of time since an offense, number of offenses, and type of offenses.

DENIALS 1ST QUARTER 2005

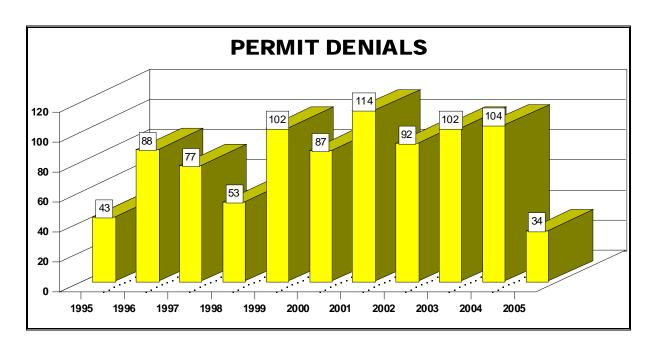
34 Concealed Carry Permit applications were denied during the 1st quarter of 2005. Listed below are the reasons for denial.

REASON	JAN '05	FEB '05	MAR '05
ALCOHOL VIOLATION	4	4	3
PROTECTIVE ORDER	0	0	0
WANTED PERSON	0	0	0
FIREARM OFFENSE	1	1	0
THREAT TO SELF/OTHERS	1	1	0
DOMESTIC VIOLENCE	1	0	0
MORAL TURPITUDE	1	4	0
CONTROLLED SUBSTANCE	0	0	1
FELONY	7	4	1
OTHER	0	0	0
TOTAL	15	14	5

Felonies included:

Aggravated Sex Abuse of Child Aggravated Assault Aggravated Battery Drug Trafficking Grand Theft Burglary Drugs

^{*}Some permit holders had multiple charges, however only the most serious charge is represented.



REVOCATIONS 1ST QUARTER 2005

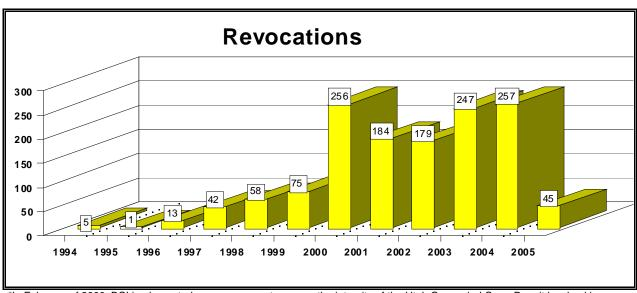
45 Concealed Carry Permits were revoked during the 1st quarter of 2005. Listed below are the reasons for revocation.

REASON	JAN '05	FEB '05	MAR '05
ALCOHOL VIOLATION	4	3	8
PROTECTIVE ORDER	2	0	0
WANTED PERSON	1	0	0
FIREARM OFFENSE	0	0	1
THREAT TO SELF/OTHERS	1	0	0
DOMESTIC VIOLENCE	3	0	5
MORAL TURPITUDE	3	4	2
CONTROLLED SUBSTANCE	1	0	2
FELONY	2	0	3
OTHER	0	0	0
TOTAL	17	7	21

Felonies included:

Sex Abuse of a Child Income Tax Evasion Fraud Drugs

*Some permit holders had multiple charges, however only the most serious charge is represented.



*In February of 2000, BCI implemented a new program to ensure the integrity of the Utah Concealed Carry Permit by checking arrest records on a daily basis, this accounts for the dramatic 241.3% increase seen in 2000.