UTAH DEPARTMENT OF PUBLIC SAFETY



BUREAU OF CRIMINAL IDENTIFICATION

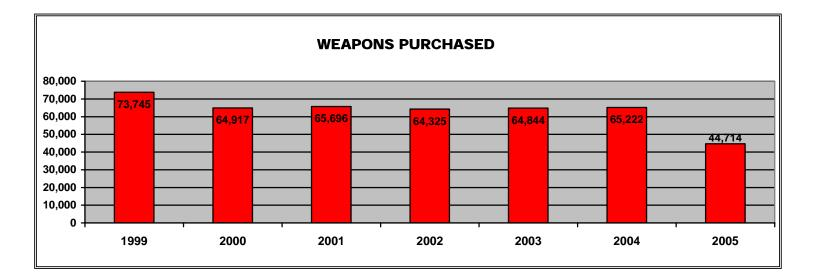
FIREARMS STATISTICAL REVIEW

THIRD QUARTER 2005

Brady Monthly Totals (12 Months)

Month	Total	Denials	Denial Reasons					Denial %
			WARRANT	RECORD	*D V	*P 0	*OTHER	
SEP '05	7,442	247	62	68	61	34	22	3.3%
AUG '05	4,746	175	53	43	49	21	9	3.7%
JUL '05	3,804	127	37	34	24	7	25	3.3%
JUN '05	4,246	140	38	44	34	18	6	3.3%
MAY '05	4,083	136	30	46	35	9	16	3.3%
APR '05	4,808	183	50	50	41	21	21	3.8%
MAR'05	5,412	219	63	56	62	29	9	4.0%
FEB '05	5,522	223	62	71	56	17	17	4.0%
JAN '05	4,651	143	44	41	22	15	21	3.1%
DEC '04	10,882	254	81	85	41	32	15	2.3%
NOV '04	6,226	198	39	69	47	25	18	3.2%
OCT '04	6,191	206	50	64	43	27	22	3.3%
TOTALS	68,013	2,251	609	671	515	255	201	3.3%

* Note D V = Domestic Violence P O = Protective Order * OTHER = Drug addiction, Mental Incompetent, Illegal Alien, Renounced Citizenship, Dishonorable Discharge, National Instant Check Denial (NICS)



FIREARM TRANSFERS BY COUNTY

THIRD QUARTER 2005

There were 15,992 requests to purchase weapons during the 3RD quarter of 2005. 549 requests were denied. The following tables reflect transfer requests by county, and the reason purchases were denied.

COUNTY	REQUESTS	PERCENT	COUNTY	REQUESTS	PERCENT
BEAVER	141	0.9%	PIUTE	0	0.0%
BOX ELDER	42	0.3%	RICH	0	0.0%
CACHE	639	4.0%	SALT LAKE	4,087	25.6%
CARBON	189	1.2%	SAN JUAN	5	0.0%
DAGGETT	0	0.0%	SANPETE	74	0.5%
DAVIS	523	3.3%	SEVIER	256	1.6%
DUCHESNE	150	0.9%	SUMMIT	62	0.4%
EMERY	39	0.2%	TOOELE	506	3.2%
GARFIELD	15	0.1%	UINTAH	773	4.8%
GRAND	38	0.2%	UTAH	3,983	24.9%
IRON	495	3.1%	WASATCH	23	0.1%
JUAB	14	0.1%	WASHINGTON	1,051	6.6%
KANE	70	0.4%	WAYNE	1	0.0%
MILLARD	136	0.9%	WEBER	2,557	16.0%
MORGAN	126	0.8%	TOTAL	15,992	

* All percentages rounded

DENIALS

Month	Total	Denials	Denial Reasons				Denial %	
			WARRANT	RECORD	*D V	*P O	*OTHER	
SEP '05	7,442	247	62	68	61	34	22	3.3%
AUG '05	4,746	175	53	43	49	21	9	3.7%
JUL '05	3,804	127	37	34	24	7	25	3.3%
TOTALS	15,992	549	152	145	134	62	56	3.4%

*D.V.= Domestic Violence Conviction *P.O. = Protective Order

* OTHER = Drug addiction, Mental Incompetent, Illegal Alien, Renounce Citizenship, Dishonorable Discharge, National Instant Check Denial (NICS)

1,771 Requests were pawn redemptions, of which 95 (5.4%) were denied.

14,212 Requests were sales of new or used weapons, of which 454 (3.2%) were denied.

CONCEALED WEAPONS 3RD QUARTER 2005

OVERVIEW

67,944 Total Valid Permits as of September 30, 2005 2,214 Permits Issued 3rd Quarter 941 Permits Renewed 3rd Quarter 52 Permits Revoked 3rd Quarter 42 Applications Denied 3rd Quarter

42 new concealed carry applications were denied during the 3rd quarter of 2005. The applicant has the right to appeal to the Concealed Permit Review Board, which will review the reason for denial. Approximately 6 revocation and denial appeals are reviewed by the Concealed Permit Board each quarter, the Board overturns approximately 1% after review.

A permit application may be denied for any of the following reasons:

- 1. Felony conviction
- 2. Convicted of an offense involving the use of alcohol
- 3. Convicted of a crime of violence
- 4. Convicted of any offenses involving controlled substance

5. Convicted of an offense of moral turpitude (fraud, theft, tax evasion, issuing bad checks, robbery, bribery, perjury, extortion, arson, criminal mischief, falsifying

government records, forgery, receiving stolen property, burglary, vandalism, kidnapping)

6. Convicted of an offense involving domestic violence

7. Has been adjudicated as mentally incompetent

8. Is not qualified to purchase and possess a dangerous weapon or handgun pursuant to federal law

9. Cause to believe applicant may be a danger to self or others by evidence including but not restricted to:

A. Past pattern of behavior involving unlawful violence or threats of unlawful violence

B. Past participation in incidents involving unlawful violence or threats of unlawful violence

C. Conviction of any offense in involving weapons violations

When assessing good character the bureau may consider mitigating circumstances. Mitigating circumstances may include length of time since an offense, number of offenses, and type of offenses.

DENIALS 3rd QUARTER 2005

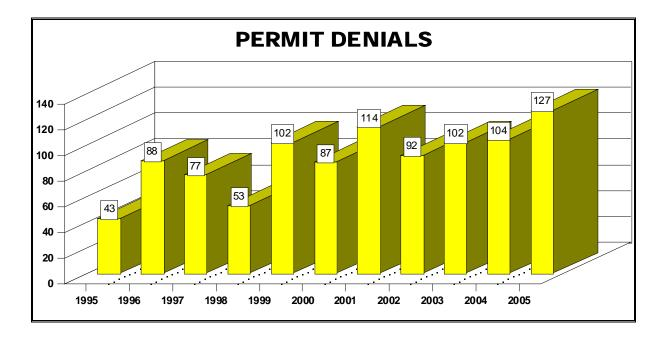
42 Concealed Carry Permit applications were denied during the 3rd quarter of 2005. Listed below are the reasons for denial.

REASON	JUL '05	AUG '05	SEP '05
ALCOHOL VIOLATION	10	5	5
PROTECTIVE ORDER	2	0	0
WANTED PERSON	0	0	3
FIREARM OFFENSE	0	3	0
THREAT TO SELF/OTHERS	0	0	0
DOMESTIC VIOLENCE	0	0	0
MORAL TURPITUDE	3	1	1
CONTROLLED SUBSTANCE	2	0	1
FELONY	3	2	1
OTHER	0	0	0
TOTAL	20	11	11

Felonies included:

Possession of State Property Burglary of a Vehicle Grand Theft Auto Fraud

*Some permit holders had multiple charges, however only the most serious charge is represented.



REVOCATIONS 3rd QUARTER 2005

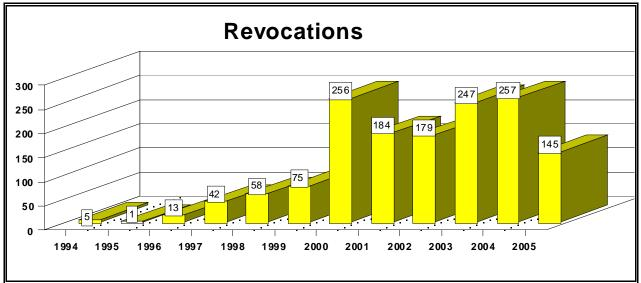
52 Concealed Carry Permits were revoked during the 3rd quarter of 2005. Listed below are the reasons for revocation.

REASON	JUL '05	AUG '05	SEP '05
ALCOHOL VIOLATION	3	11	5
PROTECTIVE ORDER	1	6	0
WANTED PERSON	0	0	0
FIREARM OFFENSE	1	2	2
THREAT TO SELF/OTHERS	0	0	0
DOMESTIC VIOLENCE	2	4	4
MORAL TURPITUDE	1	6	2
CONTROLLED SUBSTANCE	0	0	0
FELONY	0	0	2
OTHER	0	0	0
TOTAL	8	29	15

Felonies included:

Altering a Prescription Robbery

*Some permit holders had multiple charges, however only the most serious charge is represented.



*In February of 2000, BCI implemented a new program to ensure the integrity of the Utah Concealed Carry Permit by checking arrest records on a daily basis, this accounts for the dramatic 241.3% increase seen in 2000.