UTAH DEPARTMENT OF PUBLIC SAFETY



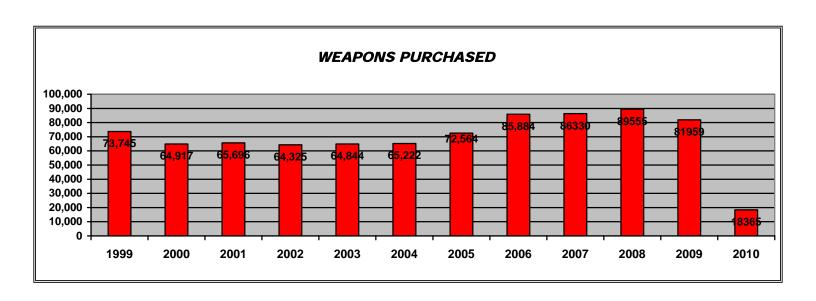
BUREAU OF CRIMINAL IDENTIFICATION

FIREARM STATISTICAL REVIEW

FIRST QUARTER 2010

Brady Monthly Totals (12 Months)

Month	Total	Denials	Denial Reasons				Denial %	
			WARRANT	RECORD	*D V	*P O	*OTHER	
Mar '10	6390	164	43	29	34	20	38	2.6%
Feb '10	6672	196	61	29	51	13	42	2.9%
Jan '10	5303	168	50	34	26	18	40	3.2%
Dec '09	9776	245	76	47	56	31	35	2.5%
Nov '09	6911	196	45	38	37	31	45	2.8%
Oct '09	5796	193	54	40	42	19	38	3.3%
Sep '09	5592	183	53	38	36	23	33	3.3%
Aug '09	4897	159	46	39	33	16	25	3.2%
Jul '09	4108	127	34	34	25	8	26	3.1%
Jun '09	5186	178	47	40	45	27	19	3.4%
May '09	5618	145	34	29	46	12	24	2.6%
Apr '09	7370	188	59	40	44	20	25	2.6%
TOTALS	81,959	2395	651	526	582	255	381	2.92%



^{*} Note D V = Domestic Violence P O = Protective Order * OTHER = Drug addiction, Mental Incompetent, Illegal Alien, Renounced Citizenship, Dishonorable Discharge, National Instant Check Denial (NICS)

FIREARM TRANSFERS BY COUNTY

FIRST QUARTER 2010

There were 18,365 regular firearm requests to purchase weapons during the 1st quarter of 2010. 528 requests were denied. The following tables reflect transfer requests by county, and the % of purchases.

COUNTY	REQUESTS	PERCENT	COUNTY	REQUESTS	PERCENT
BEAVER	162	.88%	PIUTE	0	0%
BOX ELDER	114	.62%	RICH	3	.02%
CACHE	498	2.7%	SALT LAKE	4346	23.7%
CARBON	248	1.4%	SAN JUAN	49	.27%
DAGGETT	0	0%	SANPETE	131	.71%
DAVIS	762	4.15%	SEVIER	226	1.2%
DUCHESNE	115	.63%	SUMMIT	14	.08%
EMERY	49	.27%	TOOELE	550	3.0%
GARFIELD	8	.04%	UINTAH	1046	5.7%
GRAND	136	.74%	UTAH	4561	24.8%
IRON	530	2.9%	WASATCH	78	.42%
JUAB	53	.29%	WASHINGTON	976	5.3%
KANE	62	.34%	WAYNE	1	.005%
MILLARD	143	.79%	WEBER	2904	15.8%
MORGAN	26	.14%	TOTAL	18365	100%

^{*} All percentages rounded

DENIALS

Month	Total	Denials	Denial Reasons			Denial %		
			WARRANT	RECORD	*D V	*P O	*OTHER	
Mar '10	6390	164	43	29	34	20	38	2.6%
Feb '10	6672	196	61	29	51	13	42	2.9%
Jan '10	5303	168	50	34	26	18	40	3.2%

^{*}D.V.= Domestic Violence Conviction *P.O. = Protective Order

1,954 Regular Firearm Requests were pawn redemptions, of which 163 (8.3%) were denied. 16,411 Regular Firearm Requests were sales of new or used weapons, of which 365 (2.2%) were denied.

There were 14,855 requests for Concealed Firearm Permit Verifications for the 1st Qtr. of 2010 during the purchase of firearms.

^{*} OTHER = Drug addiction, Mental Incompetent, Illegal Alien, Renounce Citizenship, Dishonorable Discharge, National Instant Check Denial (NICS)

CONCEALED WEAPONS 1st QUARTER 2010

OVERVIEW

226,103 Total Valid Permits as of March 31, 2010
13,122 Permits Issued 1st Quarter
6,038 Permits Renewed 1st Quarter
96 Permits Revoked 1st Quarter
114 Permits Suspended 1st Quarter
145 Applications Denied 1st Quarter

145 new concealed carry applications were denied during the 1st quarter of 2010. The applicant has the right to appeal to the Concealed Permit Review Board, which will review the reason for denial. Approximately 10 revocation, denial, and suspension appeals are reviewed by the Concealed Permit Board each quarter; the Board overturns approximately 1% after review.

A permit application may be denied for any of the following reasons:

- 1. Felony conviction
- 2. Convicted of an offense involving the use of alcohol
- 3. Convicted of a crime of violence
- 4. Convicted of any offenses involving controlled substance
- 5. Convicted of an offense of moral turpitude (fraud, theft, tax evasion, issuing bad checks, robbery, bribery, perjury, extortion, arson, criminal mischief, falsifying government records, forgery, receiving stolen property, burglary, vandalism, kidnapping)
- 6. Convicted of an offense involving domestic violence
- 7. Has been adjudicated as mentally incompetent
- 8. Is not qualified to purchase and possess a dangerous weapon or handgun pursuant to federal law
- 9. Cause to believe applicant may be a danger to self or others by evidence including but not restricted to:
 - A. Past pattern of behavior involving unlawful violence or threats of unlawful violence
 - B. Past participation in incidents involving unlawful violence or threats of unlawful violence
 - C. Conviction of any offense in involving weapons violations

When assessing good character the bureau may consider mitigating circumstances. Mitigating circumstances may include length of time since an offense, number of offenses, and type of offenses.

DENIALS 1st QUARTER 2010

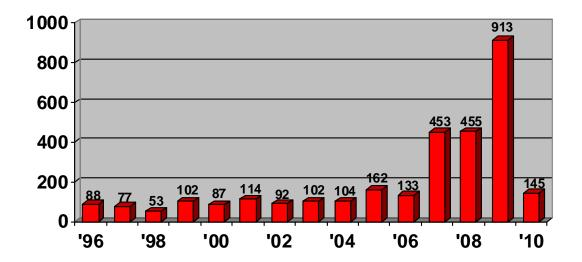
145 Concealed Carry Permit applications were denied during the 1st quarter of 2010. Listed below are the reasons for denial.

REASON	JAN '10	FEB '10	MAR '10
ALCOHOL VIOLATION	9	22	30
PROTECTIVE ORDER	0	1	5
WANTED PERSON	1	1	5
FIREARM OFFENSE	0	0	2
THREAT TO SELF/OTHERS	0	1	3
DOMESTIC VIOLENCE	1	3	4
MORAL TURPITUDE	0	10	7
CONTROLLED SUBSTANCE	1	0	4
FELONY	1	15	13
OTHER	0	1	5
TOTAL	13	54	78

Felonies included:

Rape Receive Stolen Property DUI Hit and Run Grand Larceny Burglary Fraud Unlawful Possession of a Firearm Possession of Marijuana Unlawful Use of a Weapon Possession of Stolen Vehicle Theft with Credit Card Aggravated Assault Robbery

DENIALS



^{*}Some permit holders had multiple charges, however only the most serious charge is represented.

REVOCATIONS 1st QUARTER 2010

96 Concealed Carry Permits were revoked during the 1st quarter of 2010. Listed below are the reasons for revocation.

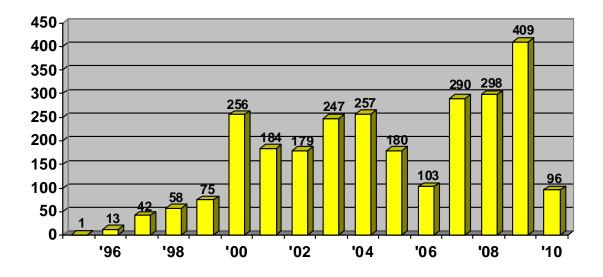
REASON	JAN '10	FEB '10	MAR '10
ALCOHOL VIOLATION	1	3	23
PROTECTIVE ORDER	2	0	22
WANTED PERSON	0	0	0
FIREARM OFFENSE	1	0	1
THREAT TO SELF/OTHERS	0	4	2
DOMESTIC VIOLENCE	0	5	8
MORAL TURPITUDE	0	1	5
CONTROLLED SUBSTANCE	0	3	3
FELONY	1	3	5
OTHER	0	0	3
TOTAL	5	19	72

Felonies included:

CCW in a Vehicle
Aggravated Assault
Child Molestation
Discharge Loaded Firearm

Possession of Drugs Fraud Theft Robbery

REVOCATIONS



^{*}In February of 2000, BCI implemented a new program to ensure the integrity of the Utah Concealed Carry Permit by checking arrest records on a daily basis, this accounts for the dramatic 241.3% increase seen in 2000.

^{*}Some permit holders had multiple charges, however only the most serious charge is represented.

SUSPENSIONS 1st QUARTER 2010

114 Concealed Carry Permits were suspended during the 1st quarter of 2010. Listed below are the reasons for suspension.

REASON	JAN '10	FEB '10	MAR '10
ALCOHOL VIOLATION	0	0	0
PROTECTIVE ORDER	0	0	0
WANTED PERSON	2	1	31
FIREARM OFFENSE	0	0	1
THREAT TO SELF/OTHERS	0	0	9
DOMESTIC VIOLENCE	1	0	26
MORAL TURPITUDE	0	1	3
CONTROLLED SUBSTANCE	0	0	0
FELONY	3	3	32
OTHER	0	1	0
TOTAL	6	6	102

Felonies included:

Sex Assault
Distribute a Controlled Substance

Murder Theft Robbery

Possession of Protected Wildlife

Forcible Sex Abuse

Burglary

Fraud

Aggravated Assault

Possession of Prohibited Weapons

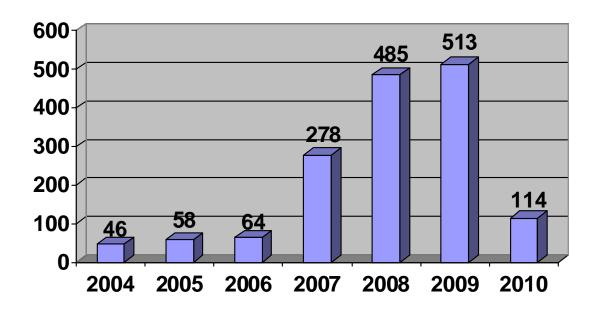
Criminal Mischief

Possession of Amphetamines Aggravated Sex Abuse of a Child

Aggravated Burglary

Unlawful Sexual Conduct with a Minor

SUSPENSIONS



 $^{{}^{\}star}$ Some permit holders had multiple charges, however only the most serious charge is represented.