UTAH DEPARTMENT OF PUBLIC SAFETY



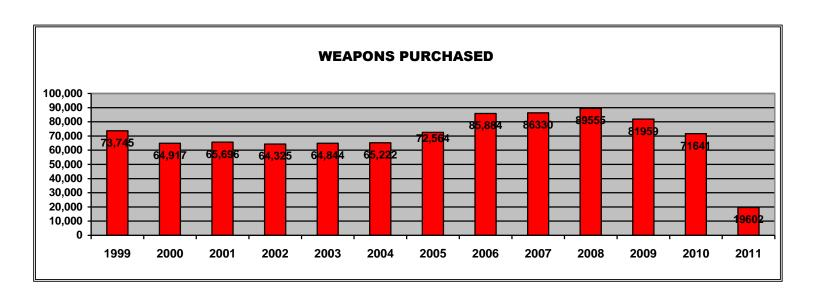
BUREAU OF CRIMINAL IDENTIFICATION

FIREARM STATISTICAL REVIEW

FIRST QUARTER 2011

Brady Monthly Totals (12 Months)

Month	Total	Denials	Denial Reasons			Denial %		
			WARRANT	RECORD	*D V	*P O	*OTHER	
Mar '11	7266	223	82	40	33	27	41	3.1%
Feb '11	6566	189	87	27	17	19	39	2.9%
Jan '11	5770	169	65	26	23	19	36	2.9%
Dec '10	10,805	223	81	43	30	29	40	2.1%
Nov '10	6942	176	49	46	28	14	39	2.5%
Oct '10	5712	186	61	46	19	23	37	3.3%
Sep '10	5592	151	49	33	16	10	43	2.7%
Aug '10	4788	142	42	33	15	24	28	3.0%
Jul '10	4315	136	47	39	17	7	26	3.2%
Jun '10	4587	142	41	38	24	15	24	3.1%
May '10	4990	137	41	34	23	12	27	2.7%
Apr '10	5545	198	58	52	36	15	37	3.6%
TOTALS	72,878	2072	703	457	281	214	417	2.8%



^{*} Note D V = Domestic Violence P O = Protective Order * OTHER = Drug addiction, Mental Incompetent, Illegal Alien, Renounced Citizenship, Dishonorable Discharge, National Instant Check Denial (NICS)

FIREARM TRANSFERS BY COUNTY

FIRST QUARTER 2011

There were 19,602 regular firearm requests to purchase or redeem weapons during the 1ST quarter of 2011. 581 requests were denied. The following tables reflect transfer requests by county, and the % of purchases.

COUNTY	REQUESTS	PERCENT	COUNTY	REQUESTS	PERCENT
BEAVER	137	.70%	PIUTE	0	0%
BOX ELDER	77	.39%	RICH	3	.01%
CACHE	565	2.9%	SALT LAKE	4633	23.6%
CARBON	237	1.2%	SAN JUAN	47	.24%
DAGGETT	0	0%	SANPETE	157	.80%
DAVIS	697	3.6%	SEVIER	329	1.7%
DUCHESNE	115	.59%	SUMMIT	45	.23%
EMERY	61	.31%	TOOELE	498	2.5%
GARFIELD	12	.06%	UINTAH	1116	5.7%
GRAND	133	.68%	UTAH	4804	24.5%
IRON	554	2.8%	WASATCH	70	.36%
JUAB	57	.30%	WASHINGTON	1002	5.1%
KANE	54	.28%	WAYNE	5	.03%
MILLARD	165	.84%	WEBER	3327	17.0%
MORGAN	15	.08%	TOTAL		96.5%

- All percentages rounded
- 3.5% have no county information

DENIALS

Month	Total	Denials	Denial Reasons			Denial %		
			WARRANT	RECORD	*D V	*P O	*OTHER	
Mar '11	7266	223	82	40	33	27	41	3.1%
Feb '11	6566	189	87	27	17	19	39	2.9%
Jan '11	5770	169	65	26	23	19	36	2.9%

^{*}D.V.= Domestic Violence Conviction *P.O. = Protective Order

2,128 Regular Firearm Requests were pawn redemptions, of which 164 (7.7%) were denied. 17,474 Regular Firearm Requests were sales of new or used weapons, of which 417 (2.4%) were denied.

There were 15,276 requests for Concealed Firearm Permit Verifications for the 1st Qtr. of 2011 during the purchase of firearms.

^{*} OTHER = Drug addiction, Mental Incompetent, Illegal Alien, Renounce Citizenship, Dishonorable Discharge, National Instant Check Denial (NICS)

CONCEALED WEAPONS 1st QUARTER 2011

OVERVIEW

249,003 Total Valid Permits as of March 31, 2011 17,613 Permits Issued 1st Quarter 3,643Permits Renewed 1st Quarter 169 Permits Revoked 1st Quarter 133 Permits Suspended 1st Quarter 181 Applications Denied 1st Quarter

181 new concealed carry applications were denied during the 1st quarter of 2011. The applicant has the right to appeal to the Concealed Permit Review Board, which will review the reason for denial. Approximately 15 revocation, denial, and suspension appeals are reviewed by the Concealed Permit Board each quarter; the Board overturns approximately 1% after review.

A permit application may be denied for any of the following reasons:

- 1. Felony conviction
- 2. Convicted of an offense involving the use of alcohol
- 3. Convicted of a crime of violence
- 4. Convicted of any offenses involving controlled substance
- 5. Convicted of an offense of moral turpitude (fraud, theft, tax evasion, issuing bad checks, robbery, bribery, perjury, extortion, arson, criminal mischief, falsifying government records, forgery, receiving stolen property, burglary, vandalism, kidnapping)
- 6. Convicted of an offense involving domestic violence
- 7. Has been adjudicated as mentally incompetent
- 8. Is not qualified to purchase and possess a dangerous weapon or handgun pursuant to federal law
- 9. Cause to believe applicant may be a danger to self or others by evidence including but not restricted to:
 - A. Past pattern of behavior involving unlawful violence or threats of unlawful violence
 - B. Past participation in incidents involving unlawful violence or threats of unlawful violence
 - C. Conviction of any offense in involving weapons violations

When assessing good character the bureau may consider mitigating circumstances. Mitigating circumstances may include length of time since an offense, number of offenses, and type of offenses.

DENIALS 1st QUARTER 2011

181 Concealed Carry Permit applications were denied during the 1st quarter of 2011. Listed below are the reasons for denial.

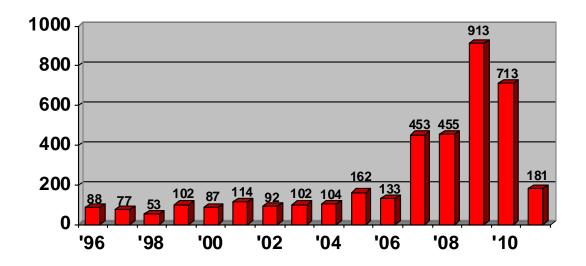
REASON	JAN '11	FEB '11	MAR '11
ALCOHOL VIOLATION	21	7	15
PROTECTIVE ORDER	0	4	6
WANTED PERSON	1	3	4
FIREARM OFFENSE	2	2	2
THREAT TO SELF/OTHERS	0	3	3
DOMESTIC VIOLENCE	7	9	10
MORAL TURPITUDE	2	12	8
CONTROLLED SUBSTANCE	2	4	3
FELONY	11	12	23
OTHER	3	1	1
TOTAL	49	57	75

Felonies included:

Unlawful Sex Intercourse Forgery Grand Theft Auto Embezzlement Burglary Child Sex Abuse Aggravated Assault Criminal Sex Conduct Criminal Recklessness Distribute Heroin Possession of Drugs Assault

Criminal Sale of Control Substance

DENIALS



^{*}Some permit holders had multiple charges, however only the most serious charge is represented.

REVOCATIONS 1st QUARTER 2011

169 Concealed Carry Permits were revoked during the 1st quarter of 2011. Listed below are the reasons for revocation.

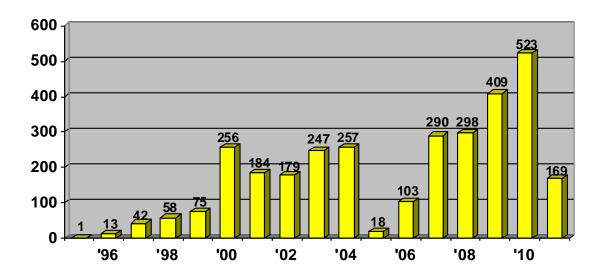
REASON	JAN '11	FEB '11	MAR '11
ALCOHOL VIOLATION	11	26	11
PROTECTIVE ORDER	10	34	8
WANTED PERSON	0	1	0
FIREARM OFFENSE	0	3	1
THREAT TO SELF/OTHERS	1	2	0
DOMESTIC VIOLENCE	4	2	1
MORAL TURPITUDE	3	4	4
CONTROLLED SUBSTANCE	4	5	2
FELONY	5	8	7
OTHER	5	4	3
TOTAL	43	89	37

Felonies included:

Theft
Possession of Drugs
Robbery
Possession of Heroin
Embezzlement

Rape of a Child Grand Larceny Possession of Marijuana with Intent to Sell Sex with Minor Manufacture Marijuana

REVOCATIONS



^{*}In February of 2000, BCI implemented a new program to ensure the integrity of the Utah Concealed Carry Permit by checking arrest records on a daily basis, this accounts for the dramatic 241.3% increase seen in 2000.

^{*}Some permit holders had multiple charges, however only the most serious charge is represented.

SUSPENSIONS 1st QUARTER 2011

133 Concealed Carry Permits were suspended during the 1st quarter of 2011. Listed below are the reasons for suspension.

REASON	JAN '11	FEB '11	MAR '11
ALCOHOL VIOLATION	1	1	2
PROTECTIVE ORDER	0	0	0
WANTED PERSON	8	11	5
FIREARM OFFENSE	2	1	0
THREAT TO SELF/OTHERS	8	3	5
DOMESTIC VIOLENCE	8	9	19
MORAL TURPITUDE	0	1	0
CONTROLLED SUBSTANCE	0	0	0
FELONY	13	15	21
OTHER	0	0	0
TOTAL	40	41	52

Felonies included:

Forgery
Extortion
Murder
Forcible Sex Abuse
Sex Exploitation of a Minor
Sodomy on a Child
Object Rape

Possession of Methamphetamine

Fraud

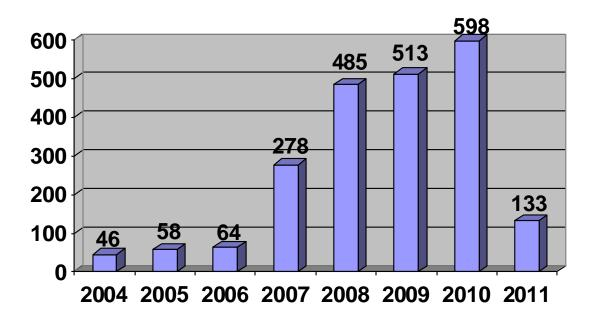
Driving While Intoxicated

Assault

Possession of Drugs Aggravated Assault Alter a Prescription Property Damage

Theft

SUSPENSIONS



 $^{{}^{\}star}$ Some permit holders had multiple charges, however only the most serious charge is represented.