UTAH DEPARTMENT OF PUBLIC SAFETY



BUREAU OF CRIMINAL IDENTIFICATION

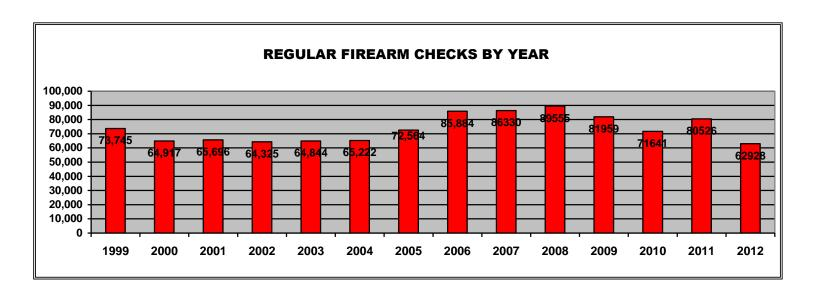
FIREARM STATISTICAL REVIEW

THIRD QUARTER 2012

Brady Monthly Totals (12 Months) REGULAR FIREARM CHECKS (Not Individual Sales)

Month	Total	Denials	Denial Reasons				Denial %	
			WARRANT	RECORD	*D V	*P 0	*OTHER	
Sep '12	7266	119	49	34	5	8	23	1.6%
Aug '12	6700	114	40	27	8	17	22	1.7%
Jul '12	5475	117	38	19	11	12	37	2.1%
Jun '12	6048	155	47	32	25	11	40	2.4%
May '12	6204	168	61	32	25	19	31	2.7%
Apr '12	6986	169	45	49	12	20	43	2.4%
Mar '12	9236	209	81	38	20	22	48	2.3%
Feb '12	8515	289	102	62	36	27	62	3.4%
Jan '12	6498	193	56	41	30	21	45	3.0%
Dec '11	12,932	174	77	30	14	19	34	1.3%
Nov '11	8304	147	45	36	14	18	34	1.8%
Oct '11	6150	151	52	29	28	12	30	2.5%
TOTALS	90,314	2005	693	429	228	206	449	2.2%

^{*} Note D V = Domestic Violence P O = Protective Order



^{*} OTHER = Drug addiction, Mental Incompetent, Illegal Alien, Renounced Citizenship, Dishonorable Discharge, National Instant Check Denial (NICS)

FIREARM CHECKS BY COUNTY

THIRD QUARTER 2012

There were 19,441 regular firearm requests to purchase or redeem weapons during the 3rd quarter of 2012. 350 requests were denied. The following tables reflect transfer requests by county, and the % of checks.

COUNTY	REQUESTS	PERCENT	COUNTY	REQUESTS	PERCENT
BEAVER	166	.85%	PIUTE	0	0%
BOX ELDER	70	.36%	RICH	6	.03%
CACHE	576	3.0%	SALT LAKE	4333	22.3%
CARBON	158	.81%	SAN JUAN	22	.11%
DAGGETT	0	0%	SANPETE	149	.77%
DAVIS	792	4.1%	SEVIER	287	1.5%
DUCHESNE	153	.79%	SUMMIT	100	.51%
EMERY	46	.24%	TOOELE	550	2.8%
GARFIELD	7	.04%	UINTAH	1267	6.5%
GRAND	117	.60%	UTAH	4721	24.3%
IRON	568	2.9%	WASATCH	56	.29%
JUAB	31	.16%	WASHINGTON	993	5.1%
KANE	47	.24%	WAYNE	91	.47%
MILLARD	153	.79%	WEBER	3167	16.3%
MORGAN	90	.46%	TOTAL		96.3%

- All percentages rounded
- 3.7% have no county information

DENIALS

Month	Total	Denials	Denial Reasons			Denial %		
			WARRANT	RECORD	*D V	*P O	*OTHER	
Sep '12	7266	119	49	34	5	8	23	1.6%
Aug '12	6700	114	40	27	8	17	22	1.7%
Jul '12	5475	117	38	19	11	12	37	2.1%

^{*}D.V.= Domestic Violence Conviction *P.O. = Protective Order

2,050 Regular Firearm Requests were pawn redemptions, of which 104 (5.1%) were denied. 17,391 Regular Firearm Requests were sales of new or used weapons, of which 246 (1.4%) were denied.

There were 15,291 requests for Concealed Firearm Permit Verifications for the 2nd Qtr. of 2012 for the purchase of firearms.

^{*} OTHER = Drug addiction, Mental Incompetent, Illegal Alien, Renounce Citizenship, Dishonorable Discharge, National Instant Check Denial (NICS)

CONCEALED FIREARMS 3rd QUARTER 2012

OVERVIEW

395,651 Total Valid Permits as of September 30, 2012
18,734 Permits Issued 3rd Quarter
7,520 Permits Renewed 3rd Quarter
13 Permits Revoked 3rd Quarter
229 Permits Suspended 3rd Quarter
160 Applications Denied 3rd Quarter

402 new concealed carry applications or concealed firearm permits were denied, revoked or suspended during the 3rd quarter of 2012. The applicant has the right to appeal to the Concealed Firearm Review Board, which will review the reason for denial. Approximately 15 revocation, denial, and suspension appeals are reviewed by the Concealed Firearm Review Board each quarter; the Board overturns approximately 1% after review.

A permit application may be denied for any of the following reasons:

- 1. Felony conviction
- 2. Convicted of an offense involving the use of alcohol
- 3. Convicted of a crime of violence
- 4. Convicted of any offenses involving controlled substance
- 5. Convicted of an offense of moral turpitude (fraud, theft, tax evasion, issuing bad checks, robbery, bribery, perjury, extortion, arson, criminal mischief, falsifying government records, forgery, receiving stolen property, burglary, vandalism, kidnapping)
- 6. Convicted of an offense involving domestic violence
- 7. Has been adjudicated as mentally incompetent
- 8. Is not qualified to purchase and possess a dangerous weapon or handgun pursuant to federal or Utah state law
- 9. Cause to believe applicant may be a danger to self or others by evidence including but not restricted to:
 - A. Past pattern of behavior involving unlawful violence or threats of unlawful violence
 - B. Past participation in incidents involving unlawful violence or threats of unlawful violence
 - C. Conviction of any offense in involving weapons violations

When assessing good character the bureau may consider mitigating circumstances. Mitigating circumstances may include length of time since an offense, number of offenses, and type of offenses.

DENIALS 3rd QUARTER 2012

160 Concealed Carry Permit applications were denied during the 3rd quarter of 2012. Listed below are the reasons for denial.

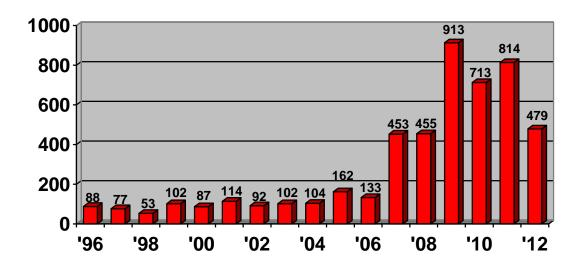
REASON	JUL '12	AUG '12	SEP '12
ALCOHOL VIOLATION	24	23	8
PROTECTIVE ORDER	2	3	3
WANTED PERSON	3	7	2
FIREARM OFFENSE	2	0	0
THREAT TO SELF/OTHERS	1	1	1
DOMESTIC VIOLENCE	2	10	2
MORAL TURPITUDE	7	13	7
CONTROLLED SUBSTANCE	1	4	3
FELONY	9	9	7
INSUFFICIENT FINGERPRINTS	0	0	0
OTHER	2	2	2
TOTAL	53	72	35

Felonies included:

Recklessly Endangering Safety
Taking Vehicle without Owner's Consent
Reckless Homicide
Possession of Forged Instrument
Sexual Abuse of a Child
Importing Narcotics
Possession of Stolen Property

Unlawful Sex with a Minor Hit and Run DUI Burglary Armed Robbery Destruction of Property

DENIALS



^{*}Some permit holders had multiple charges, however only the most serious charge is represented.

REVOCATIONS 3rd QUARTER 2012

13 Concealed Carry Permits were revoked during the 3rd quarter of 2012. Listed below are the reasons for revocation.

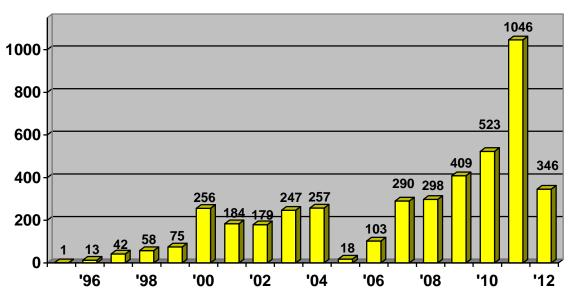
REASON	JUL '12	AUG '12	SEP '12
ALCOHOL VIOLATION	0	0	0
PROTECTIVE ORDER	0	0	0
WANTED PERSON	0	0	0
FIREARM OFFENSE	0	0	0
THREAT TO SELF/OTHERS	1	1	2
DOMESTIC VIOLENCE	0	0	0
MORAL TURPITUDE	0	0	0
CONTROLLED SUBSTANCE	0	0	0
FELONY	5	3	0
INSUFFICIENT FINGERPRINTS	0	0	0
OTHER	1	0	0
TOTAL	7	4	2

Felonies included:

Eluding
Unlawful Use of a Weapon
Possession of THC with Intent to Distribute
Illegal Importation of Anabolic Steroids

Possession of Hash Aggravated Sexual Abuse of a Child Drug Possession Grand Theft

REVOCATIONS



^{*}In February of 2000, BCI implemented a new program to ensure the integrity of the Utah Concealed Carry Permit by checking arrest records on a daily basis, this accounts for the dramatic 241.3% increase seen in 2000.

^{*}Some permit holders had multiple charges, however only the most serious charge is represented.

SUSPENSIONS 3rd QUARTER 2012

229 Concealed Carry Permits were suspended during the 3rd quarter of 2012. Listed below are the reasons for suspension.

REASON	JUL '12	AUG '12	SEP '12
ALCOHOL VIOLATION	18	35	11
PROTECTIVE ORDER	0	4	1
WANTED PERSON	5	7	12
FIREARM OFFENSE	0	2	0
THREAT TO SELF/OTHERS	2	2	1
DOMESTIC VIOLENCE	0	1	0
MORAL TURPITUDE	4	6	9
CONTROLLED SUBSTANCE	5	9	2
FELONY	18	9	16
INSUFFICIENT FINGERPRINTS	10	11	18
OTHER	6	4	1
TOTAL	68	90	71

Felonies included:

Witness Tampering Cruelty toward Child Automobile Homicide Theft Forgery

Possession of a Firearm

Burglary

Murder

Unlawful Sexual Activity Criminal Mischief

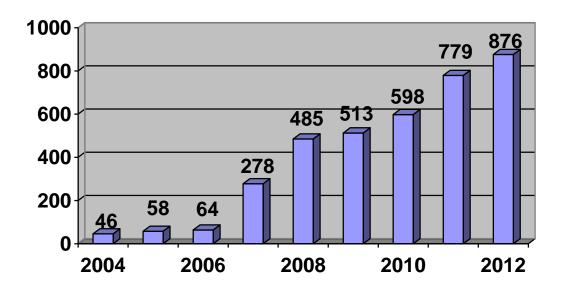
Wanton Destruction of Protected Wildlife

Fraud

Aggravated Assault
Unlawful Use of a Weapon
Forcible Sexual Sodomy

Rape

SUSPENSIONS



^{*}Some permit holders had multiple charges, however only the most serious charge is represented.