#### UTAH DEPARTMENT OF PUBLIC SAFETY



### BUREAU OF CRIMINAL IDENTIFICATION

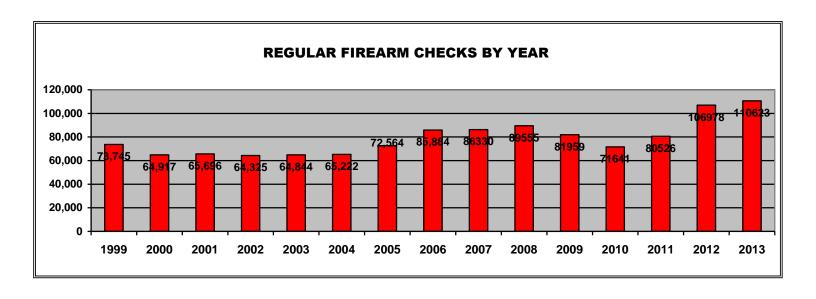
# FIREARM STATISTICAL REVIEW

**FOURTH QUARTER 2013** 

## Brady Monthly Totals (12 Months) REGULAR FIREARM CHECKS (Not Individual Sales)

Month	Total	Denials	Denial Reasons				Denial %	
			WARRANT	RECORD	*D V	*P O	*OTHER	
Dec '13	13265	197	68	48	13	24	44	1.5%
Nov '13	9982	134	61	26	1	11	35	1.3%
Oct '13	7162	139	64	25	15	13	22	1.9%
Sep '13	6890	152	55	29	15	23	30	2.2%
Aug '13	6506	120	43	32	4	10	31	1.8%
Jul '13	5495	74	35	11	1	6	21	1.3%
Jun '13	5865	88	42	14	0	6	26	1.5%
May '13	6754	109	42	28	4	10	25	1.6%
Apr '13	8631	124	54	24	7	11	28	1.4%
Mar '13	11,732	140	61	22	2	10	45	1.2%
Feb '13	13,197	182	77	47	4	16	38	1.4%
Jan '13	15,144	128	56	33	3	8	28	0.85%
TOTALS	110,623	1587	658	339	69	148	373	1.4%

<sup>\*</sup> Note D V = Domestic Violence P O = Protective Order



<sup>\*</sup> OTHER = Drug addiction, Mental Incompetent, Illegal Alien, Renounced Citizenship, Dishonorable Discharge, National Instant Check Denial (NICS)

#### FIREARM CHECKS BY COUNTY

#### **FOURTH QUARTER 2013**

There were 30,409 regular firearm requests to purchase or redeem weapons during the 4th quarter of 2013. 470 requests were denied. The following tables reflect transfer requests by county, and the % of checks.

COUNTY	REQUESTS	PERCENT	COUNTY	REQUESTS	PERCENT
BEAVER	254	.84%	PIUTE	0	0%
BOX ELDER	90	.30%	RICH	0	0%
CACHE	965	3.2%	SALT LAKE	7955	26.2%
CARBON	220	.72%	SAN JUAN	64	.21%
DAGGETT	0	0%	SANPETE	260	.86%
DAVIS	790	2.6%	SEVIER	547	1.8%
DUCHESNE	207	.68%	SUMMIT	218	.72%
EMERY	77	.25%	TOOELE	795	2.6%
GARFIELD	12	.04%	UINTAH	2011	6.6%
GRAND	131	.43%	UTAH	7020	23.1%
IRON	856	2.8%	WASATCH	68	.22%
JUAB	49	.16%	WASHINGTON	1934	6.4%
KANE	83	.27%	WAYNE	115	.38%
MILLARD	151	.50%	WEBER	4215	13.9%
MORGAN	58	.19%	TOTAL		95.97%

- All percentages rounded
- 4.1% have no county information

#### **DENIALS**

Month	Total	Denials	Denial Reasons			Denial %		
			WARRANT	RECORD	*D V	*P O	*OTHER	
Dec '13	13265	197	68	48	13	24	44	1.5%
Nov '13	9982	134	61	26	1	11	35	1.3%
Oct '13	7162	139	64	25	15	13	22	1.9%

<sup>\*</sup>D.V.= Domestic Violence Conviction \*P.O. = Protective Order

2,016 Regular Firearm Requests were pawn redemptions, of which 93 (4.6%) were denied. 28,393 Regular Firearm Requests were sales of new or used weapons, of which 377 (1.3%) were denied.

There were 24,843 requests for Concealed Firearm Permit Verifications for the 4th Qtr. of 2013 for the purchase or redemption of firearms.

<sup>\*</sup> OTHER = Drug addiction, Mental Incompetent, Illegal Alien, Renounce Citizenship, Dishonorable Discharge, National Instant Check Denial (NICS)

#### **CONCEALED FIREARMS 4th QUARTER 2013**

#### **OVERVIEW**

535,857 Total Valid Permits as of December 31, 2013 342,245 Permit Holders are non-residents 193,612 Permit Holders are Utah residents

17,831 Permits Issued 4th Quarter 8,871 Permits Renewed 4th Quarter 51 Permits Revoked 4th Quarter 485 Permits Suspended 4th Quarter 148 Applications Denied 4th Quarter

684 new concealed carry applications or concealed firearm permits were denied, revoked or suspended during the 4th quarter of 2013. The applicant has the right to appeal to the Concealed Firearm Review Board, which will review the reason for denial. Approximately 15 revocation, denial, and suspension appeals are reviewed by the Concealed Firearm Review Board each quarter; the Board overturns approximately 1% after review.

A permit application may be denied for any of the following reasons:

- 1. Felony conviction
- 2. Convicted of an offense involving the use of alcohol
- 3. Convicted of a crime of violence
- 4. Convicted of any offenses involving controlled substance
- 5. Convicted of an offense of moral turpitude (fraud, theft, tax evasion, issuing bad checks, robbery, bribery, perjury, extortion, arson, criminal mischief, falsifying government records, forgery, receiving stolen property, burglary, vandalism, kidnapping)
- 6. Convicted of an offense involving domestic violence
- 7. Has been adjudicated as mentally incompetent
- 8. Is not qualified to purchase and possess a dangerous weapon or handgun pursuant to federal or Utah state law
- 9. Cause to believe applicant may be a danger to self or others by evidence including but not restricted to:
  - A. Past pattern of behavior involving unlawful violence or threats of unlawful violence
  - B. Past participation in incidents involving unlawful violence or threats of unlawful violence
  - C. Conviction of any offense in involving weapons violations

When assessing good character the bureau may consider mitigating circumstances. Mitigating circumstances may include length of time since an offense, number of offenses, and type of offenses.

#### **DENIALS 4th QUARTER 2013**

148 Concealed Carry Permit applications were denied during the 4th quarter of 2013. Listed below are the reasons for denial.

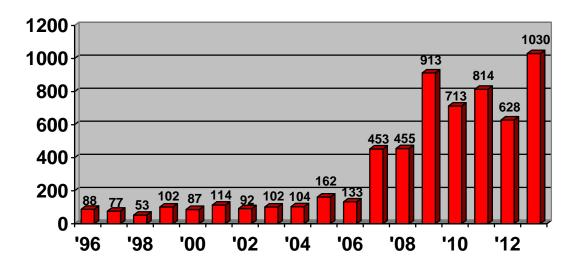
REASON	OCT '13	NOV '13	DEC '13
ALCOHOL VIOLATION	8	19	15
PROTECTIVE ORDER	1	4	2
WANTED PERSON	4	2	6
FIREARM OFFENSE	0	0	1
THREAT TO SELF/OTHERS	0	1	1
DOMESTIC VIOLENCE	4	7	7
MORAL TURPITUDE	9	6	11
CONTROLLED SUBSTANCE	3	6	2
FELONY	5	9	10
INSUFFICIENT FINGERPRINTS	0	0	0
OTHER	2	1	2
TOTAL	36	55	57

#### Felonies included:

Burglary
Theft
Assault with Weapon
DUI
Possession of Controlled Substance
Distribution of Marijuana
Take Vehicle With Out Owners Consent

Concealing Homicidal Death Possession of Loaded Firearm Assault Conspiracy to Smuggle Marijuana Offering False Instrument to File Vehicular Assault

#### **DENIALS**



<sup>\*</sup>Some permit holders had multiple charges, however only the most serious charge is represented.

#### **REVOCATIONS 4th QUARTER 2013**

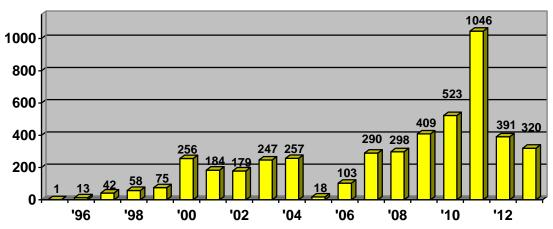
51 Concealed Carry Permits were revoked during the 4th quarter of 2013. Listed below are the reasons for revocation.

REASON	OCT '13	NOV '13	DEC '13
ALCOHOL VIOLATION	9	3	9
PROTECTIVE ORDER	6	1	0
WANTED PERSON	0	0	0
FIREARM OFFENSE	0	1	0
THREAT TO SELF/OTHERS	1	1	0
DOMESTIC VIOLENCE	1	3	0
MORAL TURPITUDE	1	6	0
CONTROLLED SUBSTANCE	1	2	0
FELONY	1	4	1
INSUFFICIENT FINGERPRINTS	0	0	0
OTHER	0	0	0
TOTAL	20	21	10

#### Felonies included:

Credit Card Fraud Possession of LSD Possession of Marijuana Possession of Amphetamine Illegal Use of Marijuana Deliver Controlled Substance

#### **REVOCATIONS**



<sup>\*</sup>Some permit holders had multiple charges, however only the most serious charge is represented.

#### **SUSPENSIONS 4th QUARTER 2013**

485 Concealed Carry Permits were suspended during the 4th quarter of 2013. Listed below are the reasons for suspension.

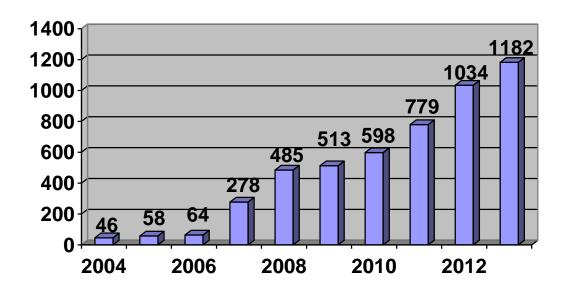
REASON	OCT '13	NOV '13	DEC '13
ALCOHOL VIOLATION	9	12	9
PROTECTIVE ORDER	0	3	5
WANTED PERSON	6	3	7
FIREARM OFFENSE	0	3	1
THREAT TO SELF/OTHERS	5	0	5
DOMESTIC VIOLENCE	0	0	0
MORAL TURPITUDE	8	6	7
CONTROLLED SUBSTANCE	5	1	8
FELONY	22	13	12
INSUFFICIENT FINGERPRINTS	84	157	84
OTHER	7	1	2
TOTAL	146	199	140

#### Felonies included:

Enticement of a Minor
Distribution of a Controlled Substance
Possession of Synthetic Narcotics
Aggravated Assault
Child Abuse
Fraud
Rape of a Child
Counterfeiting

Wanton Destruction of Protected Wildlife Sex Exploitation of a Minor Forgery Distribute Obscene Material Possession of Forged Documents Burglary Alter or Forge Prescription Sexual Abuse of a Child

#### **SUSPENSIONS**



 $<sup>{}^{\</sup>star}$ Some permit holders had multiple charges, however only the most serious charge is represented.