

BUREAU OF CRIMINAL IDENTIFICATION

FIREARM STATISTICAL REVIEW

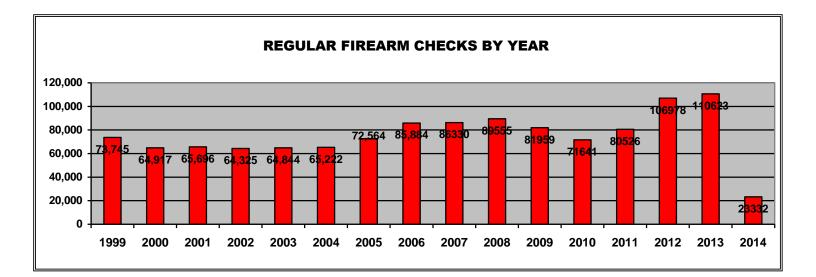
FIRST QUARTER 2014

Brady Monthly Totals (12 Months) REGULAR FIREARM CHECKS (Not Individual Sales)

Month	Total	Denials	Denial Reasons				Denial %	
			WARRANT	RECORD	*D V	*P O	*OTHER	
Mar '14	8085	161	46	53	4	19	39	2.0%
Feb '14	8748	212	70	55	18	20	49	2.4%
Jan '14	6499	155	43	29	21	20	42	2.4%
Dec '13	13265	197	68	48	13	24	44	1.5%
Nov '13	9982	134	61	26	1	11	35	1.3%
Oct '13	7162	139	64	25	15	13	22	1.9%
Sep '13	6890	152	55	29	15	23	30	2.2%
Aug '13	6506	120	43	32	4	10	31	1.8%
Jul '13	5495	74	35	11	1	6	21	1.3%
Jun '13	5865	88	42	14	0	6	26	1.5%
May '13	6754	109	42	28	4	10	25	1.6%
Apr '13	8631	124	54	24	7	11	28	1.4%
TOTALS	93,882	1665	623	374	103	173	392	1.8%

* Note D V = Domestic Violence P O = Protective Order

* OTHER = Drug addiction, Mental Incompetent, Illegal Alien, Renounced Citizenship, Dishonorable Discharge, National Instant Check Denial (NICS)



FIREARM CHECKS BY COUNTY

FIRST QUARTER 2014

There were 23,332 regular firearm requests to purchase or redeem weapons during the 1st quarter of 2014. 528 requests were denied. The following tables reflect transfer requests by county, and the % of checks.

COUNTY	REQUESTS	PERCENT	COUNTY	REQUESTS	PERCENT
BEAVER	237	1.0%	PIUTE	0	0%
BOX ELDER	90	.39%	RICH	2	.01%
CACHE	607	2.6%	SALT LAKE	6269	26.9%
CARBON	166	.71%	SAN JUAN	74	.32%
DAGGETT	0	0%	SANPETE	336	1.4%
DAVIS	720	3.1%	SEVIER	384	1.6%
DUCHESNE	143	.61%	SUMMIT	166	.71%
EMERY	71	.30%	TOOELE	636	2.7%
GARFIELD	4	.02%	UINTAH	1324	5.7%
GRAND	138	.59%	UTAH	4916	21.1%
IRON	651	2.8%	WASATCH	46	.20%
JUAB	76	.33%	WASHINGTON	1730	7.4%
KANE	64	.27%	WAYNE	136	.58%
MILLARD	205	.88%	WEBER	3040	13.0%
MORGAN	36	.15%	TOTAL		95.37%

All percentages rounded

• 4.6% have no county information

DENIALS

Month	Total	Denials	Denial Reasons			Denial %		
			WARRANT	RECORD	*D V	*P O	*OTHER	
Mar '14	8085	161	46	53	4	19	39	2.0%
Feb '14	8748	212	70	55	18	20	49	2.4%
Jan '14	6499	155	43	29	21	20	42	2.4%

*D.V.= Domestic Violence Conviction *P.O. = Protective Order

* OTHER = Drug addiction, Mental Incompetent, Illegal Alien, Renounce Citizenship, Dishonorable Discharge, National Instant Check Denial (NICS)

2,298 Regular Firearm Requests were pawn redemptions, of which 142 (6.2%) were denied. 21,034 Regular Firearm Requests were sales of new or used weapons, of which 386 (1.8%) were denied.

There were 21,361 requests for Concealed Firearm Permit Verifications for the 1st Qtr. of 2014 for the purchase or redemption of firearms.

CONCEALED FIREARMS 1st QUARTER 2014

OVERVIEW

550,663 Total Valid Permits as of March 31, 2014 355,280 Permit Holders are non-residents 195,383 Permit Holders are Utah residents

> 21,017 Permits Issued 1st Quarter 14,367 Permits Renewed 1st Quarter 66 Permits Revoked 1st Quarter 800 Permits Suspended 1st Quarter 166 Applications Denied 1st Quarter

1,032 new concealed carry applications or concealed firearm permits were denied, revoked or suspended during the 1st quarter of 2014. The applicant has the right to appeal to the Concealed Firearm Review Board, which will review the reason for denial. Approximately 15 revocation, denial, and suspension appeals are reviewed by the Concealed Firearm Review Board each quarter; the Board overturns approximately 1% after review.

A permit application may be denied for any of the following reasons:

- 1. Felony conviction
- 2. Convicted of an offense involving the use of alcohol
- 3. Convicted of a crime of violence
- 4. Convicted of any offenses involving controlled substance

5. Convicted of an offense of moral turpitude (fraud, theft, tax evasion, issuing bad checks, robbery, bribery, perjury, extortion, arson, criminal mischief, falsifying

government records, forgery, receiving stolen property, burglary, vandalism, kidnapping) 6. Convicted of an offense involving domestic violence

7. Has been adjudicated as mentally incompetent

8. Is not qualified to purchase and possess a dangerous weapon or handgun pursuant to federal or Utah state law

9. Cause to believe applicant may be a danger to self or others by evidence including but not restricted to:

A. Past pattern of behavior involving unlawful violence or threats of unlawful violence

B. Past participation in incidents involving unlawful violence or threats of unlawful violence

C. Conviction of any offense in involving weapons violations

When assessing good character the bureau may consider mitigating circumstances. Mitigating circumstances may include length of time since an offense, number of offenses, and type of offenses.

DENIALS 1st QUARTER 2014

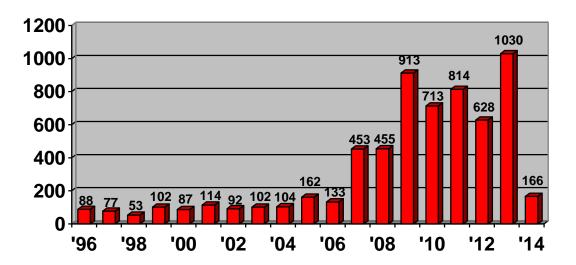
166 Concealed Carry Permit applications were denied during the 1st quarter of 2014. Listed below are the reasons for denial.

REASON	JAN '14	FEB '14	MAR '14
ALCOHOL VIOLATION	12	28	16
PROTECTIVE ORDER	1	2	2
WANTED PERSON	7	6	1
FIREARM OFFENSE	3	0	0
THREAT TO SELF/OTHERS	0	3	1
DOMESTIC VIOLENCE	7	1	4
MORAL TURPITUDE	8	8	12
CONTROLLED SUBSTANCE	3	5	1
FELONY	14	10	9
INSUFFICIENT FINGERPRINTS	0	0	0
OTHER	1	1	0
TOTAL	56	64	46

Felonies included:

Burglary of a Dwelling Criminal Sexual Conduct Substantial Battery DUI Possession of Marijuana Unlawful Possession of Weapon Reckless Handling of Firearm Delivery of Cocaine Receive Stolen Property Production of Cannabis Assault and Battery on Law Enforcement Malicious Mischief Burglary

*Some permit holders had multiple charges, however only the most serious charge is represented.



DENIALS

REVOCATIONS 1st QUARTER 2014

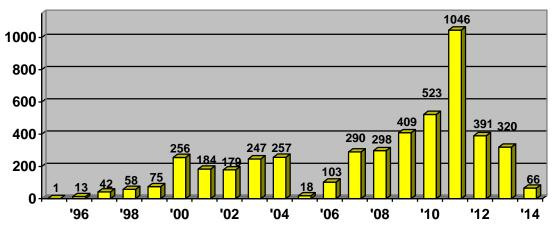
66 Concealed Carry Permits were revoked during the 1st quarter of 2014. Listed below are the reasons for revocation.

REASON	JAN '14	FEB '14	MAR '14
ALCOHOL VIOLATION	12	10	5
PROTECTIVE ORDER	3	3	7
WANTED PERSON	0	0	0
FIREARM OFFENSE	1	0	0
THREAT TO SELF/OTHERS	1	2	1
DOMESTIC VIOLENCE	0	1	0
MORAL TURPITUDE	5	1	2
CONTROLLED SUBSTANCE	0	0	0
FELONY	1	8	3
INSUFFICIENT FINGERPRINTS	0	0	0
OTHER	0	0	0
TOTAL	23	25	18

Felonies included:

Burglary Aggravated Kidnapping Unlawful Sexual Activity with a Minor Sex Exploitation of a Minor Communications Fraud Sex Abuse of a Child

*Some permit holders had multiple charges, however only the most serious charge is represented.



REVOCATIONS

SUSPENSIONS 1st QUARTER 2014

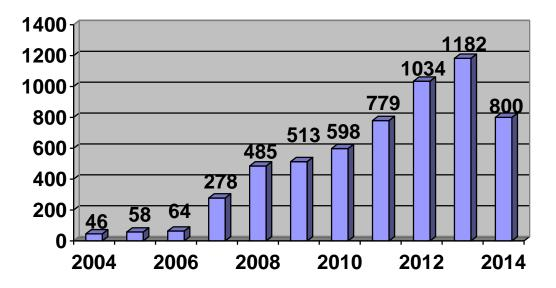
800 Concealed Carry Permits were suspended during the 1st quarter of 2014. Listed below are the reasons for suspension.

REASON	JAN '14	FEB '14	MAR '14
ALCOHOL VIOLATION	8	18	19
PROTECTIVE ORDER	3	0	2
WANTED PERSON	7	27	4
FIREARM OFFENSE	1	1	1
THREAT TO SELF/OTHERS	2	5	3
DOMESTIC VIOLENCE	0	4	1
MORAL TURPITUDE	6	8	9
CONTROLLED SUBSTANCE	1	1	5
FELONY	28	14	15
INSUFFICIENT FINGERPRINTS	137	134	332
OTHER	1	1	2
TOTAL	194	213	393

Felonies included:

Murder Distribution of a Controlled Substance Communications Fraud Aggravated Sexual Assault Stalking Fraud Rape Theft Possession of Controlled Substance Aggravated Kidnapping Forgery Carrying Weapon in Prohibited Place Domestic Violence Exploitation of Vulnerable Adult Attempted Murder

*Some permit holders had multiple charges, however only the most serious charge is represented.



SUSPENSIONS