

Utah Department of Public Safety Keith D. Squires, Commissioner

Utah Bureau of Criminal Identification Alice Moffat, Bureau Chief



Table of Contents

Contents

2014 CRIME IN UTAH REPORT INTRODUCTION	4
Acknowledgements	5
Non-Participating Agencies and County Coverage	7
Crime Factors	8
Index Crimes	9
Summary Based Reporting and Incident Based Reporting	10
Scoring of Offenses	11
2014 Summary Analysis	12
Crime Clock	13
Crime Cycle	14
SUMMARY BASED REPORTING	15
Index Crimes by Agency	16
Arrest Data by Agency	21
Arrest Data by Offense	26
Crime Trends	27
Homicide	27
Rape	32
Aggravated Assault	36
Burglary	38
Larceny / Theft	40
Motor Vehicle Theft	42
Property Stolen and Recovered	44
Ten Year Trends	46
Index Crimes	46
Homicides	47
Rapes	48
Robberies	49
Aggravated Assaults	50
Burglaries	51
Larcenies	52
Motor Vehicle Thefts	53

54
56
59
65
66
67
70
73
77
80
86

Pages in this report that were updated as of 10/31/2016 are as follows:

NIBRS Crimes Against Property – Headers were in the incorrect columns – pages 69, 70, 71, and 72.

Domestic Violence Analysis – Tables were calculated using a "canned report" that was reporting incorrect data – pages 77, 78 and 79.

2014 CRIME IN UTAH REPORT INTRODUCTION

This 2014 Crime in Utah report is published by the Utah Department of Public Safety's Bureau of Criminal Identification (BCI) to give governmental leaders and citizens a better understanding of criminal activity in the state. The report is a compilation of crime data reported by local law enforcement agencies throughout the state. The data is reported under the guidelines of the Uniform Crime Reporting (UCR) program, a national program which uses generic crime definitions to ensure that crime data is comparable across political boundaries. BCI forwards data collected from Utah law enforcement agencies to the FBI, who in turn combines it with data from other states to compile and publish an annual report called *Crime in the United States*.

UCR data is collected in two formats: "summary based reporting" which has undergone only minor changes since the 1930s and "incident based reporting" (IBR) which uses computer technology to collect more detailed information. 75 agencies in Utah submitted IBR data in 2014, accounting for 53.19% of the agencies and covering 78.77% of Utah's population. 66 agencies in Utah (or 46.81%) submitted summary based data, or did not submit any data.

In the summary based system, crimes are divided into two categories: *Part I Crimes*, which include criminal homicide (murder, non-negligent manslaughter, and manslaughter by negligence), forcible rape (which is defined by the UCR program as the carnal knowledge of a female forcibly and against her will), robbery, aggravated assault, burglary, larceny-theft, motor vehicle theft, and arson; and *Part II Crimes*, which include all other non-traffic crimes. The Part I crimes, except manslaughter by negligence, make up the *"crime index"* used by the FBI to track our nation's crime situation. Therefore, these crimes are often referred to as "index crimes." The number of known offenses and arrests are reported on Part I Crimes, while only arrests are reported on Part II Crimes. If multiple Part I offenses are committed in the same criminal episode, only the most serious offense is reported.

The Part I Crimes are also categorized as *violent crimes* (murder and non-negligent manslaughter, forcible rape, robbery, and aggravated assault) and *property crimes* (burglary, larceny-theft, motor vehicle theft, and arson) for analysis purposes.

The statistics presented in this report are only as accurate as the data provided by the local law enforcement agencies.

Several law enforcement agencies in Utah do not submit their crime statistics to BCI, but forward them directly to the FBI. Such entities include military installations, national parks, and tribal lands. To view the crime statistics for such agencies, please refer to the FBI's *Crime in the United States* publication.

Acknowledgements

The Department of Public Safety would like to acknowledge and recognize the following law enforcement agencies for their dedication to the UCR/IBR programs. Without their efforts to provide BCI with their crime data, this report would not be possible.

BEAVER COUNTY AGENCIES Beaver County Sheriff

BOX ELDER COUNTY AGENCIES Box Elder County Sheriff Brigham City PD Garland PD Perry PD Tremonton PD Willard PD

CACHE COUNTY AGENCIES Cache County Sheriff Cache-Rich Drug Task Force Logan PD North Park PD Smithfield PD Utah State University PD

CARBON COUNTY AGENCIES Carbon County Sheriff East Carbon PD Helper PD Price PD Utah State University – Eastern PD

DAGGETT COUNTY AGENCIES Daggett County Sheriff

DAVIS COUNTY AGENCIES Davis County Sheriff Bountiful PD Centerville PD Clearfield PD Clinton PD Davis Metro Narcotics Strike Force Farmington PD Kaysville PD Layton PD North Salt Lake PD Sunset PD Syracuse PD West Bountiful PD Woods Cross PD

DUCHESNE COUNTY AGENCIES Duchesne County Sheriff Roosevelt PD

EMERY COUNTY AGENCIES Emery County Sheriff

GARFIELD COUNTY AGENCIES Escalante PD GRAND COUNTY AGENCIES Grand County Sheriff Moab PD

IRON COUNTY AGENCIES

Iron County Sheriff Brian Head Marshal Cedar City PD Enoch PD Parowan PD Southern Utah University PD

JUAB COUNTY AGENCIES Juab County Sheriff Nephi PD

KANE COUNTY AGENCIES Kane County Sheriff Big Water Marshal Kanab PD

MILLARD COUNTY AGENCIES Millard County Sheriff

MORGAN COUNTY AGENCIES Morgan County Sheriff

PIUTE COUNTY AGENCIES Piute County Sheriff

RICH COUNTY AGENCIES Rich County Sheriff

SALT LAKE COUNTY AGENCIES Unified Police Dept Of Greater Salt Lake Bluffdale PD Cottonwood Heights PD Draper PD Granite School District PD Murray PD Salt Lake City PD Sandy PD South Jordan PD South Salt Lake PD University of Utah PD West Jordan PD West Valley City PD

SAN JUAN COUNTY AGENCIES San Juan County Sheriff Blanding PD Monticello PD

continued

SANPETE COUNTY AGENCIES Sanpete County Sheriff Centerfield PD Ephraim PD Fairview PD Fountain Green PD Moroni PD Mt. Pleasant PD Snow College Public Safety

SEVIER COUNTY AGENCIES Sevier County Sheriff Richfield PD Salina PD

SUMMIT COUNTY AGENCIES Summit County Sheriff Kamas PD Park City PD

TOOELE COUNTY AGENCIES Tooele County Sheriff Grantsville PD Stockton PD Tooele PD

UINTAH COUNTY AGENCIES Uintah County Sheriff Naples PD Vernal PD

UTAH COUNTY AGENCIES **Utah County Sheriff** American Fork/Cedar Hills PD Brigham Young University PD Lehi PD Lindon PD Lone Peak PD Mapleton PD Orem DPS Payson PD Pleasant Grove PD Provo PD Salem PD Santaquin/Genola PD Saratoga Springs PD Spanish Fork PD Springville PD Utah County Attorney - Investigations Utah County Major Crimes Task Force Utah Valley University PD

WASATCH COUNTY AGENCIES Wasatch County Sheriff Heber City PD

WASHINGTON COUNTY AGENCIES Washington County Sheriff Hurricane PD La Verkin PD Santa Clara – Ivins Public Safety Springdale PD St. George PD Washington City PD

WAYNE COUNTY AGENCIES Wayne County Sheriff

WEBER COUNTY AGENCIES Weber County Sheriff Harrisville PD North Ogden PD Ogden PD Pleasant View PD Riverdale PD Roy PD South Ogden PD Weber State University PD

STATE OR REGIONAL AGENCIES Utah Division of Wildlife Resources Utah Highway Patrol Utah Parks and Recreation Utah Transit Authority PD

Non-Participating Agencies and County Coverage

The population represented by the participating agencies listed on the previous pages constitutes 99.46% of the state. The population represented by non-participating agencies constitutes 0.54% of the state.

Non-Participating Agencies:

County	Agency
Beaver	Minersville Marshal
Box Elder	Mantua PD
Carbon	Wellington PD
Garfield	Garfield Co So
Salt Lake	Alta Marshal
Sanpete	Gunnison PD
Sanpete	Spring City PD
Washington	Hildale PD
Washington	Leeds PD
	Dixie State University
Washington	PD

County	Population	Population Covered by Submitting Agencies	Percent of Population Covered
BEAVER	6,461	5,579	86.35%
BOX ELDER	51,518	50,824	98.65%
Cache	118,343	118,343	100.00%
Carbon	20,660	19,019	92.06%
DAGGETT	1,117	1,117	100.00%
Davis	329,692	329,692	100.00%
Duchesne	20,380	20,380	100.00%
EMERY	10,631	10,631	100.00%
GARFIELD	5,024	793	15.78%
Grand	9,429	9,429	100.00%
Iron	47,269	47,269	100.00%
Juab	10,486	10,486	100.00%
Kane	7,254	7,254	100.00%
MILLARD	12,606	12,606	100.00%
MORGAN	10,608	10,608	100.00%
PIUTE	1,484	1,484	100.00%
RICH	2,293	2,293	100.00%
Salt Lake	1,091,742	1,091,352	99.96%
San Juan	15,251	15,251	100.00%
Sanpete	28,477	24,185	84.93%
Sevier	20,773	20,773	100.00%
Summit	39,105	39,105	100.00%
Tooele	61,598	61,598	100.00%
Uintah	36,867	36,867	100.00%
Utah	560,974	560,974	100.00%
Wasatch	27,714	27,714	100.00%
Washington	151,948	148,185	97.52%
WAYNE	2,723	2,723	100.00%
Weber	240,475	240,475	100.00%
STATE TOTAL	2,942,902	2,876,879	99.46%

County Population Coverage:

Crime Factors

In order to produce a meaningful statistical profile of crime within the State of Utah, each law enforcement agency is asked to participate in the Uniform Crime Reporting (UCR) program, reporting data on crimes that became known to law enforcement within their jurisdiction. Utah uses the same offense classifications used in the national UCR program so that the resulting crime statistics are comparable to those compiled across the nation.

In the UCR program, crimes are divided into two categories: Part I Crimes (or "Index Crimes"), which include homicide and non-negligent manslaughter, forcible rape, robbery, aggravated assault, burglary, larceny, motor vehicle theft, and arson; and Part II crimes, which include all other non-traffic offenses. If more than one Part I offense is committed in the same criminal episode, only the most serious offense is reported. Only arrest data is collected on the Part II crimes.

Crime rates in this publication are based on the stable population of the municipality. Although transient populations definitely impact the volume and nature of crime, it is impractical to base crime rate calculations on these fluctuating populations. Therefore, a municipality with high transient populations may have a higher crime rate than another municipality of similar size. *Characteristics of the community influence criminal activity and should be considered when attempting to interpret crime statistics presented herein.* Below are some factors which will affect the type and volume of crime that occurs and is subsequently reported in a given location.

- Density and size of the population of the community and of the surrounding area.
- Relative stability of the population, including seasonal, commuter, and other transient populations.
- Composition of the population, particularly with reference to age, sex, and socioeconomic status.
- Economic status, including job availability and mores of the population.
- Climate, including seasonal weather conditions.
- Cultural conditions such as educational levels, recreational opportunities, and religious characteristics.
- Effective strength of law enforcement, including cooperation of neighboring agencies, reservations and federal law enforcement agencies.
- Administrative and investigative emphasis and efficiency of the local law enforcement agency, including the degree of adherence to crime reporting standards.
- Policies of other components of the criminal justice system (i.e., prosecutorial, judicial, correctional, and probational).
- Attitudes of the public toward law enforcement and their crime reporting practices.

This report reflects crime in Utah as far as it is completely and accurately reported by local law enforcement agencies to the Utah Bureau of Criminal Identification.

Index Crimes

Data for "Index Crimes by Agency" (formerly the "Local Agency Overview") is compiled from information that local agencies submit to BCI. Refer to the Glossary section for definitions of the offenses listed below. Offenses are defined according to the FBI Uniform Crime Reporting definitions, which may vary from state or local crime statutes.

Law enforcement agencies (state, county and city) report the number of offenses that become known to them in the following crime categories:

- 1. Criminal Homicide
 - a. Murder and Non-Negligent Manslaughter
 - b. Manslaughter by Negligence (not an index crime)
- 2. Forcible Rape
 - a. Rape by Force
 - b. Attempts to Commit Forcible Rape
- 3. Robbery
 - a. Firearm
 - b. Knife or Cutting Instrument
 - c. Other Dangerous Weapon
 - d. Strong-Arm (Hands, Fists, Feet, etc.)
- 4. Assault
 - a. Firearm
 - b. Knife or Cutting Instrument
 - c. Other Dangerous Weapon
 - d. Hands, Fists, Feet, etc, Aggravated
 - e. Simple Assault (not an index crime)
- 5. Burglary
 - a. Forcible Entry
 - b. Unlawful Entry No Force
 - c. Attempted Forcible Entry
- 6. Larceny-Theft
- 7. Motor Vehicle Theft
 - a. Autos
 - b. Trucks and Buses
 - c. Other Vehicles
- 8. Arson

Summary Based Reporting and Incident Based Reporting

Law enforcement agencies submit their statistical information in one of two different formats: the older "summary based reporting" system and "incident based reporting" which is also referred to as "IBR" or "NIBRS."

Generally, offenses of law occur singly as opposed to many being committed simultaneously. In these singleoffense situations it must be decided whether the crime was one of the "Index Crimes", and if so, it is scored accordingly (homicide, rape, robbery, etc.). However, if several offenses are committed at the same time by a person or a group of persons, the crimes are reported using a hierarchy approach in classifying and scoring. (e.g., during a convenience store robbery the store clerk is killed, a customer assaulted, merchandise stolen, and a customer's car stolen.) Agencies that submit their data using the summary based method must report this crime under the guidelines of the FBI's Hierarchy rule, in which only the most serious offense is counted, and the others are ignored for statistical reporting purposes. In the example above, only the murder of the clerk would be counted in the agency's UCR statistics, and for statistical reporting purposes it would be as if the other crimes did not occur.

Agencies utilizing the incident based method of reporting do not use the Hierarchy Rule, so all criminal events in an incident are counted statistically. In the example above, the homicide, the assault, the theft, and the motor vehicle theft are all counted.

The data shown in the following "Index Crimes by Agency" (or "Local Agency Overview") reports the statistics for all agencies *as if they were all reporting using the summary based format*. The data from the incident based agencies is converted into summary based data that the agency would have reported, had it been a summary based agency. The uniformity in reporting allows for more direct comparisons between agencies.

When viewing the data for the incident based agencies, starting on page 65, keep in mind that direct comparisons between the "Crime by Agency" and the "Incident Based Data" cannot be made because of the different nature of their methodologies. *If an agency submits data using the incident based format, the data seen for that agency in the "incident based" section is more accurate than the data seen for that same agency in the "Crime by Agency."*

Scoring of Offenses

Using the summary based reporting format, only those offenses *that became known to law enforcement* for Part I crimes and simple assault are counted under the Uniform Crime Reporting program. The method of scoring offenses varies with the type of crime committed.

For murder and non-negligent manslaughter, negligent manslaughter, forcible rape, aggravated assault and simple assault, one offense is scored for each victim, regardless of the number of offenders involved. For example, two offenders could be involved in the murder of one victim and in this case only one murder would be scored. If one offender murdered two victims, two homicides would be scored.

For robbery and larceny, one offense is scored for each distinct operation which is separate in time and place. The number of victims in any one operation does not determine the number of offenses. For example, if seven patrons in a bar are robbed, only one robbery is scored.

For burglary, one offense is scored for each structure which is illegally entered.

For motor vehicle theft, one offense is scored for each vehicle stolen.

In the summary based reporting system, arrest data is counted for 29 "Part II" crimes; including, but not limited to drug offenses, DUI, forgery, counterfeiting, fraud, etc. The summary based system only counts the number of persons arrested. The Hierarchy Rule is also applied to scoring the arrests. If one person is arrested for homicide, rape, motor vehicle theft, possession of narcotics and weapon law violations, only the arrest for the homicide rule is counted, as that is the most serious crime.

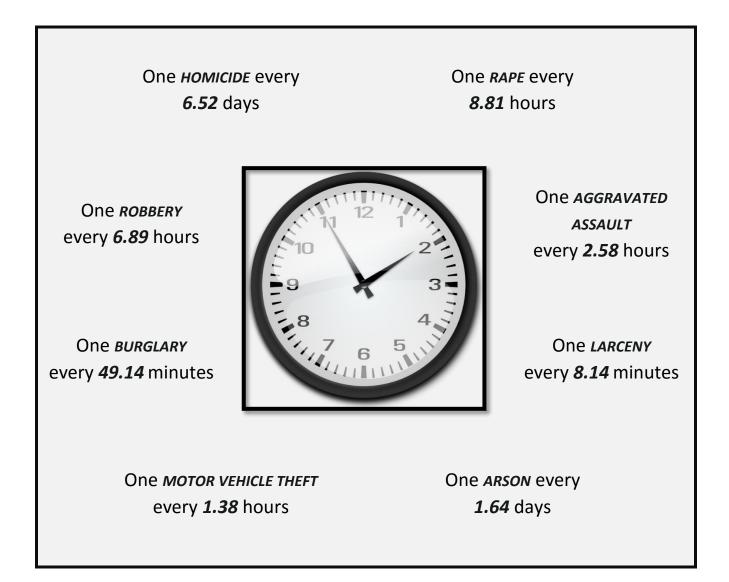
2014 Summary Analysis

The population figures used in this report are based on data received from the U.S. Census Bureau. The U.S. Census Bureau's web site for population totals and the methodology used is located here: http://www.census.gov/popest/data/index.html

- In 2014, a total of **87,615** index crimes were committed, which indicates a **5.24% decrease in the overall number of index crimes** from 2013.
- The number of **violent crimes decreased 3.95%** from the previous year; with an increase in the number of rapes (8.40%), homicides (9.80%), robberies (2.42%) and a decrease in aggravated assaults (9.26%).
- **Property crime decreased 5.33%.** All property crimes decreased this year, burglary (16.16%), larceny (3.31%), motor vehicle theft (4.88%), and arson (4.70%).
- Firearms were used in 56.90% of the homicides reported.
- 35.21% of the homicides reported involved family relationships, 63.38% did not, and in 1.41% of the homicides the victim/offender relationship was unknown.
- The value of reported property stolen in 2014 amounted to \$95,849,788. Of that amount, \$26,735,978 was recovered, indicating a 27.89% recovery rate.
- **Residential burglaries accounted for approximately 73.84% of all burglaries**. Of all residential burglaries, approximately 60.69% were known to be committed during daytime hours (6:00 am to 6:00 pm), 35.95% were known to be committed during nighttime hours (6:00 pm to 6:00 am), and the time of day could not be established for approximately 3.36% of reported residential burglaries.
- Reported hate crimes increased from 59 in 2013 to 62 in 2014, a 5.08% increase.
- There were 117,050 arrests reported in 2014. This is up 12.20% from 2013.

Crime Clock

On the average, one *INDEX CRIME* is reported every *6.00* minutes in the state of Utah.



The Crime Clock should be viewed with care. Being an aggregate representation of summary based UCR data, it is designed to convey the annual reported crime experience by showing the relative frequency in occurrence of the Index Offenses. This mode of display should not be taken to imply regularity in the commission of the Part I Offenses; rather, it represents the annual ratio of crime to fixed time intervals.

Crime Cycle

Average number of index crimes reported in a 24 hour period in Utah.

номісід <u>0.15</u>	DES	RAPES <u>2.72</u>	
ROBBERIES <u>3.48</u> BURGLARIES <u>29.30</u>	TOTAL INDEX CRIMES 240.04		AGGRAVATED ASSAULTS 9.31 LARCENIES 177.01
MOTOR VEHICL <u>17.45</u>		ARSONS <u>0.61</u>	

The Crime Cycle should be viewed with care. Being an aggregate representation of summary based UCR data, it is designed to convey the annual reported crime experience by showing the relative frequency in occurrence of the Index Offenses. This mode of display should not be taken to imply regularity in the commission of the Part I Offenses; rather, it represents the annual ratio of crime to fixed time intervals.

SUMMARY BASED REPORTING

The information in this section is presented in the summary based format. Information from incident based agencies is converted into what that agency would have submitted had it been a summary based agency. This allows for a more direct comparison between agencies.

Crime Rate per 1,000 shows how many crimes occurred per every 1,000 residents of the jurisdiction. However, this does not always reflect an accurate picture of crime in the jurisdiction; it also does not necessarily mean that the residents of that jurisdiction are more or less likely to commit crime than residents of other jurisdictions.

Colleges and universities with their own police departments submit information about crimes that occur on campus property. However, these agencies have a "zero" population, as the census bureau considers the students to be residents of the city or unincorporated area in which they live. Crimes reported by campus police departments are not always committed by students of the school. Many events that occur on a college campus can bring non-students onto the school's property. The makeup of the area immediately surrounding the college must also be taken into consideration.

Several agencies submitting data to Utah's UCR database include agencies that cover more than one city or county. Such agencies include Parks and Recreation, Utah Transit Authority, Wildlife Resources, drug task forces, and other such agencies.

Throughout the course of a calendar year existing law enforcement agencies could disband and new agencies could be formed. Agencies do not always submit a full 12 months of data, while some agencies submit a combination of both summary based data and incident based reporting.

The Arrest Data by Agency and the Adult and Juvenile Arrest totals are also presented in the summary based format so that more direct comparisons can be made between agencies.

Index Crimes by Agency

Data for the Index Crimes by Agency is compiled from information that local agencies submit to BCI. Refer to the Glossary section for definitions of the offenses listed below. Offenses are defined according to the FBI Uniform Crime Reporting definitions, which may vary from the state crime statutes. Data seen here is reported as if each agency reported data using the "summary based" format.

Agency	Population	Homicide		Rape	Robbery	Aggravated Assault	Burglary	Larceny	Motor Vehicle Theft	Arson	Total Crime Index	Crime Rate Per 1000
BEAVER COUNTY SHERIFF	5,579		1	0	0	1	18	78	7	0	105	18.82
MINERSVILLE	882	No Data Submitted									0	0.00
BEAVER COUNTY TOTALS	6,461		1	0	0	1	18	78	7	0	105	16.00
	-	r										
BOX ELDER COUNTY SHERIFF	15,309		0	1	0	5	54	144	17	0	221	14.44
BRIGHAM CITY PD	18,631		0	6	1	20	75	345	40	3	490	26.30
TREMONTON PD	8,066		0	4	0	12	44	186	11	1	258	31.99
GARLAND PD	2,422		0	0	0	1	11	60	1	0	73	30.14
MANTUA PD	694	No Data Submitted									0	0.00
WILLARD PD	1,775		0	1	0	0	8	13	9	1	32	18.03
PERRY PD	4,621		0	0	0	4	7	67	0	1	79	17.10
BOX ELDER COUNTY TOTALS	51,518		0	12	1	42	199	815	78	6	1,153	22.38
CACHE COUNTY SHERIFF	44,184		0	7	0	9	57	187	13	0	273	6.18
LOGAN PD	48,997		2	16	4	13	120	639	18	2	814	16.61
NORTH PARK PD	14,148		0	6	0	1	25	225	4	0	261	18.45
SMITHFIELD PD	11,014		0	1	0	3	17	24	1	0	46	4.18
UTAH STATE UNIVERSITY LOGAN	0		0	2	0	2	4	80	0	0	88	
CACHE-RICH DRUG TASK FORCE	0	See Arrest Data									0	
CACHE COUNTY TOTALS	118,343		2	32	4	28	223	1,155	36	2	1,482	12.52
												-
CARBON COUNTY SHERIFF	6,915		0	0	0	6	32	80	4	0	122	17.64
PRICE PD	8,358		1	2	0	9	88	327	8	0	435	51.93
HELPER PD	2,144		0	0	0	0	18	30	1	1	50	23.32
WELLINGTON PD	1,641	No Data Submitted									0	0.00
EAST CARBON PD	1,602		0	0	0	0	14	17	0	0	31	19.35
UTAH STATE UNIVERSITY EASTERN PD	0		0	0	0	0	1	7	0	0	8	
CARBON COUNTY TOTALS	20,660		1	2	0	15	153	461	13	1	646	31.22
DAGGETT COUNTY SHERIFF	1,117		0	0	0	1	3	5	0	0	9	8.06
		r										
DAVIS COUNTY SHERIFF	26,492		0	7	0	6	33	151	12	0	209	7.89
BOUNTIFUL PD	43,385		0	19	2	18	113	658	72	3	885	20.40
CLEARFIELD PD	30,484		1	4	8	14	97	519	27	7	677	22.21
LAYTON PD	72,231		1	23	11	36	173	1,258	55	5	1,562	21.63
CENTERVILLE PD	16,819		0	13	5	11	68	436	15	3	551	32.76
FARMINGTON PD	22,159		0	5	1	6	32	225	20	2	291	13.13

Agency	Population	Homicide	Rape	Robbery	Aggravated Assault	Burglary	Larceny	Motor Vehicle Theft	Arson	Total Crime Index	Crime Rate Per 1000
KAYSVILLE PD	29,494	0	6	2	6	34	147	13	1	209	7.09
NORTH SALT LAKE PD	19,193	0	6	0	8	76	302	53	3	448	23.34
SUNSET PD	5,149	0	0	0	4	9	82	3	0	98	19.03
WEST BOUNTIFUL PD	5,446	0	4	0	1	9	110	2	0	126	23.14
WOODS CROSS PD	11,097	0	2	2	6	24	108	26	2	170	15.32
CLINTON PD	21,104	0	1	1	7	25	195	9	1	239	11.32
SYRACUSE PD	26,639	2	2	1	6	25	228	5	3	272	10.21
DAVIS METRO NARCOTICS STRIKE FORCE	0	See Arrest Data								0	
DAVIS COUNTY TOTALS	329,692	4	92	33	129	718	4,419	312	30	5,737	17.40
DUCHESNE COUNTY SHERIFF	13,603	0	5	0	16	40	163	26	0	250	18.38
ROOSEVELT PD	6,777	0	22	1	13	34	217	32	0	319	47.07
DUCHESNE COUNTY TOTALS	20,380	0	27	1	29	74	380	58	0	569	27.92
EMERY COUNTY SHERIFF	10,631	0	4	0	13	19	77	5	0	118	11.10
GARFIELD COUNTY SHERIFF	4,231	No Data Submitted								0	0.00
ESCALANTE PD	793	0	1	0	0	2	6	0	0	9	11.35
GARFIELD COUNTY TOTALS	5,024	0	1	0	0	2	6	0	0	9	1.79
	4.000									70	10 70
GRAND COUNTY SHERIFF MOAB PD	4,289 5,140	0	2	0	2	32 14	32 149	4 14	0	72 188	16.79 36.58
GRAND COUNTY TOTALS	9,429	0	4	0	10	46	181	18	1	260	27.57
IRON COUNTY SHERIFF	8,723	1	6	1	22	32	76	19	0	157	18.00
CEDAR CITY PD	29,483	1	12	6	54	119	567	30	0	789	26.76
PAROWAN PD	2,862	0	0	0	3	10	13	2	0	28	9.78
SOUTHERN UTAH UNIVERSITY PD	0	0	0	0	0	1	17	0	0	18	
BRIAN HEAD MARSHAL	86	0	0	0	0	7	6	0	0	13	151.16
ENOCH PD	6,115	0	2	0	11	21	41	5	0	80	13.08
IRON COUNTY TOTALS	47,269	2	20	7	90	190	720	56	0	1,085	22.95
JUAB COUNTY SHERIFF	4,978	0	1	0	5	9	52	6	0	73	14.66
NEPHI PD	5,508	0	0	2	0	32	139	7	0	180	32.68
JUAB COUNTY TOTALS	10,486	0	1	2	5	41	191	13	0	253	24.13
KANE COUNTY SHERIFF	2,317	0	0	0	4	4	5	0	0	13	5.61
KANAB PD	4,463	0	0	0	14	5	33	4	0	56	12.55
BIG WATER MARSHALS OFFICE	4,403	0	0	0	0	2	5	0	0	7	14.77
KANE COUNTY TOTALS	7,254	0	0	0	18	11	43	4	0	76	10.48
MILLARD COUNTY SHERIFF	12,606	0	2	0	30	31	207	5	0	275	21.82
	,								-		
MORGAN COUNTY SHERIFF	10,608	0	1	0	1	1	10	1	0	14	1.32

Utah Department of Public Safety – Bu	reau of Criminal Identification	Updated 10/31/2016
oran Department of Lubic Salety Du		opualea 10/31/2010

1,989

KAMAS PD

2014 Crime In Utah Report

Agency	Population	Homicide		Rape	Robbery	Aggravated Assault	Burglary	Larceny	Motor Vehicle Theft	Arson	Total Crime Index	Crime Rate Per 1000
PIUTE COUNTY SHERIFF	1,484		0	0	0	1	4	4	1	0	10	6.74
RICH COUNTY SHERIFF	2,293		0	0	0	2	10	27	0	0	39	17.01
UNIFIED POLICE DEPT OF GREATER SALT												1
	337,263		5	103	182	426	1,596	8,266	1,255	22	11,855	35.15
	48,822		1	31	55	107	284	1,964	144	1	2,587	52.99
SALT LAKE CITY PD	190,884		7	141	446	762	1,692	12,898	1,578	58	17,582	92.11
SOUTH SALT LAKE PD	24,784 91,148		2	41 16	44 37	119 95	210 418	1,186 1,972	254 157	2	1,858 2,704	74.97 29.67
WEST JORDAN PD	110,920		0	13	37	156	286	1,606	167	3	2,704	29.07
UNIVERSITY OF UTAH PD	0		0	4	2	7	85	467	21	0	586	20.40
DRAPER PD	46,202		1	8	8	43	159	907	86	5	1,217	26.34
SOUTH JORDAN PD	62,781		0	9	19	17	151	1,152	71	1	1,420	22.62
BLUFFDALE PD	9,887		0	2	0	5	36	84	7	0	134	13.55
ALTA MARSHAL	390	No Data Submitted									0	0.00
WEST VALLEY PD **	134,495	oublinkou	1	100	132	366	834	4,296	689	11	6,429	47.80
GRANITE SCHOOL DISTRICT PD	0		0	0	1	9	16	143	2	0	171	
COTTONWOOD HEIGHTS PD	34,166		0	6	9	26	107	556	46	0	750	21.95
SALT LAKE COUNTY TOTALS	1,091,742		19	474	973	2,138	5,874	35,497	4,477	110	49,562	45.40
SAN JUAN COUNTY SHERIFF	9,584		0	2	1	5	14	54	7	0	83	8.66
BLANDING PD	3,668		0	2	0	4	16	66	2	0	90	24.54
MONTICELLO PD	1,999		0	1	0	0	6	19	1	0	27	13.51
SAN JUAN COUNTY TOTALS	15,251		0	5	1	9	36	139	10	0	200	13.11
		1				1	r	1	1	1	1	T
SANPETE COUNTY SHERIFF	9,223		1	2	0	3	11	88	11	0	116	12.58
CENTERFIELD PD	1,384		0	0	0	1	0	2	0	0	3	2.17
EPHRAIM PD	6,463		0	0	0	3	18	50	2	0	73	11.30
FAIRVIEW PD	1,271		0	1	0	0	2	2	0	0	5	3.93
FOUNTAIN GREEN PD	1,088	No Data	0	0	0	1	0	10	2	0	13	11.95
GUNNISON PD	3,291	Submitted									0	0.00
MORONI PD	1,451		0	0	0	1	0	2	0	0	3	2.07
MT. PLEASANT PD	3,305	No Data	0	1	0	1	7	42	5	0	56	16.94
SPRING CITY PD	1,001	Submitted									0	0.00
SNOW COLLEGE PD	0		0	1	0	0	3	27	0	0	31	0.00
SANPETE COUNTY TOTALS	28,477		1	5	0	10	41	223	20	0	300	10.53
						1	1	1	1		1	
SEVIER COUNTY SHERIFF	10,761		0	0	0	5	31	130	13	0	179	16.63
RICHFIELD PD	7,518		0	0	0	5	27	206	10	0	248	32.99
SALINA PD	2,494		0	2	0	1	15	69	3	0	90	36.09
SEVIER COUNTY TOTALS	20,773		0	2	0	11	73	405	26	0	517	24.89
											1	
SUMMIT COUNTY SHERIFF	29,058		0	2	1	30	58	316	27	0	434	14.94
	1 4 6 5 5		~									1 10 55

Index Crimes By Agency

13.57

Index Crimes By Agency

Agency	Population	Homicide	Rape	Robbery	Aggravated Assault	Burglary	Larceny	Motor Vehicle Theft	Arson	Total Crime Index	Crime Rate Per 1000
PARK CITY PD	8,058	0	3	0	17	28	246	8	0	302	37.48
SUMMIT COUNTY TOTALS	39,105	0	5	1	47	92	583	35	0	763	19.51
TOOELE COUNTY SHERIFF	18,549	1	2	1	11	68	72	30	7	192	10.35
TOOELE PD	32,573	1	24	20	42	199	979	143	15	1,423	43.69
GRANTSVILLE PD	9,838	0	1	2	8	26	29	16	2	84	8.54
STOCKTON PD	638	0	0	0	0	4	3	1	0	8	12.54
TOOELE COUNTY TOTALS	61,598	2	27	23	61	297	1,083	190	24	1,707	27.71
	00.075						455			0.40	40.00
UINTAH COUNTY SHERIFF	23,875	1	6	2	20	48	155	13	1	246	10.30
VERNAL PD	10,844	0	7	4	6	30	402	8	1	458	42.24
	2,148	0	0	0 6	0	6	18	3	2 4	29 733	13.50
UINTAH COUNTY TOTALS	36,867	1	13	0	26	84	575	24	4	733	19.88
UTAH COUNTY SHERIFF	45,238	1	9	0	25	38	201	16	1	291	6.43
AMERICAN FORK/CEDAR HILLS PD	38,413	0	7	3	12	81	719	13	0	835	21.74
LEHI PD	56,275	0	19	5	14	144	527	40	0	749	13.31
OREM DPS	91,781	0	9	15	16	162	1,693	97	0	1,992	21.70
PAYSON PD	19,331	0	0	4	7	63	369	16	0	459	23.74
PLEASANT GROVE PD #	37,064	6	4	0	2	37	208	14	0	271	7.31
PROVO PD	114,801	1	67	19	61	208	1,909	102	6	2,373	20.67
SPANISH FORK PD	37,527	4	1	1	2	74	398	14	1	495	13.19
SPRINGVILLE PD	31,464	2	10	2	22	60	543	14	0	653	20.75
LONE PEAK PD	27,587	0	2	0	4	35	135	9	0	185	6.71
SALEM PD	7,237	0	2	0	4	12	50	2	0	70	9.67
SANTAQUIN PD	10,106	0	0	0	4	27	57	1	0	89	8.81
BYU PD	0	0	0	0	0	3	202	1	0	206	
LINDON PD	10,723	1	1	2	2	22	187	7	0	222	20.70
MAPLETON PD	9,071	0	1	0	2	13	66	2	0	84	9.26
UTAH VALLEY UNIVERSITY PD	0	0	0	0	1	4	78	3	0	86	
UTAH COUNTY MAJOR CRIMES TASK FORCE	0	0	0	0	0	0	3	0	0	3	
UTAH COUNTY ATTY - INVESTIGATIONS DIV SARATOGA SPRINGS PD	0 24,356	0	0	0	1 10	0 18	0 157	0	0	1 194	7.97
UTAH COUNTY TOTALS	560,974	15	134	51	189	1,001	7,502	358	8	9,258	16.50
WASATCH COUNTY SHERIFF	14,115	0	2	0	14	28	76	5	1	126	8.93
HEBER CITY PD	13,599	0	4	1	4	18	94	3	1	125	9.19
WASATCH COUNTY TOTALS	27,714	0	6	1	18	46	170	8	2	251	9.06
WASHINGTON COUNTY SHERIFF	12,241	2	3	2	11	30	85	4	0	137	11.11
ST. GEORGE PD	78,505	0	25	2 19	65	305	1,105	90	5	1,614	20.56
HURRICANE PD	15,032	0	1	19	10	26	1,105	12	1	218	14.50
LA VERKIN PD	4,163	0	1	1	7	14	45	7	0	75	18.02
LEEDS PD	837	No Data Submitted			,				Ŭ	0	0.00
	548	Submitted 0	1	0	7	9	18	1	0	36	65.69

Index Crimes By Agency

Agency	Population	Homicide	Rape	Robbery	Aggravated Assault	Burglary	Larceny	Motor Vehicle Theft	Arson	Total Crime Index	Crime Rate Per 1000
WASHINGTON CITY PD	23,360	0	7	4	12	53	432	13	2	523	22.39
HILDALE PD	2,926	No Data Submitted								0	0.00
DIXIE STATE UNIVERSITY PD	0	No Data Submitted								0	
SANTA CLARA IVINS PUBLIC SAFETY	14,336	0	1	1	7	23	60	4	0	96	6.70
WASHINGTON COUNTY TOTALS	151,948	2	39	28	119	460	1,912	131	8	2,699	17.76
WAYNE COUNTY SHERIFF	2,723	0	0	0	1	3	6	0	0	10	3.67
WEBER COUNTY SHERIFF	59,649	0	6	2	26	164	562	44	2	806	13.51
OGDEN PD	84,316	4	34	114	249	526	2,969	256	14	4,166	49.41
ROY PD	37,877	2	16	2	10	103	621	37	3	794	20.96
SOUTH OGDEN PD	16,852	0	6	4	11	52	229	20	0	322	19.11
NORTH OGDEN PD	18,172	0	8	0	4	27	159	11	4	213	11.72
RIVERDALE PD	8,592	0	7	4	6	21	430	14	1	483	56.22
WEBER STATE UNIVERSITY PD	0	0	0	0	0	6	41	0	0	47	
HARRISVILLE PD	6,069	0	0	0	6	21	132	2	0	161	26.53
PLEASANT VIEW PD	8,948	0	2	0	2	16	58	6	0	84	9.39
WEBER COUNTY TOTALS	240,475	6	79	126	314	936	5,201	390	24	7,076	29.43
UT DNR - WILDLIFE RESOURCES	0	0	0	0	2	1	13	0	0	16	
UT DNR - PARKS	0	0	0	0	2	1	27	2	0	32	
UTAH HIGHWAY PATROL	0	0	7	3	34	3	143	37	1	228	
UT DPS UTA SECTION	0	0	0	10	3	4	2,351	53	2	2,423	
STATE AGENCY TOTALS	0	0	7	13	41	9	2,534	92	3	2,699	
									_		
STATE TOTALS	2,942,902	56	994	1,271	3,399	10,695	64,609	6,368	223	87,615	29.77

** Due to problems with data collection processes discrepancies in numbers are present.

Pleasant Grove had 6 homicides reported in 2014, however, it is unknown when these homicides occurred.

Arrest Data by Agency

Arrest data counts the number of persons arrested, not the number of charges that person is arrested for; nor does it count the number of offenses cleared by the arrest. If a person is arrested for more than one offense the reporting agency counts only the arrest for the most serious charge. An adult is a person 18 years of age or older; a juvenile is a person aged 17 or younger. Law enforcement agencies will report only those arrests made for offenses that occurred within their own jurisdictions.

Agency	Population	Adult	Juvenile	Total Arrests	Adult Arrests Per 1000	Juvenile Arrests per 1000
			-			
BEAVER COUNTY SHERIFF	5,579	144	0	144	25.81	
MINERSVILLE	882	No Data Submitted				
TOTALS BEAVER COUNTY	6,461	144	0	144	22.29	
	45.000	100	25	204	11.04	2.20
BOX ELDER COUNTY SHERIFF	15,309	169	35	204	11.04	2.29
BRIGHAM CITY PD	18,631	340	119	459	18.25	6.39
	8,066	208	51	259	25.79	6.32
GARLAND PD MANTUA PD	2,422 694	22 No Data Submitted	46	68	9.08	18.99
WILLARD PD		No Data Submitted 37	4	41	20.85	2.25
PERRY PD	1,775 4,621	130	4	144	20.85	3.03
TOTALS BOX ELDER COUNTY	4,021 51,518	906	269	144	17.59	5.05
TOTALS BOX ELDER COUNTY	51,518	500	209	1,175	17.55	5.22
CACHE COUNTY SHERIFF	44,184	706	129	835	15.98	2.92
LOGAN PD	48,997	1,378	458	1,836	28.12	9.35
NORTH PARK PD	14,148	299	76	375	21.13	5.37
SMITHFIELD PD	11,014	91	35	126	8.26	3.18
UTAH STATE UNIVERSITY LOGAN	0	107	1	108		
CACHE-RICH DRUG TASK FORCE	0	163	12	175		
TOTALS CACHE COUNTY	118,343	2,744	711	3,455	23.19	6.01
CARBON COUNTY SHERIFF	6,915	121	4	125	17.50	0.58
PRICE PD	8,358	481	65	546	57.55	7.78
HELPER PD	2,144	74	2	76	34.51	0.93
WELLINGTON PD	1,641	No Data Submitted				
EAST CARBON PD	1,602	75	9	84	46.82	5.62
UTAH STATE UNIVERSITY EASTERN PD	0	10	0	10		
TOTALS CARBON COUNTY	20,660	761	80	841	36.83	3.87
DAGGETT COUNTY SHERIFF	1,117	27	0	27	24.17	0.00
DAVIS COUNTY SHERIFF	26,492	704	70	774	26.57	2.64
	43,385	745	162	907		

Agency	Population	Adult	Juvenile	Total Arrests	Adult Arrests Per 1000	Juvenile Arrests per 1000
CLEARFIELD PD	30,484	737	266	1,003	24.18	8.73
LAYTON PD	72,231	1,425	480	1,905	19.73	6.65
CENTERVILLE PD	16,819	662	113	775	39.36	6.72
FARMINGTON PD	22,159	252	112	364	11.37	5.05
KAYSVILLE PD	29,494	215	81	296	7.29	2.75
NORTH SALT LAKE PD	19,193	231	39	270	12.04	2.03
SUNSET PD	5,149	3	0	3	0.58	0.00
WEST BOUNTIFUL PD	5,446	151	14	165	27.73	2.57
WOODS CROSS PD	11,097	132	43	175	11.90	3.87
CLINTON PD	21,104	103	43	146	4.88	2.04
SYRACUSE PD	26,639	368	179	547	13.81	6.72
DAVIS METRO NARCOTICS STRIKE FORCE	0	103	1	104		
TOTAL DAVIS COUNTY	329,692	5,831	1,603	7,434	17.69	4.86
DUCHESNE COUNTY SHERIFF	13,603	435	79	514	31.98	5.81
ROOSEVELT PD	6,777	641	248	889	94.58	36.59
TOTAL DUCHESNE COUNTY	20,380	1,076	327	1,403	52.80	16.05
EMERY COUNTY SHERIFF	10,631	199	15	214	18.72	1.41
GARFIELD COUNTY SHERIFF	4,231	No Data Submitted				
ESCALANTE PD	793	14	0	14	17.65	0.00
TOTAL GARFIELD COUNTY	5,024	14	0	14	2.79	0.00
	5,024	14	U	14	2.75	0.00
GRAND COUNTY SHERIFF	4,289	148	14	162	34.51	3.26
MOAB PD	5,140	335	25	360	65.18	4.86
TOTAL GRAND COUNTY	9,429	483	39	522	51.22	4.14
	3,123	100		522	51.22	
IRON COUNTY SHERIFF	8.723	543	27	570	62.25	3.10
IRON COUNTY SHERIFF	8,723 29,483	543 1.014	27 214	570 1.228	62.25 34.39	3.10 7.26
IRON COUNTY SHERIFF CEDAR CITY PD PAROWAN PD	29,483	1,014	214	1,228	34.39	7.26
CEDAR CITY PD	29,483 2,862	1,014 35		1,228 36		
CEDAR CITY PD PAROWAN PD	29,483	1,014	214 1	1,228	34.39	7.26
CEDAR CITY PD PAROWAN PD SOUTHERN UTAH UNIVERSITY PD BRIAN HEAD MARSHAL	29,483 2,862 0 86	1,014 35 14 6	214 1 0 0	1,228 36 14 6	34.39 12.23 69.77	7.26 0.35 0.00
CEDAR CITY PD PAROWAN PD SOUTHERN UTAH UNIVERSITY PD BRIAN HEAD MARSHAL ENOCH PD	29,483 2,862 0 86 6,115	1,014 35 14 6 30	214 1 0 0 0	1,228 36 14 6 30	34.39 12.23 69.77 4.91	7.26 0.35 0.00 0.00
CEDAR CITY PD PAROWAN PD SOUTHERN UTAH UNIVERSITY PD BRIAN HEAD MARSHAL	29,483 2,862 0 86	1,014 35 14 6	214 1 0 0	1,228 36 14 6	34.39 12.23 69.77	7.26 0.35 0.00
CEDAR CITY PD PAROWAN PD SOUTHERN UTAH UNIVERSITY PD BRIAN HEAD MARSHAL ENOCH PD	29,483 2,862 0 86 6,115	1,014 35 14 6 30	214 1 0 0 0	1,228 36 14 6 30	34.39 12.23 69.77 4.91	7.26 0.35 0.00 0.00
CEDAR CITY PD PAROWAN PD SOUTHERN UTAH UNIVERSITY PD BRIAN HEAD MARSHAL ENOCH PD TOTAL IRON COUNTY	29,483 2,862 0 86 6,115 47,269	1,014 35 14 6 30 1,642	214 1 0 0 0 242	1,228 36 14 6 30 1,884	34.39 12.23 69.77 4.91 34.74	7.26 0.35 0.00 0.00 5.12
CEDAR CITY PD PAROWAN PD SOUTHERN UTAH UNIVERSITY PD BRIAN HEAD MARSHAL ENOCH PD TOTAL IRON COUNTY JUAB COUNTY SHERIFF	29,483 2,862 0 86 6,115 47,269 4,978	1,014 35 14 6 30 1,642 82	214 1 0 0 0 242 0	1,228 36 14 6 30 1,884 82	34.39 12.23 69.77 4.91 34.74 16.47	7.26 0.35 0.00 0.00 5.12 0.00
CEDAR CITY PD PAROWAN PD SOUTHERN UTAH UNIVERSITY PD BRIAN HEAD MARSHAL ENOCH PD TOTAL IRON COUNTY JUAB COUNTY SHERIFF NEPHI PD	29,483 2,862 0 86 6,115 47,269 4,978 5,508	1,014 35 14 6 30 1,642 82 291	214 1 0 0 242 0 59	1,228 36 14 6 30 1,884 82 350	34.39 12.23 69.77 4.91 34.74 16.47 52.83	7.26 0.35 0.00 0.00 5.12 0.00 10.71
CEDAR CITY PD PAROWAN PD SOUTHERN UTAH UNIVERSITY PD BRIAN HEAD MARSHAL ENOCH PD TOTAL IRON COUNTY JUAB COUNTY SHERIFF NEPHI PD	29,483 2,862 0 86 6,115 47,269 4,978 5,508	1,014 35 14 6 30 1,642 82 291	214 1 0 0 242 0 59	1,228 36 14 6 30 1,884 82 350	34.39 12.23 69.77 4.91 34.74 16.47 52.83	7.26 0.35 0.00 0.00 5.12 0.00 10.71
CEDAR CITY PD PAROWAN PD SOUTHERN UTAH UNIVERSITY PD BRIAN HEAD MARSHAL ENOCH PD TOTAL IRON COUNTY JUAB COUNTY SHERIFF NEPHI PD TOTAL JUAB COUNTY	29,483 2,862 0 86 6,115 47,269 4,978 5,508 10,486	1,014 35 14 6 30 1,642 82 291 373	214 1 0 0 242 0 59 59	1,228 36 14 6 30 1,884 82 350 432	34.39 12.23 69.77 4.91 34.74 16.47 52.83 35.57	7.26 0.35 0.00 0.00 5.12 0.00 10.71 5.63
CEDAR CITY PD PAROWAN PD SOUTHERN UTAH UNIVERSITY PD BRIAN HEAD MARSHAL ENOCH PD TOTAL IRON COUNTY JUAB COUNTY SHERIFF NEPHI PD TOTAL JUAB COUNTY KANE COUNTY SHERIFF	29,483 2,862 0 86 6,115 47,269 4,978 5,508 10,486 2,317	1,014 35 14 6 30 1,642 82 291 373	214 1 0 0 242 0 59 59 59 0	1,228 36 14 6 30 1,884 82 350 432 64	34.39 12.23 69.77 4.91 34.74 16.47 52.83 35.57 27.62	7.26 0.35 0.00 5.12 0.00 10.71 5.63 0.00

Arrest Data By Agency

Agency	Population	Adult	Juvenile	Total Arrests	Adult Arrests Per 1000	Juvenile Arrests per 1000
MILLARD COUNTY SHERIFF	12,606	160	72	232	12.69	5.71
	,					
MORGAN COUNTY SHERIFF	10,608	13	7	20	1.23	0.66
PIUTE COUNTY SHERIFF	1,484	8	4	12	5.39	2.70
RICH COUNTY SHERIFF	2,293	32	11	43	13.96	4.80
UNIFIED POLICE DEPT OF GREATER SALT LAKE	337,263	7,369	928	8,297	21.85	2.75
MURRAY PD	48,822	1,257	286	1,543	25.75	5.86
SALT LAKE CITY PD	190,884	18,355	1,271	19,626	96.16	6.66
SOUTH SALT LAKE PD	24,784	1,658	141	1,799	66.90	5.69
SANDY PD	91,148	2,409	724	3,133	26.43	7.94
WEST JORDAN PD	110,920	1,637	476	2,113	14.76	4.29
UNIVERSITY OF UTAH PD	0	210	5	215		
DRAPER PD	46,202	619	190	809	13.40	4.11
SOUTH JORDAN PD	62,781	772	222	994	12.30	3.54
BLUFFDALE PD	9,887	198	32	230	20.03	3.24
ALTA MARSHAL	390	No Data Submitted	52	250	20.00	5.21
WEST VALLEY PD ¥	134,495	5,476	1,326	6,802	40.72	9.86
GRANITE SCHOOL DISTRICT PD	0	32	1,043	1,075		5100
COTTONWOOD HEIGHTS PD	34,166	989	1,045	1,130	28.95	4.13
TOTAL SALT LAKE COUNTY	1,091,742	40,981	6,785	47,766	37.54	6.21
	_,		0,100	,		•
SAN JUAN COUNTY SHERIFF	9,584	361	1	362	37.67	0.10
BLANDING PD	3,668	164	0	164	44.71	0.00
MONTICELLO PD	1,999	37	0	37	18.51	0.00
TOTAL SAN JUAN COUNTY	15,251	562	1	563	36.85	0.07
SANPETE COUNTY SHERIFF	9,223	80	126	206	8.67	13.66
CENTERFIELD PD	1,384	13	1	14	9.39	0.72
EPHRAIM PD	6,463	95	35	130	14.70	5.42
FAIRVIEW PD	1,271	3	0	3	2.36	0.00
FOUNTAIN GREEN PD	1,088	4	3	7	3.68	2.76
GUNNISON PD	3,291	No Data Submitted				
MORONI PD	1,451	2	2	4	1.38	1.38
MT. PLEASANT PD	3,305	60	15	75	18.15	4.54
SPRING CITY PD	1,001	No Data Submitted				
SNOW COLLEGE PD	0	19	1	20		
TOTAL SANPETE COUNTY	28,477	276	183	459	9.69	6.43
				 I		
SEVIER COUNTY SHERIFF	10,761	378	42	420	35.13	3.90
RICHFIELD PD	7,518	219	41	260	29.13	5.45

Agency	Population	Adult	Juvenile	Total Arrests	Adult Arrests Per 1000	Juvenile Arrests per 1000
SALINA PD	2,494	129	15	144	51.72	6.01
TOTAL SEVIER COUNTY	20,773	726	98	824	34.95	4.72
SUMMIT COUNTY SHERIFF	29,058	1,166	54	1,220	40.13	1.86
KAMAS PD	1,989	11	0	11	5.53	0.00
PARK CITY PD	8,058	518	57	575	64.28	7.07
TOTAL SUMMIT COUNTY	39,105	1,695	111	1,806	43.34	2.84
TOOELE COUNTY SHERIFF	18,549	551	57	608	29.71	3.07
TOOELE PD	32,573	1,505	261	1,766	46.20	8.01
GRANTSVILLE PD	9,838	402	86	488	40.86	8.74
STOCKTON PD	638	15	3	18	23.51	4.70
TOTAL TOOELE COUNTY	61,598	2,473	407	2,880	40.15	6.61
UINTAH COUNTY SHERIFF	23,875	1,366	210	1,576	57.21	8.80
VERNAL PD	10,844	1,971	180	2,151	181.76	16.60
NAPLES PD	2,148	310	13	323	144.32	6.05
TOTAL UINTAH COUNTY	36,867	3,647	403	4,050	98.92	10.93
UTAH COUNTY SHERIFF	45,238	1,483	285	1,768	32.78	6.30
AMERICAN FORK/CEDAR HILLS PD	38,413	846	290	1,136	22.02	7.55
LEHI PD	56,275	1,008	241	1,249	17.91	4.28
OREM DPS	91,781	2,645	481	3,126	28.82	5.24
PAYSON PD	19,331	451	145	596	23.33	7.50
PLEASANT GROVE PD	37,064	661	148	809	17.83	3.99
PROVO PD	114,801	1,760	430	2,190	15.33	3.75
SPANISH FORK PD	37,527	490	154	644	13.06	4.10
SPRINGVILLE PD	31,464	830	202	1,032	26.38	6.42
LONE PEAK PD	27,587	307	91	398	11.13	3.30
SALEM PD	7,237	236	69	305	32.61	9.53
SANTAQUIN PD	10,106	122	14	136	12.07	1.39
BYU PD	0	61	3	64		
LINDON PD	10,723	337	55	392	31.43	5.13
MAPLETON PD	9,071	87	19	106	9.59	2.09
UTAH VALLEY UNIVERSITY PD	0	45	1	46		
UTAH COUNTY MAJOR CRIMES TASK FORCE	0	274	6	280		
UTAH COUNTY ATTY - INVESTIGATIONS DIV	0	5	0	5		
SARATOGA SPRINGS PD	24,356	374	127	501	15.36	5.21
TOTAL UTAH COUNTY	560,974	12,022	2,761	14,783	21.43	4.92
WASATCH COUNTY SHERIFF	14,115	671	67	738	47.54	4.75
HEBER CITY PD	13,599	279	22	301	20.52	1.62
TOTAL WASATCH COUNTY	27,714	950	89	1,039	34.28	3.21

Agency	Population	Adult	Juvenile	Total Arrests	Adult Arrests Per 1000	Juvenile Arrests per 1000
WASHINGTON COUNTY SHERIFF	12,241	518	21	539	42.32	1.72
ST. GEORGE PD	78,505	2,250	461	2,711	28.66	5.87
HURRICANE PD	15,032	416	147	563	27.67	9.78
LA VERKIN PD	4,163	85	16	101	20.42	3.84
LEEDS PD	837	No Data Submitted				
SPRINGDALE PD	548	20	0	20	36.50	0.00
WASHINGTON CITY PD	23,360	779	113	892	33.35	4.84
HILDALE PD	2,926	No Data Submitted				
DIXIE STATE UNIVERSITY PD	0	No Data Submitted				
SANTA CLARA IVINS PUBLIC SAFETY	14,336	253	31	284	17.65	2.16
TOTAL WASHINGTON COUNTY	151,948	4,321	789	5,110	28.44	5.19
WAYNE COUNTY SHERIFF	2,723	1	0	1	0.37	0.00
WEBER COUNTY SHERIFF	59,649	826	139	965	13.85	2.33
OGDEN PD	84,316	4,301	870	5,171	51.01	10.32
ROY PD	37,877	506	18	524	13.36	0.48
SOUTH OGDEN PD	16,852	446	7	453	26.47	0.42
NORTH OGDEN PD	18,172	125	11	136	6.88	0.61
RIVERDALE PD	8,592	388	1	389	45.16	0.12
WEBER STATE UNIVERSITY PD	0	13	0	13		
HARRISVILLE PD	6,069	208	26	234	34.27	4.28
PLEASANT VIEW PD	8,948	56	0	56	6.26	0.00
TOTAL WEBER COUNTY	240,475	6,869	1,072	7,941	28.56	4.46
	0	00	c	94		
UT DNR - WILDLIFE RESOURCES	0	88	6 7	94 122		
UT DNR - PARKS	-	115				
UTAH HIGHWAY PATROL UT DPS UTA SECTION	0	7,450	119 110	7,569		
TOTAL STATE AGENCIES	0	3,931 11,584	242	4,041 11,826		
	0	11,304	272	11,020		

¥ Due to problems with data collection processes discrepancies in numbers are present.

Adult – an individual 18 years of age or older

Juvenile – an individual 17 years of age or younger

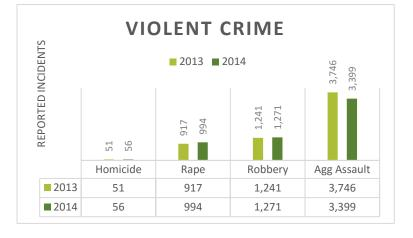
Arrest Data by Offense

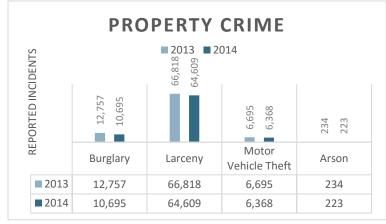
Arrest data counts the number of persons arrested, not the number of charges that person is arrested for; nor does it count the number of offenses cleared by the arrest. If a person is arrested for more than one offense the reporting agency counts only the arrest for the most serious charge. An adult is a person 18 years of age or older; a juvenile is a person aged 17 or younger. Law enforcement agencies will report only those arrests made for offenses that occurred within their own jurisdictions.

ARREST BY OFFENSE			
Offense	Adult	Juvenile	Total
Murder and Non-Negligent Manslaughter	35	2	37
Manslaughter by Negligence	4	1	5
Rape	161	67	228
Robbery	384	42	426
Assault	1,357	140	1,497
Burglary	916	231	1,147
Larceny - Theft	14,701	3,426	18,127
Motor Vehicle Theft	320	111	431
Other Assaults	8,327	1,428	9,755
Arson	42	42	84
Part 1 Crime Arrests	26,247	5,490	31,737
Forgery and Counterfeiting	738	8	746
Fraud	1,045	40	1,085
Embezzlement	27	2	29
Stolen Property: Buy, Receive, Possess	883	87	970
Vandalism	1,998	944	2,942
Weapons: Carrying, Possessing, Etc.	833	217	1,050
Prostitution	159	31	190
Sex Offenses (Not Rape or Prostitution)	316	145	461
Sale/Mfg Opium/Cocaine or Derivative	334	16	350
Sale/Mfg Marijuana	363	37	400
Sale/Mfg Synthetic Narcotics	41	5	46
Sale/Mfg Dangerous NonNarcotic Drugs	339	14	353
Possess Opium/Cocaine or Derivative	1,685	16	1,701
Possess Marijuana	5,324	1,185	6,509
Possess Synthetic Narcotics	244	17	261
Possess Dangerous Non-Narcotic Drugs	4,237	396	4,633
Offenses Against Family and Children	1,273	25	1,298
Driving Under the Influence	7,888	152	8,040
Liquor Laws	4,902	875	5,777
Drunkenness	4,003	97	4,100
Dis-Orderly Conduct	2,500	948	3,448
Vagrancy	54	15	69
All Other Offenses (Not Traffic)	35,209	4,353	39,562
Suspicion *	1	2	3
Curfew and Loitering Law Violations	0	879	879
Run-Aways	0	400	400
Human Trafficking/Involuntary Servitude *	11	0	11
Part 2 Crime Arrests	74,407	10,906	85,313
Grand Totals	100,654	16,396	117,050

*Not all agencies are currently able to report these offenses.

Crime Trends





Homicide

Property by Type and Value	Sto	Stolen		vered
Property Category	2013	2014	2013	2014
Clothing and Furs	\$1,462,287	\$1,569,636	\$232,246	\$235,407
Consumable Goods	\$704,134	\$378,116	\$105,653	\$103,600
Currency, Notes, Etc.	\$6,043,168	\$12,915,675	\$220,503	\$132,877
Firearms	\$952,909	\$957,640	\$161,410	\$88,785
Household Goods	\$2,729,141	\$1,663,091	\$155,367	\$153,611
Jewelry and Precious Metals	\$9,356,068	\$8,095,749	\$322,477	\$831,596
Livestock	\$133,202	\$55,558	\$1,520	\$4,396
Locally Stolen Motor Vehicles	\$30,049,912	\$30,815,554	\$19,673,877	\$22,012,452
Miscellaneous	\$35,864,484	\$31,241,927	\$3,640,051	\$2,607,529
Office Equipment	\$5,969,851	\$5,081,378	\$458,241	\$356,801
Televisions, Radios, Stereos,	\$4,211,254	\$3,075,464	\$253,308	\$208,924
Total	\$97,476,410	\$95,849,788	\$25,224,653	\$26,735,978

Homicide: The FBI's Uniform Crime Reporting (UCR) Program defines "homicide" as "the willful (non-negligent) killing of one human being by another."

Circumstances	Homicides	% of Total
Argument	14	25.00%
Assault On Law Enforcement Officer	1	1.79%
Drug Dealing	2	3.57%
Gang - Organized Crime Involvement	1	1.79%
Lover's Quarrel	5	8.93%
Other Circumstances	27	48.21%
Other Felony Involved	2	3.57%
Unknown	4	7.14%
TOTAL	56	100.00%

Weapons Used in Homicides					
Weapon	Times Used	% of Total Homicides			
Asphyxiation	1	1.72%			
Blunt Object	2	3.45%			
Drugs/Narcotics/Sleeping Pills	3	5.17%			
Firearm	5	8.62%			
Handgun	19	32.76%			
Knife/Cutting Instrument	5	8.62%			
Motor Vehicle	2	3.45%			
Other	1	1.72%			
Personal Weapons	11	18.97%			
Rifle	7	12.07%			
Shotgun	2	3.45%			
TOTAL	58	100.00%			

There could be three weapons reported in a single offense. Multiple weapons may be involved in an offense.

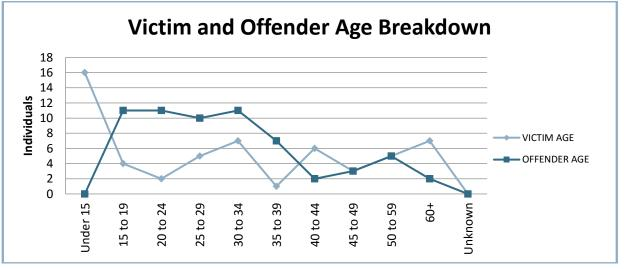
If the type of gun is not specified it will be listed in the "Firearm" category.

Homicides by Agenc	ÿ
Agency	Homicides
Beaver County So	1
Cedar City PD	1
Clearfield PD	1
Draper PD	1
Iron County So	1
Layton PD	1
Lindon PD	1
Logan PD	2
Murray PD	1
Ogden PD	4
Pleasant Grove PD	6
Price PD	1
Provo PD	1
Roy PD	2
Salt Lake City PD	7
Sandy PD	2
Sanpete Co So	1
South Salt Lake PD	2
Spanish Fork PD	4
Springville PD	2
Syracuse PD	2
Tooele Co SO	2
Tooele City PD	1
Uintah Co So	1
Unified Police Department	5
Utah Co So	1
Washington County So	2
West Valley PD	1
2014 Total Homicides	56

VICTIM		
Sex and Race of Victim	Number	Percent of Total Victims
Male		
White	25	44.64%
Black	2	3.57%
American Indian or Alaskan Native	1	1.79%
Asian or Pacific Islander	0	0.00%
Unknown	3	5.36%
Total Male	31	55.36%
Female		
White	25	44.64%
Black	0	0.00%
American Indian or Alaskan Native	0	0.00%
Asian or Pacific Islander	0	0.00%
Unknown	0	0.00%
Total Female	25	44.64%
Unknown	0	0.00%
Total White	50	89.29%
Total Black	2	3.57%
Total American Indian or Alaskan Native	1	1.79%
Total Asian or Pacific Islander	0	0.00%
Total Unknown	3	5.36%
Total Victims	56	100.00%

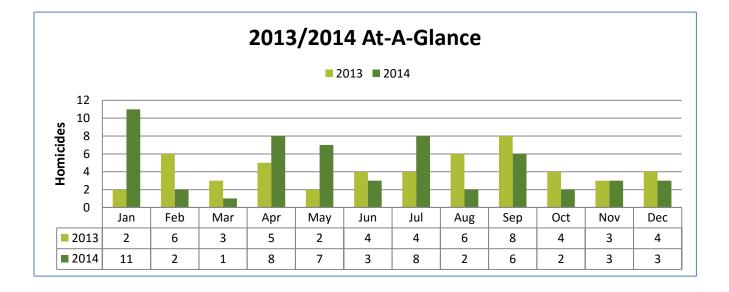
Offender		
Sex and Race of Offender	Number	Percent of Total Offenders
Male		
White	44	70.97%
Black	1	1.61%
American Indian or Alaskan Native	1	1.61%
Asian or Pacific Islander	1	1.61%
Unknown Race	2	3.23%
Total Male	49	79.03%
Female		
White	9	14.52%
Black	0	0.00%
American Indian or Alaskan Native	1	1.61%
Asian or Pacific Islander	0	0.00%
Unknown Race	2	3.23%
Total Female	12	19.35%
Unknown Sex/Race	1	1.61%
Total White	53	85.48%
Total Black	1	1.61%
Total American Indian or Alaskan Native	2	3.23%
Total Asian or Pacific Islander	1	1.61%
Total Unknown Race	5	8.06%
		0.0070
Total Offenders	62	100.00%

NOTE: The following chart outlines the relationship of the victim to the offender, i.e., "Wife" indicates that the victim was the wife of the offender. In some offenses there were more than one offender.



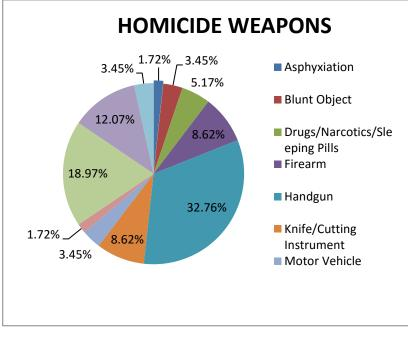
Homicide

RELATIONSHIP					
Victim	Number	% of Total Relationships			
Family					
Spouse	5	7.04%			
Common Law Spouse	0	0.00%			
Parent	5	7.04%			
Sibling	0	0.00%			
Child	11	15.49%			
Grandparent	0	0.00%			
Grandchild	0	0.00%			
In Law	1	1.41%			
Stepparent	0	0.00%			
Step Child	2	2.82%			
Step Sibling	0	0.00%			
Other Family	1	1.41%			
Total Family	25	35.21%			
•					
Other Relationships					
Acquaintance	9	12.68%			
Friend	0	0.00%			
Neighbor	2	2.82%			
Babysittee	0	0.00%			
Girl/Boy Friend	2	2.82%			
Child of Boy/Girl Friend	1	1.41%			
Homosexual Relationship	1	1.41%			
Ex Spouse	0	0.00%			
Employee	0	0.00%			
Employer	0	0.00%			
Otherwise Known	3	4.23%			
Relationship Unknown	13	18.31%			
Stranger	14	19.72%			
Total Other	45	63.38%			
Unknown Relationship	1	1.41%			
		400.000			
TOTAL	71	100.00%			

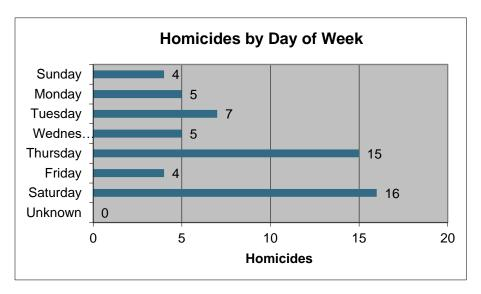


Homicide

Percent of Tota



There could be three weapons reported in a single offense. Multiple weapons may be involved in an offense.



The above data reflects only those criminal statistics reported to BCI through the UCR program. To see a list of the non-submitting agencies, please refer to page 7.

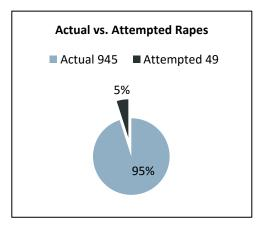
70	32.76%	Handgun	
		Knife/Cutting	

Homicides by Time of Day

ТІМЕ	Offenses	Homicides
0:00	8	14.29%
1:00	3	5.36%
2:00	0	0.00%
3:00	0	0.00%
4:00	1	1.79%
5:00	0	0.00%
6:00	2	3.57%
7:00	2	3.57%
8:00	0	0.00%
9:00	1	1.79%
10:00	7	12.50%
11:00	1	1.79%
12:00	1	1.79%
13:00	2	3.57%
14:00	0	0.00%
15:00	1	1.79%
16:00	2	3.57%
17:00	7	12.50%
18:00	5	8.93%
19:00	4	7.14%
20:00	3	5.36%
21:00	2	3.57%
22:00	2	3.57%
23:00	2	3.57%
Unknown	0	0.00%
TOTAL	56	100.00%

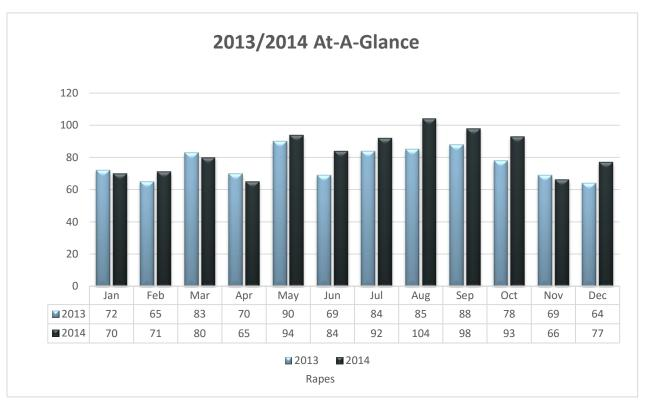
Rape

Rape: Forcible rape, as defined in the Uniform Crime Reporting (UCR) Program, is the carnal knowledge of a female forcibly and against her will. Assaults and attempts to commit rape by force or threat of force are also included; however, statutory rape (without force) and other sex offenses are excluded.

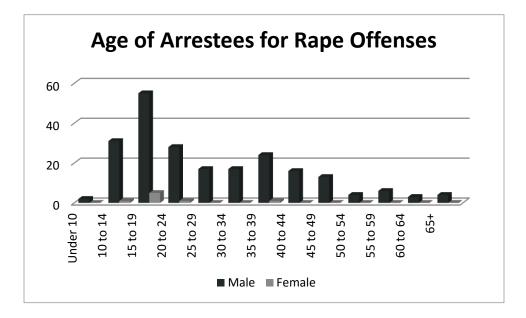


Rape Offenses Cleared 2014		
Offenses	994	
Cleared	264	
Clearance Rate	26.56%	
NOTE: An offense cleared		

in 2014 may have occurred in a previous year.



Age and Sex of Arrestees			
Age of Arrestee	Male	Female	Total
Under 10	2	0	2
10 to 14	31	1	32
15 to 19	55	5	60
20 to 24	28	1	29
25 to 29	17	0	17
30 to 34	17	0	17
35 to 39	24	1	25
40 to 44	16	0	16
45 to 49	13	0	13
50 to 54	4	0	4
55 to 59	6	0	6
60 to 64	3	0	3
65+	4	0	4
Total	220	8	228



The above data reflects only those criminal statistics reported to BCI through the UCR program. To see a list of the non-submitting agencies, please refer to page 7.

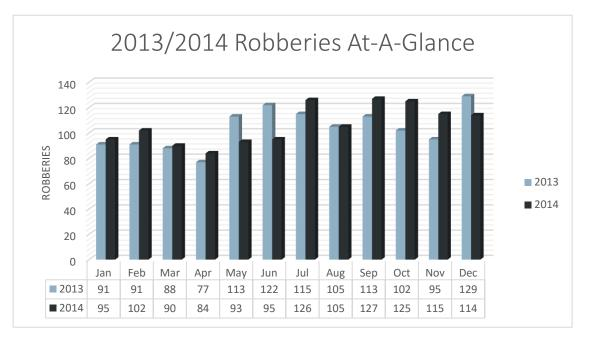
Robbery

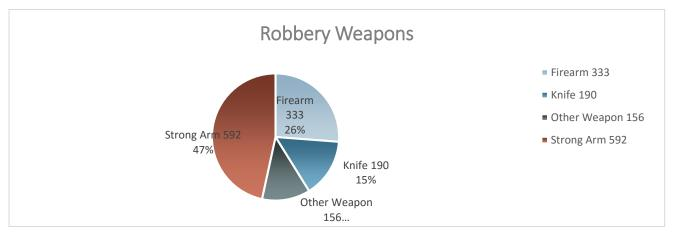
Robbery: The Uniform Crime Reporting (UCR) Program defines robbery as the taking or attempting to take anything of value from the care, custody, or control of a person or persons by force or threat of force or violence and/or by putting the victim in fear. (Please refer to next page for important information regarding robbery statistics.)

Robbery Offenses Cleared - 2014		
Offenses	1271	
Cleared	364	
Clearance Rate	28.64%	
NOTE: An offense cleared in		

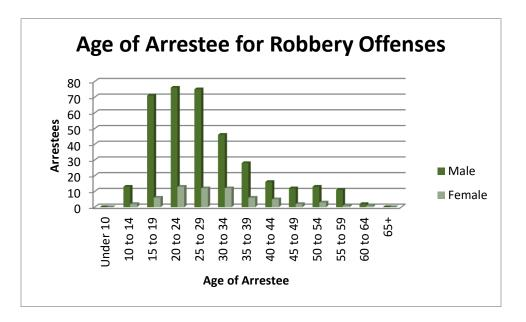
2014 may have occurred in a previous year.

Location of Robbery	Total Offenses	Value Stolen
Bank	111	318026
Commercial House	256	78614
Convenience Store	153	56515
Highways, Streets,		
Alleys	320	76720
Miscellaneous	175	56793
Residence	164	111003
Service Station	26	3524
Total	1,205	\$701,195





Age and Sex of Arrestees			
Age of Arrestee	Male	Female	Total
Under 10	0	0	0
10 to 14	13	2	15
15 to 19	71	6	77
20 to 24	76	13	89
25 to 29	75	12	87
30 to 34	46	12	58
35 to 39	28	6	34
40 to 44	16	5	21
45 to 49	12	2	14
50 to 54	13	3	16
55 to 59	11	1	12
60 to 64	2	1	3
65+	0	0	0
Total	363	63	426



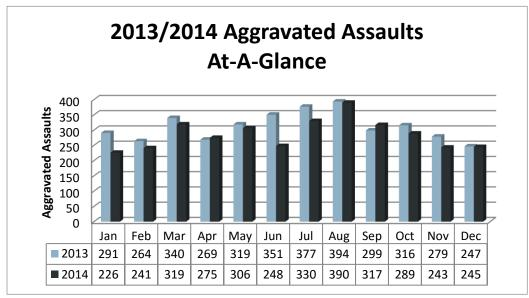
The above data reflects only those criminal statistics reported to BCI through the UCR program. To see a list of the non-submitting agencies, please refer to page 7.

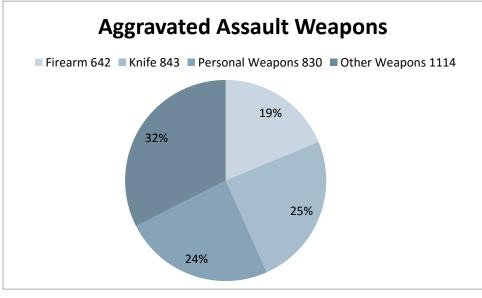
Aggravated Assault

Aggravated Assault: An unlawful attack by one person upon another wherein the offender uses a weapon or displays it in a threatening manner, or the victim suffers obvious severe or aggravated bodily injury involving apparent broken bones, loss of teeth, possible internal injury, severe laceration, or loss of consciousness.

Aggravated vs. Simple Assaults		
Aggravated Assaults	3,399	
Simple Assaults	25,204	
Total Assaults	28,603	

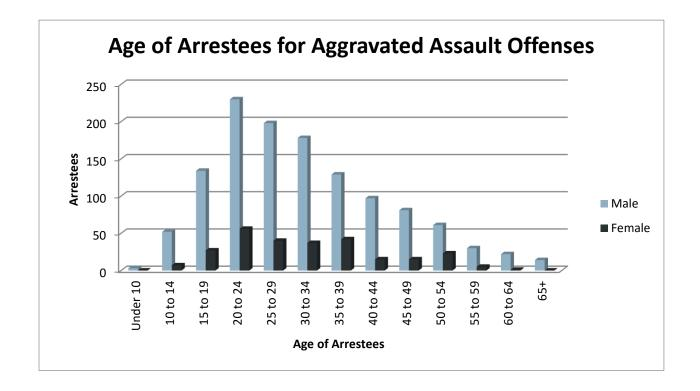
Aggravated Assault Offenses Cleared - 2014		
Offenses	3,399	
Cleared	1,743	
Clearance Rate	51.28%	
NOTE: An offense cleared in 2014 may have occurred in a previous year.		





Personal weapons include hands, feet, teeth, etc.

Age and Sex of Arrestees					
Age of Arrestee	Male	Female	Total		
Under 10	3	0	3		
10 to 14	52	7	59		
15 to 19	134	27	161		
20 to 24	230	56	286		
25 to 29	198	40	238		
30 to 34	178	37	215		
35 to 39	129	42	171		
40 to 44	97	15	112		
45 to 49	81	15	96		
50 to 54	61	23	84		
55 to 59	30	5	35		
60 to 64	22	1	23		
65+	14	0	14		
Total	1,229	268	1,497		

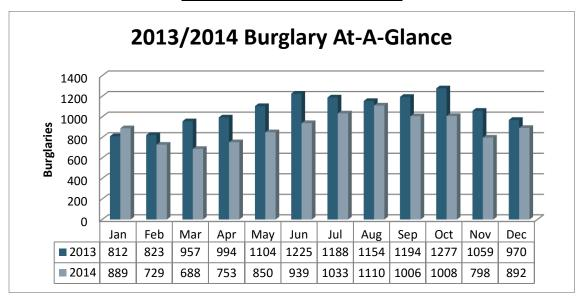


The above data reflects only those criminal statistics reported to BCI through the UCR program. To see a list of the non-submitting agencies, please refer to page 7.

Burglary

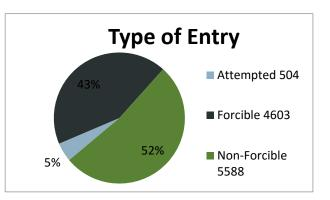
The unlawful entry into a building or other structure with the intent to commit a felony or a theft.

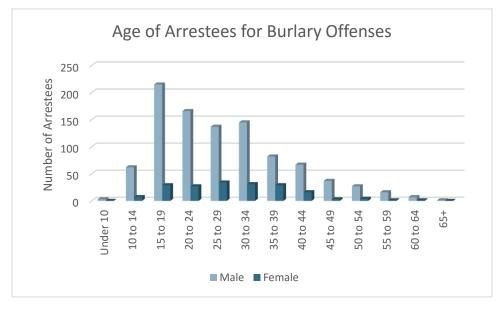
Burglary Offenses Cleared - 2014			
Offenses	10,695		
Cleared	1,040		
Clearance Rate 9.72%			
NOTE: An offense cleared in 2014 may have occurred in a previous year.			



Premises and Time of	• "	Value
Day	Offenses	Stolen
Residence		
Residence - Day	1,537	\$2,798,722
Residence - Night	1,261	\$1,921,774
Residence - Unknown	160	\$171,891
Residence Total	2,958	\$4,892,387
Non-Residence		
Non-Residence - Day	4,444	\$9,000,198
Non-Residence - Night	2,632	\$4,568,590
Non-Residence -		
Unknown	246	\$242,991
Non-Residence Total	7,322	\$13,811,779
Grand Total	10,280	\$18,704,166

Age and Sex of Arrestees					
Age of Arrestee	Male	Female	Total		
Under 10	3	0	3		
10 to 14	62	7	69		
15 to 19	215	29	244		
20 to 24	166	27	193		
25 to 29	137	34	171		
30 to 34	145	31	176		
35 to 39	82	29	111		
40 to 44	67	16	83		
45 to 49	37	3	40		
50 to 54	27	4	31		
55 to 59	16	1	17		
60 to 64	7	1	8		
65+	1	0	1		
Total	965	182	1,147		





The above data reflects only those criminal statistics reported to BCI through the UCR program. To see a list of the non-submitting agencies, please refer to page 7.

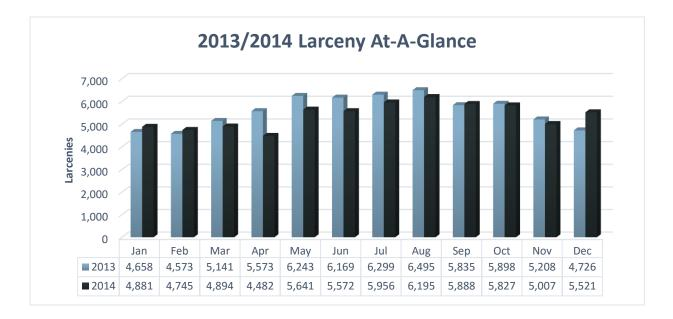
Burglary

Larceny / Theft

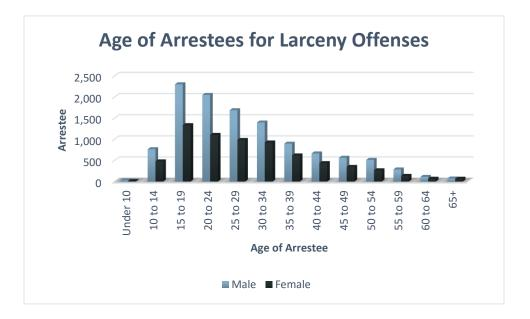
Larceny/Theft: The unlawful taking, carrying, leading, or riding away of property from the possession or constructive possession of another.

Larceny/Theft Offenses Cleared - 2014			
Offenses	64,609		
Cleared	16,271		
Clearance Rate	25.2%		
NOTE: An offense cleared in 2014 may have occurred in a previous year.			

Larceny Type	Offenses	Value Stolen
All Other	20,513	\$24,378,801
Bicycles	3,610	\$2,048,726
Coin Machines	128	\$110,105
From Buildings	5,603	\$5,889,940
From Motor Vehicles	16,124	\$9,500,774
Pocket Picking	72	\$43,799
Purse Snatching	280	\$175,879
Shoplifting	14,469	\$2,174,508
Vehicle Parts & Accessories	2,269	\$1,028,552
TOTAL	63,068	\$45,351,084



Age and Sex of Arrestees					
Age of Arrestee	Male	Female	Total		
Under 10	28	12	40		
10 to 14	766	478	1,244		
15 to 19	2,302	1,337	3,639		
20 to 24	2,050	1,106	3,156		
25 to 29	1,689	986	2,675		
30 to 34	1,400	927	2,327		
35 to 39	898	620	1,518		
40 to 44	667	436	1,103		
45 to 49	563	347	910		
50 to 54	514	266	780		
55 to 59	287	134	421		
60 to 64	110	67	177		
65+	71	66	137		
Total	11,345	6,782	18,127		



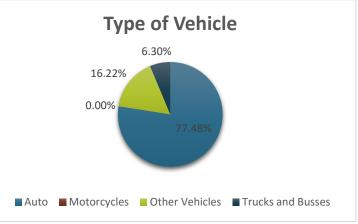
The above data reflects only those criminal statistics reported to BCI through the UCR program. To see a list of the non-submitting agencies, please refer to page 7.

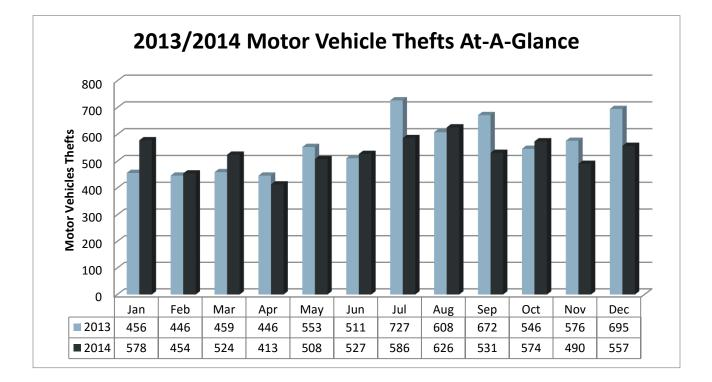
Motor Vehicle Theft

Motor Vehicle Theft: The theft of a motor vehicle. A motor vehicle is defined as: "A self-propelled vehicle that runs on land surface and not on rails; for example, sport utility vehicles, automobiles, trucks, buses, motorcycles, motor scooters, all-terrain vehicles."

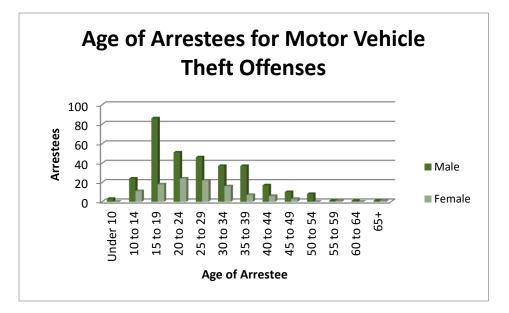
Cleared 2014 Offenses	6,368
Cleared	456
Clearance Rate 7.16%	
NOTE: An offense clear may have occurred in a pyear.	

Recovered - 2014			
Stolen	\$30,049,912		
Recovered	\$19,673,877		
Percent Recovered 65.5%			
NOTE: A vehicle recovered in 2014 may have been stolen in a previous year.			





Age and Sex of Arrestees					
Age of Arrestee	Male	Female	Total		
Under 10	3	0	3		
10 to 14	24	11	35		
15 to 19	86	18	104		
20 to 24	51	24	75		
25 to 29	46	22	68		
30 to 34	37	16	53		
35 to 39	37	7	44		
40 to 44	17	6	23		
45 to 49	10	3	13		
50 to 54	8	0	8		
55 to 59	1	1	2		
60 to 64	1	0	1		
65+	1	1	2		
Total	322	109	431		



The above data reflects only those criminal statistics reported to BCI through the UCR program. To see a list of the non-submitting agencies, please refer to page 7.

Property Stolen and Recovered

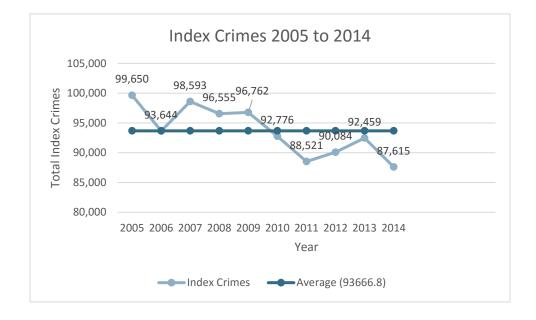
Recovery Rate for Stolen Property		
Stolen	\$95,849,788	
Recovered \$26,735,97		
Recovery Rate	27.9%	

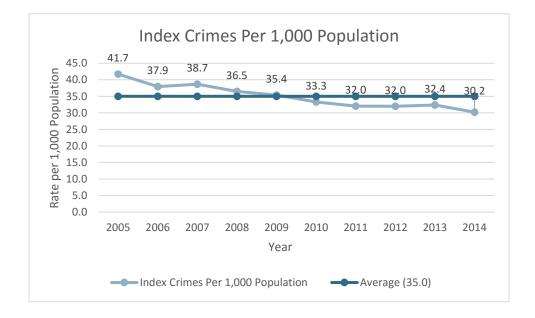
Property by Type and Value	Stolen		Reco	vered
Propterty Category	2013	2014	2013	2014
Clothing and Furs	\$1,462,287	\$1,569,636	\$232,246	\$235,407
Consumable Goods	\$704,134	\$378,116	\$105,653	\$103,600
Currency, Notes, Etc.	\$6,043,168	\$12,915,675	\$220,503	\$132,877
Firearms	\$952,909	\$957,640	\$161,410	\$88,785
Household Goods	\$2,729,141	\$1,663,091	\$155,367	\$153,611
Jewelry and Precious Metals	\$9,356,068	\$8,095,749	\$322,477	\$831,596
Livestock	\$133,202	\$55,558	\$1,520	\$4,396
Locally Stolen Motor Vehicles	\$30,049,912	\$30,815,554	\$19,673,877	\$22,012,452
Miscellaneous	\$35,864,484	\$31,241,927	\$3,640,051	\$2,607,529
Office Equipment	\$5,969,851	\$5,081,378	\$458,241	\$356,801
Televisions, Radios, Stereos,	\$4,211,254	\$3,075,464	\$253,308	\$208,924
Total	\$97,476,410	\$95,849,788	\$25,224,653	\$26,735,978



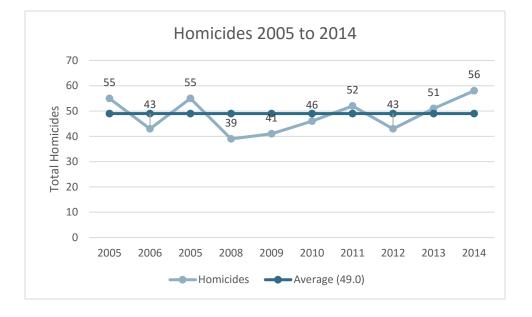
Ten Year Trends

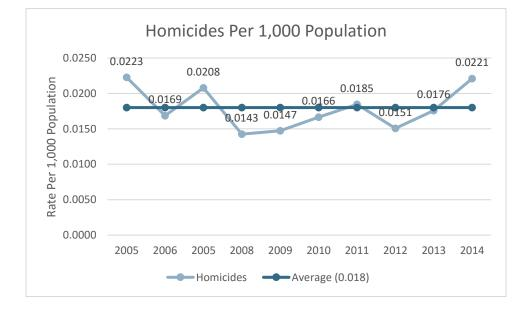
Index Crimes



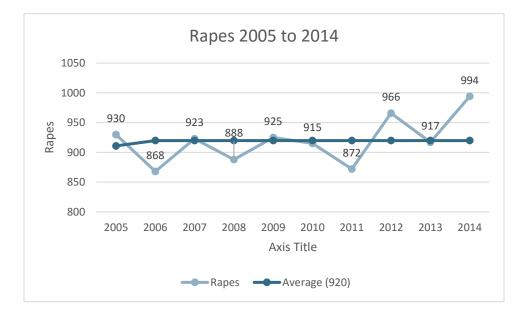


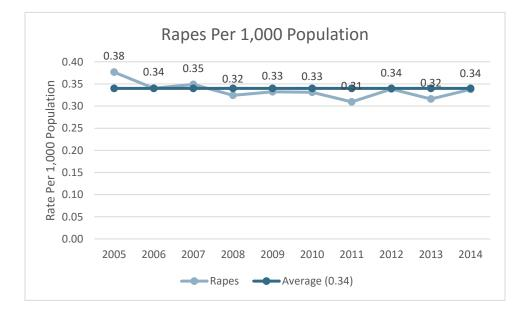
Homicides



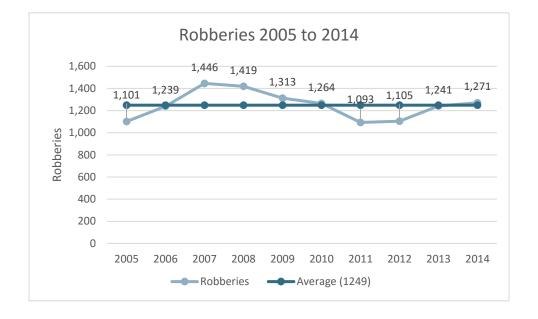


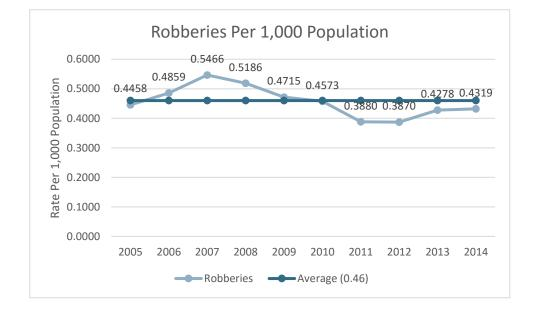
Rapes



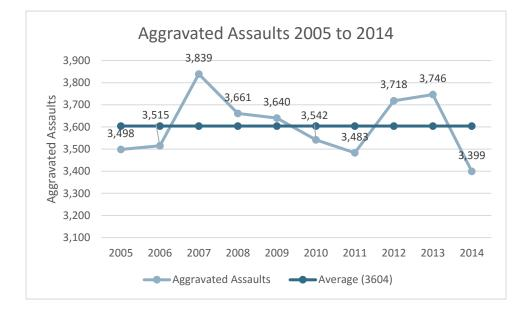


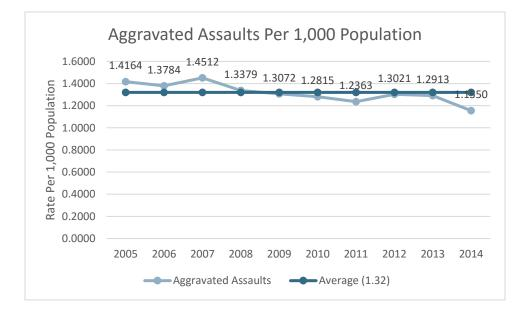
Robberies



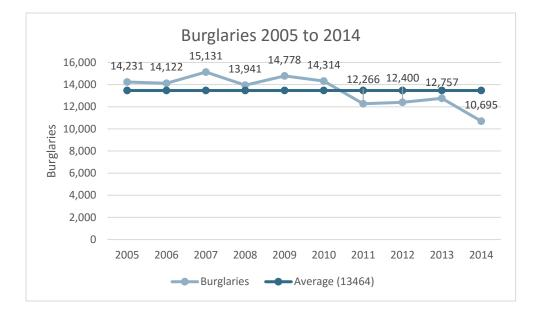


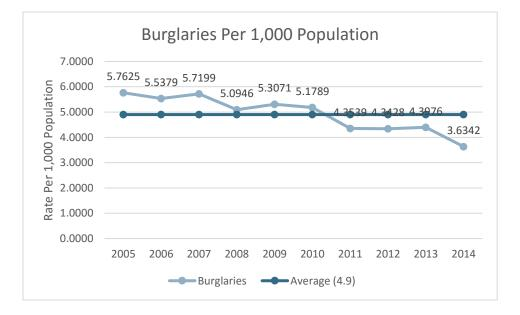
Aggravated Assaults



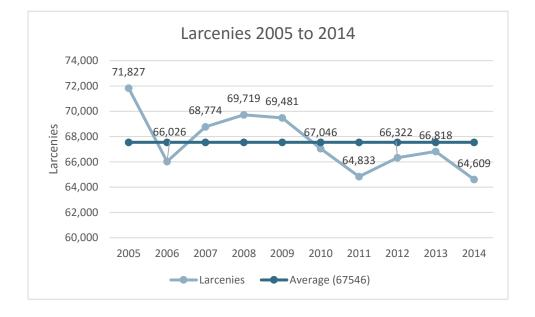


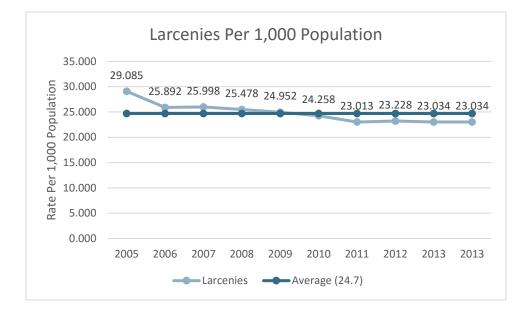
Burglaries



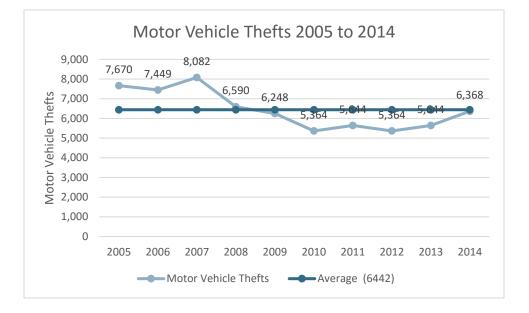


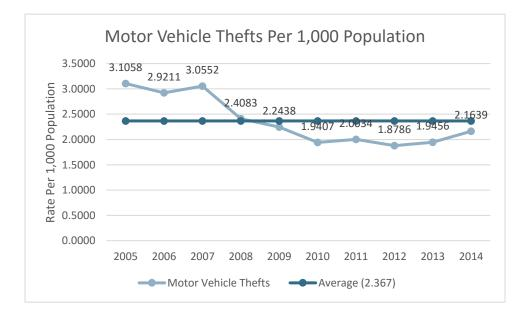
Larcenies





Motor Vehicle Thefts

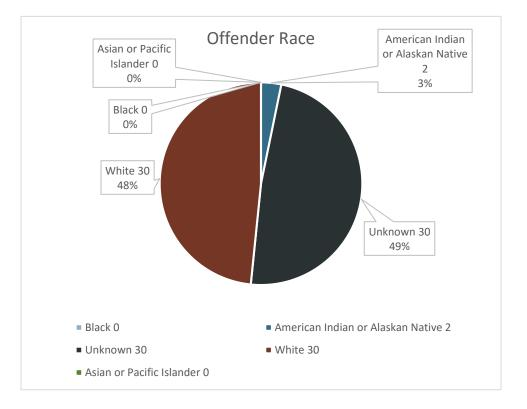


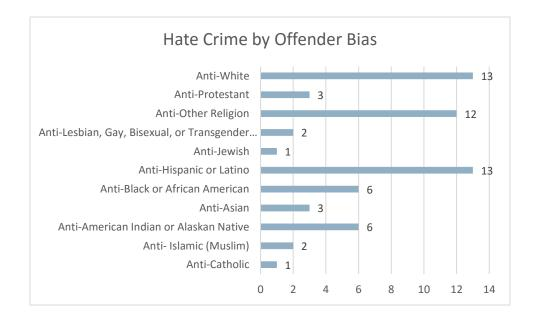


Hate Crimes

A criminal offense committed against a person or property which is motivated, in whole or in part, by the offender's bias against a race, religion, ethnic/national origin group, sexual orientation group, or disability.

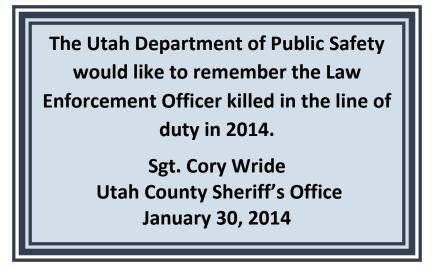
Agency	Simple Assault	Intimidation	Destruction/Dam age/Vandalism of Property	All Other Offenses	Total Offenses
BOUNTIFUL PD	0	0	1	0	1
BRIGHAM CITY PD	1	0	1	2	4
CARBON COUNTY SHERIFF	0	0	0	2	2
CENTERVILLE PD	0	0	1	0	1
DAVIS COUNTY SHERIFF	0	0	0	7	7
DUCHESNE COUNTY SHERIFF	0	0	3	3	6
FARMINGTON PD	0	0	0	3	3
LEHI PD	0	2	0	0	2
MURRAY PD	0	0	1	0	1
NORTH SALT LAKE PD	1	0	1	0	2
ROOSEVELT PD	3	0	2	2	7
TOOELE COUNTY SHERIFF	0	0	0	1	1
TOOELE PD	0	0	1	0	1
TREMONTON PD	0	0	0	2	2
UNIFIED POLICE DEPARTMENT	1	0	3	2	6
UNIVERSITY OF UTAH PD	0	0	1	0	1
UTAH TRANSIT POLICE	1	0	0	4	5
WASHINGTON COUNTY SHERIFF	0	0	1	0	1
WEST BOUNTIFUL PD	0	0	1	0	1
WEST JORDAN PD	0	0	1	0	1
WEST VALLEY PD	1	0	4	2	7
Grand Total	8	2	22	30	62





2014 Crime In Utah Report Law Enforcement Officers Killed and Assaulted

Officers Assaulted



When reviewing the information on Law Enforcement Officers Killed and Assaulted (LEOKA) the following needs to be considered:

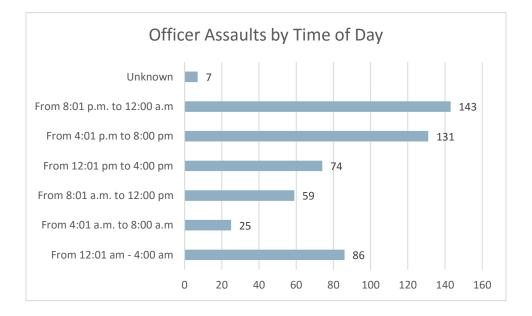
- The data in the tables and charts reflect the number of victim officers, not the number of incidents or weapons used.
- The UCR Program considers any part of the body that can be used as weapons (such as hands, fists, or feet) to be personal weapons and designates them as such in its data.
- Not all agencies submit data on the number of officers assaulted in their jurisdiction.

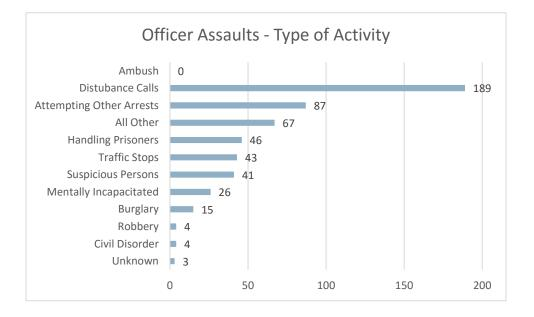
Type of Assignment				
Assignment	Assaults			
Two Officer Vehicle	8			
	-			
One Officer Vehicle - Alone	113			
One Officer Vehicle - Assisted	334			
Special Assignment - Alone	5			
Special Assignment - Assisted	2			
	-			
Other - Alone	7			
Other - Assisted	46			
Unknown	10			
Total	525			

Assaults with Injury						
With Injuries	114	21.71%				
Without Injuries	411	78.29%				
Total	525	100.00%				

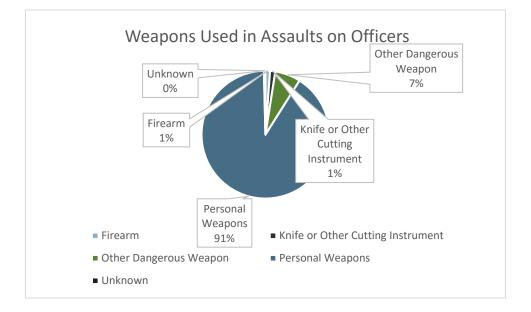
Assaults on Officers Cleared - 2014			
Offenses	525		
Cleared	445		
Clearance Rate	84.76%		

NOTE: An offense cleared in 2014 may have occurred in a previous year.





2014 Crime In Utah Report Law Enforcement Officers Killed and Assaulted



Law Enforcement Employees per Agency

Because of law enforcement's varying service requirements and functions as well as the diverse demographic traits and characteristics of jurisdictions, use caution when drawing comparisons between agency staffing levels based upon police employment data from the Uniform Crime Reporting (UCR) Program. It must be remembered that the totals given for sworn officers for any particular agency reflect not only the patrol officers on the street but also officers assigned to various other duties such as those in administrative and investigative positions as well as those assigned to special teams.

Data Collection:

- Each year, law enforcement agencies in Utah report the total number of sworn law enforcement officers and civilians in their agency as of October 31 to the UCR Program.
- The UCR Program defines law enforcement officers as full-time, sworn personnel that possess full arrest powers, and carry a weapon. Their primary duties include responding to routine calls for police service, emergency situations, or crime scenes; performing routine patrol; rendering emergency services, enforcing criminal laws and traffic regulations; and investigating violations of criminal laws and traffic accidents. These employees' salaries are paid from law enforcement funds. In addition, correctional officers and police cadets are included in the officer counts only if they are sworn and possess full arrest powers.
- Civilian counts are inclusive of all full-time employees of the agency, i.e., dispatchers, clerks, and meter attendants. These employees' salaries are paid from law enforcement funds. Furthermore, correctional officers or jailers that have no police or arrest powers outside the jail are counted as civilians as long as their salaries are paid from the funds of the law enforcement agency.

Overview:

- In 2014, sworn officers accounted for 69.80% of all law enforcement personnel in Utah.
- The number of full-time law enforcement employees (civilian and sworn) per 1,000 inhabitants in Utah for 2014 was 2.42; the rate of sworn officers was 1.69 per 1,000. The UCR Program computes these rates by taking the number of employees, dividing by the population of agency's jurisdiction, and multiplying by 1,000. These numbers do not include the agencies that did not submit data in 2014.
- Female employees accounted for 55.75% of all full-time civilian law enforcement employees in 2014
- Males accounted for 90.67% of all full-time sworn law enforcement officers in 2014.
- As of October 31, 2014 there were 4,983 sworn law enforcement officers in Utah. Female officers made up 9.33% (465 officers) with male officers making up 90.67 % (4518) of the sworn law enforcement officers employed full-time in Utah.

	Agency	горинацон	Total Full Time Employees per 1,000	Total Full Time Law Enforcement Employees	Full Time Civilian Employees	Total
BEAVER COUNTY SHERIFF	5,57	_	13.44	27	48	75
MINERSVILLE	88		1.13	1	0	1
BEAVER COUNTY TOTALS	6,46	1	11.76	28	48	76
	15.20	0	F 26	26	FC	02
BOX ELDER COUNTY SHERIFF	15,30		5.36	26	56	82
BRIGHAM CITY PD	18,63		1.56	25	4	29
TREMONTON PD	8,06		1.49	10	2	12
GARLAND PD	2,42		1.65	4	0	4
MANTUA PD	69		1.44	1	0	1
WILLARD PD	1,77		1.13	2	0	2
PERRY PD	4,62		1.30	5	1	6
BOX ELDER COUNTY TOTALS	51,51	8	2.64	73	63	136
CACHE COUNTY SHERIFF	44,18	4	3.35	113	35	148
LOGAN PD	48,99		1.63	52	28	80
NORTH PARK PD	14,14		0.78	9	2	11
SMITHFIELD PD	11,01		0.91	9	1	10
UTAH STATE UNIVERSITY LOGAN		0	0.00	11	6	17
CACHE-RICH DRUG TASK FORCE		0	0.00	6	1	7
CACHE COUNTY TOTALS	118,34	-	2.31	200	73	273
CARBON COUNTY SHERIFF	6,91	5	6.94	41	7	48
PRICE PD	8,35	8	2.51	17	4	21
HELPER PD	2,14	4	2.80	6	0	6
WELLINGTON PD	1,64	1	0.00	0	0	0
EAST CARBON PD	1,60	2	2.50	4	0	4
UTAH STATE UNIVERSITY EASTERN PD		0	0.00	1	1	2
CARBON COUNTY TOTALS	20,66	0	3.92	69	12	81
	1 1 1	7	17.01	12	8	20
DAGGETT COUNTY SHERIFF	1,11	./	17.91	12	ŏ	20
DAVIS COUNTY SHERIFF	26,49	2	12.12	140	181	321
BOUNTIFUL PD	43,38	5	1.22	36	17	53
CLEARFIELD PD	30,48	4	1.31	27	13	40
LAYTON PD	72,23	1	1.50	78	30	108
CENTERVILLE PD	16,81	9	1.19	17	3	20
FARMINGTON PD	22,15	9	0.90	17	3	20
KAYSVILLE PD	29,49	4	0.88	24	2	26
NORTH SALT LAKE PD	19,19	3	1.25	20	4	24
SUNSET PD	5,14	9	1.55	8	0	8

Law Enforcement Officers Per Agency

Agency	Population	Total Full Time Employees per 1,000	Total Full Time Law Enforcement Employees	Full Time Civilian Employees	Total
WEST BOUNTIFUL PD	5,446	1.84	9	1	10
WOODS CROSS PD	11,097	1.44	14	2	16
CLINTON PD	21,104	0.81	16	1	17
SYRACUSE PD	26,639	0.71	17	2	19
DAVIS METRO NARCOTICS STRIKE FORCE	0	0.00	0	1	1
DAVIS COUNTY TOTALS	329,692	2.07	423	260	683
DUCHESNE COUNTY SHERIFF	13,603	4.34	20	39	59
ROOSEVELT PD	6,777	1.92	12	1	13
DUCHESNE COUNTY TOTALS	20,380	3.53	32	40	72
EMERY COUNTY SHERIFF	10,631	3.86	28	13	41
GARFIELD COUNTY SHERIFF	4,231	6.85	13	16	29
ESCALANTE PD	793	1.26	1	0	1
GARFIELD COUNTY TOTALS	5,024	5.97	14	16	30
GRAND COUNTY SHERIFF	4,289	7.46	19	13	32
MOAB PD	5,140	3.50	13	5	18
GRAND COUNTY TOTALS	9,429	5.30	32	18	50
IRON COUNTY SHERIFF	8,723	3.55	28	3	31
CEDAR CITY PD	29,483	1.49	34	10	44
PAROWAN PD	2,862	1.40	4	0	4
SOUTHERN UTAH UNIVERSITY PD	0	0.00	5	1	6
BRIAN HEAD MARSHAL	86	0.00	0	0	0
ENOCH PD	6,115	1.14	5	2	7
IRON COUNTY TOTALS	47,269	1.95	76	16	92
JUAB COUNTY SHERIFF	4,978	5.02	15	10	25
NEPHI PD	5,508	2.00	9	2	11
JUAB COUNTY TOTALS	10,486	3.43	24	12	36
KANE COUNTY SHERIFF	2,317	20.72	15	33	48
KANAB PD	4,463	1.57	6	1	7
BIG WATER MARSHALS OFFICE	474	2.11	1	0	1
KANE COUNTY TOTALS	7,254	7.72	22	34	56
MILLARD COUNTY SHERIFF	12,606	4.28	33	21	54
MORGAN COUNTY SHERIFF	10,608	1.23	11	2	13

2014	Crime In Utah Report		Law Enforcement Officers Per Agency						
		Agency	Population	Total Full Time Employees per 1,000	Total Full Time Law Enforcement Employees	Full Time Civilian Employees	Total		
PIUTE COU	INTY SHERIFF		1,484	2.02	3	0	3		
RICH COUN	NTY SHERIFF		2,293	4.36	4	6	10		
			227.262	1.00	420	140	500		
MURRAY P	OLICE DEPT OF GREATER SALT LAKE		337,263	1.69 1.68	420 68	149	569 82		
SALT LAKE			48,822 190,884	2.73	428	14 93	521		
SOUTH SAL			24,784	2.73	428 55	10	65		
SANDY PD			91,148	1.50	103	34	137		
WEST JORE			110,920	1.30	103	33	137		
	Y OF UTAH PD		0	0.00	32	77	109		
DRAPER PE			46,202	0.97	37	8	45		
SOUTH JOF			62,781	0.89	48	8	56		
BLUFFDALE			9,887	0.71		0	7		
ALTA MAR			390	20.51	4	4	8		
WEST VALL			134,495	1.75	191	44	235		
	CHOOL DISTRICT PD		0	0.00	101	7	233		
UT DPS UT			0	0.00	58	21	79		
	OOD HEIGHTS PD		34,166	1.38	38	9	47		
	COUNTY TOTALS	1	.,091,742	1.94	1,608	511	2,119		
0,121 2,112			.,	2.01	2,000		_)3		
SAN JUAN	COUNTY SHERIFF		9,584	3.65	15	20	35		
BLANDING	PD		3,668	1.36	5	0	5		
MONTICEL	LO PD		1,999	1.50	3	0	3		
SAN JUAN	COUNTY TOTALS		15,251	2.82	23	20	43		
SANPETE C	COUNTY SHERIFF		9,223	5.85	19	35	54		
CENTERFIE	LD PD		1,384	0.72	1	0	1		
EPHRAIM F	PD		6,463	0.00	0	0	0		
FAIRVIEW	PD		1,271	0.79	1	0	1		
FOUNTAIN	GREEN PD		1,088	0.00	0	0	0		
GUNNISON			3,291	0.00	0	0	0		
MORONI P			1,451	0.00	0	0	0		
MT. PLEAS			3,305	1.21	4	0	4		
SPRING CIT			1,001	0.00	0	0	0		
SNOW COL			0	0.00	2	0	2		
SANPETE C	COUNTY TOTALS		28,477	2.18	27	35	62		
			40						
	UNTY SHERIFF		10,761	6.69	41	31	72		
RICHFIELD			7,518	2.13	14	2	16		
SALINA PD			2,494	1.60	4	0	4		

Law Enforcement Officers Per Agency

Agency	Population	Total Full Time Employees per 1,000	Total Full Time Law Enforcement Employees	Full Time Civilian Employees	Total
SEVIER COUNTY TOTALS	20,773	4.43	59	33	92
SUMMIT COUNTY SHERIFF	29,058	3.30	59	37	96
KAMAS PD	1,989	1.01	2	0	2
PARK CITY PD	8,058	5.21	30	12	42
SUMMIT COUNTY TOTALS	39,105	3.58	91	49	140
TOOELE COUNTY SHERIFF	18,549	4.37	29	52	81
TOOELE PD	32,573	1.26	33	8	41
GRANTSVILLE PD	9,838	1.42	12	2	14
STOCKTON PD	638	1.57	1	0	1
TOOELE COUNTY TOTALS	61,598	2.22	75	62	137
UINTAH COUNTY SHERIFF	23,875	3.39	23	58	81
VERNAL PD	10,844	2.12	20	3	23
NAPLES PD	2,148	3.72	7	1	8
UINTAH COUNTY TOTALS	36,867	3.04	50	62	112
	45.220	11.20	200	221	F11
	45,238	11.30	280	231	511
AMERICAN FORK/CEDAR HILLS PD	38,413	1.09	35	7	42
LEHI PD	56,275	0.87	43	6	49
OREM DPS PAYSON PD	91,781	1.17 1.03	82 18	25 2	107 20
PLEASANT GROVE PD	19,331	0.92	26	2	34
PROVO PD	37,064 114,801	1.32	102	50	34 152
SPANISH FORK PD	37,527	0.91	30	50 4	34
SPRINGVILLE PD	31,464	1.21	27	11	38
LONE PEAK PD	27,587	0.87	27	4	24
SALEM PD	7,237	1.38	20	1	10
SANTAQUIN PD	10,106	1.09	10	1	10
BYU PD	0	0.00	30	13	43
LINDON PD	10,723	1.59	15	2	17
MAPLETON PD	9,071	0.99	8	1	9
UTAH VALLEY UNIVERSITY PD	0	0.00	9	2	11
UTAH COUNTY MAJOR CRIMES TASK FORCE	0	0.00	0	1	1
UTAH COUNTY ATTY - INVESTIGATIONS DIV	0	0.00	6	2	8
SARATOGA SPRINGS PD	24,356	0.94	20	3	23
UTAH COUNTY TOTALS	560,974	2.04	770	374	1,144
WASATCH COUNTY SHERIFF	14,115	2.90	25	16	41
HEBER CITY PD	13,599	1.54	16	5	21
WASATCH COUNTY TOTALS	27,714	2.24	41	21	62
WASHINGTON COUNTY SHERIFF	12,241	13.07	45	115	160

Law Enforcement Officers Per Agency

Agency	Population	Total Full Time Employees per 1,000	Total Full Time Law Enforcement Employees	Full Time Civilian Employees	Total
ST. GEORGE PD	78,505	1.75	101	36	137
HURRICANE PD	15,032	1.53	22	1	23
LA VERKIN PD	4,163	0.96	4	0	4
LEEDS PD	837	0.00	0	0	0
SPRINGDALE PD	548	9.12	4	1	5
WASHINGTON CITY PD	23,360	1.16	23	4	27
HILDALE PD	2,926	3.76	8	3	11
DIXIE STATE UNIVERSITY PD	0	0.00	0	0	0
SANTA CLARA IVINS PUBLIC SAFETY	14,336	1.05	13	2	15
WASHINGTON COUNTY TOTALS	151,948	2.51	220	162	382
WAYNE COUNTY SHERIFF	2,723	2.20	5	1	6
WEBER COUNTY SHERIFF	59,649	1.21	72	0	72
OGDEN PD	84,316	1.97	136	30	166
ROY PD	37,877	1.24	39	8	47
SOUTH OGDEN PD	16,852	1.48	22	3	25
NORTH OGDEN PD	18,172	1.10	17	3	20
RIVERDALE PD	8,592	2.56	19	3	22
WEBER STATE UNIVERSITY PD	0	0.00	11	1	12
HARRISVILLE PD	6,069	1.65	9	1	10
PLEASANT VIEW PD	8,948	1.01	8	1	9
WEBER COUNTY TOTALS	240,475	1.59	333	50	383
UT DNR - WILDLIFE RESOURCES	0	0.00	71	2	73
UT DNR - PARKS	0	0.00	57	1	58
UTAH HIGHWAY PATROL	0	0.00	469	131	600
STATE AGENCY TOTALS			597	134	731
STATE TOTALS	2,942,902	2.43	4,983	2,156	7,139

INCIDENT BASED REPORTING

The concept of Incident Based Reporting, also referred to as IBR or NIBRS, was developed by the FBI in the 1980s to provide more comprehensive data for the management of crime in our society. In an incident based reporting system, computer technology is used to collect more detailed information about the crimes that occur. The availability of detailed information, stored in a law enforcement agency's Records Management System data base, makes for a more comprehensive analysis of criminal activity.

The Utah Incident Based Reporting System was implemented in 1991; 75 Utah agencies submitted IBR data for this report. The data accepted by the Utah repository is also forwarded to the NIBRS (National Incident Based Reporting System) repository where the FBI uses it to depict criminal activity nationwide.

The data from the IBR system is not directly comparable to the data from the summary based reports. Information about each incident and arrest is collected for 22 offense categories comprised of 46 Group A offenses. All offenses that occur in a criminal episode are reported, not just the most serious. Only arrest data is collected for 10 Group B crimes. (As opposed to the "Hierarchy Rule" outlined on page 10.)

Summary Based Reporting mostly gathers information on the eight "Index Crimes" listed on page 9. IBR gathers the "index crimes" as well as the following information:

Group A Offenses				
Crimes Against Persons	Crimes Against Property	Crimes Against Society		
Murder	Robbery	Drug / Narcotic Violations		
Negligent Manslaughter	Burglary/Breaking & Entering	Drug Equipment Violations		
Forcible Rape	Larceny / Theft Offenses	Gambling Offenses		
Forcible Sodomy	Motor Vehicle Theft	Pornography		
Sexual Assault w/Object	Arson	Prostitution Offenses		
Forcible Fondling	Destruction of Property	Weapon Law Violations		
Aggravated Assault	Counterfeiting / Forgery			
Simple Assault	Fraud Offenses			
Intimidation	Embezzlement			
Kidnapping	Extortion / Blackmail			
Incest	Bribery			
Statutory Rape	Stolen Property Offenses			

Group B Arrests					
Offense					
Bad Checks	Nonviolent Family Offenses				
Curfew / Loitering / Vagrancy	Liquor Law Violations				
Disorderly Conduct	Peeping Tom				
DUI	Trespass of Real Property				
Drunkenness	All Other Offenses				

Incident Based Reporting - Acknowledgements

Converting to IBR takes a lot of planning, work, and patience. It also requires enough foresight to see the value of accurate, detailed crime data in understanding and managing this serious problem. BCI appreciates the following agencies which have made the commitment to participate in the NIBRS program:

BLUFFDALE PD BOUNTIFUL PD BRIGHAM CITY PD BYU PD CACHE-RICH DRUG TASK FORCE CARBON COUNTY SHERIFF **CENTERVILLE PD** CLEARFIELD PD CLINTON PD DAGGETT COUNTY SHERIFF DAVIS COUNTY SHERIFF DAVIS COUNTY TASK FORCE DRAPER PD DUCHESNE COUNTY SHERIFF **EMERY COUNTY SHERIFF** FARMINGTON PD **GRANTSVILLE PD** HEBER CITY PD HELPER PD HURRICANE PD **KANAB PD** KANE COUNTY SHERIFF **KAYSVILLE PD** LAYTON PD LINDON PD LOGAN PD MILLARD COUNTY SHERIFF MOAB PD MORGAN COUNTY SHERIFF MURRAY PD NAPLES PD NORTH OGDEN PD NORTH SALT LAKE PD OGDEN PD PERRY PD PLEASANT GROVE PD PRICE PD

PROVO PD **RIVERDALE PD** ROOSEVELT PD ROY PD SALT LAKE CITY PD SANDY PD SANTA CLARA IVINS PUBLIC SAFETY SARATOGA SPRINGS PD SOUTH JORDAN PD SOUTH OGDEN PD SOUTH SALT LAKE PD SOUTHERN UTAH UNIVERSITY PD SPANISH FORK PD ST. GEORGE PD SUNSET PD SYRACUSE PD **TOOELE COUNTY SHERIFF** TOOELE PD TREMONTON PD UTAH HIGHWAY PATROL **UINTAH COUNTY SHERIFF** UNIFIED POLICE DEPT OF GREATER SALT LAKE **UT DNR - PARKS UT DNR - WILDLIFE RESOURCES** UT DPS UTA SECTION UTAH COUNTY SHERIFF UTAH STATE UNIVERSITY LOGAN VERNAL PD WASATCH COUNTY SHERIFF WASHINGTON CITY PD WASHINGTON COUNTY SHERIFF WAYNE COUNTY SHERIFF WEBER COUNTY SHERIFF WEST BOUNTIFUL PD WEST JORDAN PD WEST VALLEY PD WILLARD PD WOODS CROSS PD

Crimes Against Persons

In this table certain categories of crimes against people are grouped together. The following indicates what offenses are counted for that category (see glossary for definitions of the offenses):

- Assault Offenses: Counts the victims of aggravated assault and simple assault.
- Sex Offenses (Forcible): Counts the victims of forcible rape, forcible sodomy, sexual assault with an object and forcible fondling.
- Sex Offenses (Non Forcible): Counts the victims of incest and statutory rape.
- Criminal incidents reported by the Utah Transit Authority PD, Utah State Parks, Utah Wildlife Resources and Utah Highway Patrol may have occurred anywhere in the state where the agencies have jurisdiction.

Crimes Against Persons								
Agency	Kidnapping/Abduction	Sex Offenses – Non- forcible	Assault Offenses	Sex Offenses - Forcible	Homicide Offenses	Crimes Against Persons		
BLUFFDALE PD	0	0	18	5	0	23		
BOUNTIFUL PD	11	4	268	31	0	314		
BRIGHAM CITY PD	5	1	202	25	0	233		
BYU PD	0	0	23	17	0	40		
CACHE-RICH DRUG TASK FORCE	0	0	0	0	0	0		
CARBON COUNTY SHERIFF	1	0	31	12	0	44		
CENTERVILLE PD	2	6	65	43	0	116		
CLEARFIELD PD	1	0	211	78	1	291		
CLINTON PD	0	1	63	9	0	73		
DAGGETT COUNTY SHERIFF	0	0	2	0	0	2		
DAVIS COUNTY SHERIFF	2	4	113	23	0	142		
DAVIS COUNTY TASK FORCE	0	0	0	0	0	0		
DRAPER PD	6	2	318	62	1	389		
DUCHESNE COUNTY SHERIFF	2	18	66	30	0	116		
EMERY COUNTY SHERIFF	1	1	52	12	0	66		
FARMINGTON PD	7	3	68	27	0	105		
GRANTSVILLE PD	2	0	73	16	0	91		
HEBER CITY PD	3	0	16	13	0	32		
HELPER PD	0	1	18	0	0	19		
HURRICANE PD	8	6	155	11	0	180		
KANAB PD	0	0	20	2	0	22		

Crimes Against Persons												
Agency	Kidnapping/Abduction	Sex Offenses – Non- forcible	Assault Offenses	Sex Offenses - Forcible	Homicide Offenses	Crimes Against Persons						
KANE COUNTY SHERIFF	0	1	11	6	0	18						
KAYSVILLE PD	2	2	79	33	0	116						
LAYTON PD	3	10	571	78	1	663						
LINDON PD	0	0	34	7	1	42						
LOGAN PD	0	0	190	55	2	247						
MILLARD COUNTY SHERIFF	0	1	91	10	0	102						
MOAB PD	5	0	74	3	0	82						
MORGAN COUNTY SHERIFF	0	1	6	2	0	9						
MURRAY PD	5	0	512	91	1	609						
NAPLES PD	0	0	17	6	0	23						
NORTH OGDEN PD	0	0	44	14	0	58						
NORTH SALT LAKE PD	6	0	110	14	0	130						
OGDEN PD	60	4	2,062	201	4	2,331						
PERRY PD	0	0	19	0	0	19						
PLEASANT GROVE PD	2	3	65	26	6	102						
PRICE PD	3	2	43	8	1	57						
PROVO PD	29	40	551	222	1	843						
RIVERDALE PD	7	2	120	16	0	145						
ROOSEVELT PD	8	7	237	44	0	296						
ROY PD	30	4	294	58	2	388						
SALT LAKE CITY PD	89	22	4,453	326	7	4,897						
SANDY PD	15	4	655	82	2	758						
SANTA CLARA IVINS PUBLIC SAFETY	0	3	60	8	0	71						
SARATOGA SPRINGS PD	0	2	56	15	0	73						
SOUTH JORDAN PD	1	0	342	48	0	391						
SOUTH OGDEN PD	9	0	99	21	0	129						
SOUTH SALT LAKE PD	7	4	695	66	2	774						
SOUTHERN UTAH UNIVERSITY PD	0	0	2	0	0	2						
SPANISH FORK PD	0	3	54	21	4	82						
ST. GEORGE PD	41	7	567	70	0	685						
SUNSET PD	0	0	54	2	0	56						
SYRACUSE PD	3	1	84	15	2	105						
TOOELE COUNTY SHERIFF	6	0	80	23	2	110						
TOOELE PD	30	13	485	78	1	607						

Crimes Against Persons												
Agency	Kidnapping/Abduction	Sex Offenses – Non- forcible	Assault Offenses	Sex Offenses - Forcible	Homicide Offenses	Crimes Against Persons						
TREMONTON PD	2	0	119	14	0	135						
UTAH HIGHWAY PATROL	6	0	96	8	0	110						
UINTAH COUNTY SHERIFF	1	11	137	31	1	181						
UNIFIED POLICE DEPT OF GREATER SALT LAKE	23	7	2,796	310	5	3,141						
UT DNR - PARKS	0	0	11	0	0	11						
UT DNR - WILDLIFE RESOURCES	0	0	5	0	0	5						
UT DPS UTA SECTION	0	0	134	6	0	140						
UTAH COUNTY SHERIFF	3	10	106	43	1	163						
UTAH STATE UNIVERSITY LOGAN	0	0	7	2	0	9						
VERNAL PD	0	4	133	40	0	177						
WASATCH COUNTY SHERIFF	2	0	55	26	0	83						
WASHINGTON CITY PD	5	10	133	20	0	168						
WASHINGTON COUNTY SHERIFF	5	4	117	11	2	139						
WAYNE COUNTY SHERIFF	0	0	4	0	0	4						
WEBER COUNTY SHERIFF	3	5	245	55	0	308						
WEST BOUNTIFUL PD	0	0	33	6	0	39						
WEST JORDAN PD	44	4	794	68	0	910						
WEST VALLEY PD ¥	109	18	2,050	241	1	2,419						
WILLARD PD	0	0	8	1	0	9						
WOODS CROSS PD	2	0	49	10	0	61						
CRIMES AGAINST PERSONS TOTAL	617	256	21,630	2,977	52	25,532						

* Crimes reported by this agency may have occurred in either Cache or Rich counties.

¥ Due to problems with data collection processes discrepancies in numbers are present.

Since only 75 of the reporting agencies submit IBR data, IBR statistics reflect only crimes reported by those jurisdictions. They do not reflect statewide data. For a list of all agencies that submit IBR data, see page 65.

Crimes Against Property

Criminal incidents reported by the Utah Transit Authority PD, Utah State Parks, Utah Wildlife Resources and Utah Highway Patrol may have occurred anywhere in the state where the agencies have jurisdiction.

				Cr	imes Agair	nst Prop	perty						
Agency	Arson	Bribery	Burglary/Breaking & Entering	Counterfeiting/Forgery	Destruction/Damage/ Vandalism of Property	Embezzlement	Extortion/Blackmail	Fraud Offenses	Larceny/Theft Offenses	Motor Vehicle Theft	Robbery	Stolen Property Offenses	Crimes Against Property
BLUFFDALE PD	0	0	36	1	61	0	0	6	90	13	0	1	208
BOUNTIFUL PD	3	0	116	26	361	0	1	170	717	46	2	17	1,459
BRIGHAM CITY PD	3	0	77	20	238	1	0	63	388	25	1	7	823
BYU PD	0	0	3	0	42	0	0	7	203	1	0	0	256
CACHE-RICH DRUG TASK FORCE *	0	0	0	0	0	0	0	0	0	0	0	0	0
CARBON COUNTY SHERIFF	0	0	33	0	68	0	1	10	98	3	0	2	215
CENTERVILLE PD	3	0	68	63	188	0	0	298	485	11	5	11	1,132
CLEARFIELD PD	7	0	100	22	314	3	0	71	527	29	8	2	1,083
CLINTON PD	1	0	25	6	57	0	0	38	196	11	1	3	338
DAGGETT COUNTY SHERIFF	0	0	3	0	2	0	0	1	5	0	0	0	11
DAVIS COUNTY SHERIFF	0	0	34	4	101	0	0	51	156	14	0	7	367
DAVIS COUNTY TASK FORCE	0	0	0	11	0	0	0	57	0	0	0	0	68
DRAPER PD	5	0	161	60	372	3	1	240	921	56	8	34	1,861
DUCHESNE COUNTY SHERIFF	0	0	40	6	102	0	0	27	192	21	0	3	391
EMERY COUNTY SHERIFF	0	0	19	1	26	0	0	11	93	5	0	4	159
FARMINGTON PD	2	0	33	10	124	0	0	72	239	16	1	7	504
GRANTSVILLE PD	2	0	26	8	30	0	0	25	29	11	2	4	137
HEBER CITY PD	1	0	19	4	36	1	0	0	102	3	1	0	167
HELPER PD	1	0	18	2	17	0	0	0	38	1	0	4	81
HURRICANE PD	1	0	27	20	77	0	0	13	168	11	1	8	326
KANAB PD	0	0	5	3	1	2	0	4	37	4	0	0	56
KANE COUNTY SHERIFF	0	0	4	0	1	0	0	3	7	1	0	0	16
KAYSVILLE PD	1	0	35	5	107	0	0	30	150	15	2	1	346
LAYTON PD	5	0	178	51	508	11	0	192	1,274	69	11	11	2,310
LINDON PD	0	0	23	8	51	1	0	29	194	7	2	6	321
LOGAN PD	2	0	124	18	437	0	0	116	789	19	4	1	1,510
MILLARD COUNTY SHERIFF	0	0	33	5	53	0	0	2	208	6	0	4	311
MOAB PD	1	0	15	4	67	1	0	18	149	7	0	3	265
MORGAN COUNTY SHERIFF	0	0	1	0	25	0	0	2	10	1	0	0	39

IBR Crimes Against Property

Crimes Against Property													
Agency	Arson	Bribery	Burglary/Breaking & Entering	Counterfeiting/Forgery	Destruction/Damage/ Vandalism of Property	Embezzlement	Extortion/Blackmail	Fraud Offenses	Larceny/Theft Offenses	Motor Vehicle Theft	Robbery	Stolen Property Offenses	Crimes Against Property
MURRAY PD	1	0	299	72	919	2	0	242	2,025	256	55	0	3,871
NAPLES PD	2	0	7	0	14	0	0	7	19	4	0	0	53
NORTH OGDEN PD	4	0	27	2	121	0	0	31	161	13	0	3	362
NORTH SALT LAKE PD	3	0	80	3	218	0	0	75	400	54	0	11	844
OGDEN PD	14	0	556	111	1,848	2	0	401	3,203	311	114	52	6,612
PERRY PD	1	0	7	2	22	0	0	9	69	1	0	3	114
PLEASANT GROVE PD	0	0	37	15	98	0	0	33	227	13	0	4	427
PRICE PD	0	0	88	17	89	0	0	30	352	8	0	9	593
PROVO PD	6	0	213	44	882	1	1	240	1,923	116	19	64	3,509
RIVERDALE PD	1	0	22	10	118	0	0	58	435	13	4	7	668
ROOSEVELT PD	0	0	39	10	115	0	0	50	233	19	1	5	472
ROY PD	3	0	106	17	317	0	0	114	647	44	2	31	1,281
SALT LAKE CITY PD	58	0	1,716	532	3,589	15	9	1,522	13,163	1,786	447	341	23,178
SANDY PD	7	0	429	114	718	6	2	406	2,004	169	37	61	3,953
SANTA CLARA IVINS PUBLIC SAFETY	0	0	23	1	52	0	0	17	64	7	1	2	167
SARATOGA SPRINGS PD	0	0	18	1	75	0	0	24	160	8	0	3	289
SOUTH JORDAN PD	1	0	151	27	386	2	2	191	1,162	73	19	9	2,023
SOUTH OGDEN PD	0	0	53	18	130	2	0	72	233	22	4	6	540
SOUTH SALT LAKE PD	2	2	229	61	725	3	1	207	1,223	287	44	44	2,828
SOUTHERN UTAH UNIVERSITY PD	0	0	1	0	9	0	0	0	18	0	0	0	28
SPANISH FORK PD	1	0	74	6	203	0	0	84	404	16	1	2	791
ST. GEORGE PD	5	0	313	63	1,018	4	1	242	1,547	107	19	36	3,355
SUNSET PD	0	0	10	0	33	0	0	25	87	5	0	0	160
SYRACUSE PD	3	0	26	5	135	0	0	84	240	5	1	3	502
TOOELE COUNTY SHERIFF	7	0	68	8	10	0	1	58	77	19	2	7	257
TOOELE PD	15	0	204	48	458	0	0	175	1,016	97	20	3	2,036
TREMONTON PD	1	0	45	5	86	1	1	45	188	9	0	1	382
UHP HQ - SALT LAKE	1	0	3	11	35	0	0	53	144	27	3	99	376
UINTAH COUNTY SHERIFF	1	0	51	4	126	0	0	39	177	12	2	1	413
UNIFIED POLICE DEPT OF GREATER SALT LAKE	22	0	1,627	444	3,315	5	2	1,712	8,487	1,297	182	340	17,433
UT DNR - PARKS	0	0	1	0	11	0	0	3	27	2	0	11	55
UT DNR - WILDLIFE RESOURCES	0	0	1	0	14	0	0	1	14	0	0	6	36
UT DPS UTA SECTION	2	0	4	3	99	0	0	5	2,381	34	10	9	2,547

IBR Crimes Against Property

Crimes Against Property													
Agency	Arson	Bribery	Burglary/Breaking & Entering	Counterfeiting/Forgery	Destruction/Damage/ Vandalism of Property	Embezzlement	Extortion/Blackmail	Fraud Offenses	Larceny/Theft Offenses	Motor Vehicle Theft	Robbery	Stolen Property Offenses	Crimes Against Property
UTAH COUNTY SHERIFF	1	0	39	4	128	0	0	50	202	20	0	9	453
UTAH STATE UNIVERSITY LOGAN	0	0	4	0	38	0	0	7	81	0	0	0	130
VERNAL PD	1	0	30	17	105	0	0	50	450	12	4	0	669
WASATCH COUNTY SHERIFF	1	0	29	2	95	0	0	6	98	6	0	3	240
WASHINGTON CITY PD	2	0	57	25	139	1	0	75	436	17	4	21	777
WASHINGTON COUNTY SHERIFF	0	0	32	6	89	0	0	16	94	4	3	11	255
WAYNE COUNTY SHERIFF	0	0	3	1	1	0	0	0	6	0	0	1	12
WEBER COUNTY SHERIFF	2	0	165	12	354	1	0	154	597	49	2	9	1,345
WEST BOUNTIFUL PD	0	0	9	5	57	0	0	17	117	1	0	5	211
WEST JORDAN PD	3	0	294	131	1,198	4	0	246	1,717	197	39	36	3,865
WEST VALLEY PD	11	0	853	314	1,654	33	1	866	4,414	848	132	278	9,404
WILLARD PD	1	0	8	0	12	0	0	3	14	6	0	1	45
WOODS CROSS PD	2	0	24	4	71	1	0	37	114	15	2	6	276
CRIMES AGAINST PROPERTY TOTALS	223	2	9,331	2,533	23,395	106	24	9,338	58,315	6,415	1,222	1,693	112,597

* Crimes reported by this agency may have occurred in either Cache or Rich counties.

¥ Due to problems with data collection processes discrepancies in numbers are present.

Since only 75 of the reporting agencies submit IBR data, IBR statistics reflect only crimes reported by those jurisdictions. They do not reflect statewide data. For a list of all agencies that submit IBR data, see page 65.

Crimes Against Society and IBR Totals

Criminal incidents reported by the Utah Transit Authority PD, Utah State Parks, Utah Wildlife Resources and Utah Highway Patrol may have occurred anywhere in the state where the agencies have jurisdiction.

	Crime	s Again	st Socie	ety				
Agency	Drug/Narcotic Offenses	Gambling Offenses	Pornography/ Obscene Material	Prostitution Offenses	Weapon Law Violations	Total Crimes Against Society		Total IBR Offenses
BLUFFDALE PD	101	0	0	0	0	101	3	32
BOUNTIFUL PD	325	19	0	2	0	346	2,1	19
BRIGHAM CITY PD	126	23	0	2	0	151	1,2	07
BYU PD	5	1	0	0	0	6	3	02
CACHE-RICH DRUG TASK FORCE	185	10	0	0	0	195	1	.95
CARBON COUNTY SHERIFF	43	7	0	0	0	50	3	09
CENTERVILLE PD	182	1	0	0	0	183	1,4	31
CLEARFIELD PD	274	19	0	15	0	308	1,6	82
CLINTON PD	116	2	0	1	0	119	5	30
DAGGETT COUNTY SHERIFF	1	1	0	0	0	2		15
DAVIS COUNTY SHERIFF	347	18	0	7	0	372	8	81
DAVIS COUNTY TASK FORCE	104	5	0	0	0	109		.77
DRAPER PD	266	27	0	6	0	299	2,5	49
DUCHESNE COUNTY SHERIFF	125	21	0	2	0	148	6	55
EMERY COUNTY SHERIFF	74	9	0	2	0	85	3	10
FARMINGTON PD	95	9	0	2	0	106	7	15
GRANTSVILLE PD	112	6	0	3	0	121	3	49
HEBER CITY PD	28	0	0	2	0	30	2	29
HELPER PD	50	2	0	0	0	52	1	.52
HURRICANE PD	120	29	0	1	0	150	6	56
KANAB PD	10	0	0	0	0	10		88
KANE COUNTY SHERIFF	26	2	0	0	0	28		62
KAYSVILLE PD	126	7	0	6	0	139	6	01

IBR Crimes Against Society & Totals

	Crime	s Again	st Socie	ety			
Agency	Drug/Narcotic Offenses	Gambling Offenses	Pornography/ Obscene Material	Prostitution Offenses	Weapon Law Violations	Total Crimes Against Society	Total IBR Offenses
LAYTON PD	505	41	1	13	0	560	3,533
LINDON PD	87	11	0	0	0	98	461
LOGAN PD	263	34	2	6	0	305	2,061
MILLARD COUNTY SHERIFF MOAB PD	79 79	6	0	1	0	86 79	499 426
	79	0	0	0	0	79	420
MORGAN COUNTY SHERIFF	9	1	0	0	0	10	58
MURRAY PD	444	40	0	7	0	491	4,971
NAPLES PD	71	8	0	0	0	79	155
NORTH OGDEN PD	39	7	0	2	0	48	468
NORTH SALT LAKE PD	74	4	0	0	0	78	1,052
OGDEN PD	1,727	153	5	4	1	1,890	10,833
PERRY PD	33	3	0	0	0	36	169
PLEASANT GROVE PD	268	13	1	0	0	282	806
PRICE PD	292	17	0	5	0	314	964
PROVO PD	681	83	1	0	0	765	5,117
RIVERDALE PD	204	7	4	2	1	218	1,031
ROOSEVELT PD	245	8	0	0	0	253	1,021
ROY PD	149	25	1	4	0	179	1,848
SALT LAKE CITY PD	4,636	416	159	11	0	5,222	33,297
SANDY PD	689	38	6	5	0	738	5,449
SANTA CLARA IVINS PUBLIC SAFETY	136	2	0	0	0	138	376
SARATOGA SPRINGS PD	150	11	0	0	0	161	523
SOUTH JORDAN PD	225	8	0	3	0	236	2,650
SOUTH OGDEN PD	153	6	0	2	0	161	830
SOUTH SALT LAKE PD	891	56	5	2	0	954	4,556
SOUTHERN UTAH UNIVERSITY PD	4	0	0	0	0	4	34
SPANISH FORK PD	86	6	0	0	0	92	962
ST. GEORGE PD	749	54	14	7	0	824	4,864
SUNSET PD	47	0	0	0	0	47	263
SYRACUSE PD	72	2	0	7	0	81	687

IBR Crimes Against Society & Totals

	Crime	s Again	st Socie	ty			
Agency	Drug/Narcotic Offenses	Gambling Offenses	Pornography/ Obscene Material	Prostitution Offenses	Weapon Law Violations	Total Crimes Against Society	Total IBR Offenses
TOOELE COUNTY SHERIFF	215	20	0	3	0	238	605
TOOELE PD	285	40	0	15	0	340	2,983
TREMONTON PD	55	3	0	0	1	59	576
UTAH HIGHWAY PATROL	4,269	36	0	0	0	4,305	4,797
UINTAH COUNTY SHERIFF	338	32	0	5	0	375	970
UNIFIED POLICE DEPT OF GREATER SALT LAKE	2,700	228	37	9	0	2,974	23,549
UT DNR - PARKS	101	11	0	0	0	112	178
UT DNR - WILDLIFE RESOURCES	37	61	0	0	0	98	139
UT DPS UTA SECTION	427	5	0	0	0	432	3,119
UTAH COUNTY SHERIFF	796	124	1	0	0	921	1,537
UTAH STATE UNIVERSITY LOGAN	24	0	0	0	0	24	163
VERNAL PD	432	22	2	12	0	468	1,314
WASATCH COUNTY SHERIFF	264	7	0	1	0	272	595
WASHINGTON CITY PD	313	22	0	1	0	336	1,281
WASHINGTON COUNTY SHERIFF	184	16	0	1	0	201	595
WAYNE COUNTY SHERIFF	4	0	0	0	0	4	20
WEBER COUNTY SHERIFF	164	20	1	18	0	203	1,856
WEST BOUNTIFUL PD	71	2	0	0	0	73	323
WEST JORDAN PD	780	85	0	12	0	877	5,652
WEST VALLEY PD ¥	2,253	242	2	15	0	2,512	14,335
WILLARD PD	7	0	0	0	0	7	61
WOODS CROSS PD	60	5	0	0	0	65	402
CRIMES AGAINST SOCIETY TOTAL	29,707	2,259	242	224	3	32,435	170,564

*Crimes reported by this agency may have occurred in either Cache or Rich counties.

¥ Due to problems with data collection processes discrepancies in numbers are present.

IBR Domestic Violence Analysis

The relationship shown in the table indicates the victim's relationship to the offender(s). i.e., "Spouse" indicates that the victim in the incident was the spouse of the offender.

	Domestic Violence Victim and Weapon Analysis																	
Relationship of Victim to Offender	Firearm	Handgun	Rifle	Shotgun	Other Firearm	Knife/Cutting Instrument	Blunt Object	Motor Vehicle	Personal Weapons	Poison	Explosives	Fire/Incendiary Device	Drugs/Narcotics/Slee ping Pills	Asphyxiation	Other	Unknown	None	Total
Boy/Girl Friend	9	35	3	5	3	108	41	24	3,011	0	0	0	0	2	307	21	182	3,751
Child	3	32	3	1	3	40	14	12	1,348	0	0	0	3	0	473	24	240	2,196
Child of Boy/Girl Friend	0	3	0	3	0	3	0	2	176	0	0	0	0	0	14	2	29	232
Common-Law Spouse	0	2	0	0	0	7	2	1	90	0	0	0	0	2	14	0	17	135
Ex-Spouse	2	4	1	1	0	6	4	4	127	0	0	0	1	0	11	2	33	196
Grandchild	0	0	0	4	0	0	1	0	73	0	0	0	0	0	15	8	19	120
Grandparent	0	1	0	0	0	7	3	0	55	0	0	0	0	0	2	0	5	73
Homosexual Relationship	0	0	0	0	0	5	3	2	96	0	0	0	0	0	18	0	9	133
In-Law	1	2	1	0	1	9	8	1	166	0	0	0	0	0	34	4	14	241
Other Family	5	11	1	6	0	38	23	3	792	0	0	0	9	0	51	13	93	1,045
Parent	1	12	2	3	2	71	17	3	719	0	0	0	0	0	72	3	39	944
Sibling	2	9	0	6	1	59	12	0	871	0	0	0	0	0	91	10	85	1,146
Spouse	12	24	3	2	1	73	17	16	1797	0	0	0	2	0	189	14	99	2,249
Stepchild	0	1	0	0	0	5	6	0	170	0	0	0	0	0	52	6	31	271
Stepparent	0	1	0	0	0	5	5	0	78	0	0	0	0	0	6	0	9	104
Stepsibling	0	0	0	0	0	4	0	0	38	0	0	0	0	0	4	4	10	60
Victim/Offender Relationships	35	137	14	31	11	440	156	68	9,607	0	0	0	15	4	1,353	111	914	12 <i>,</i> 896

"Victim" – indicates relationship of the victim to the offender, i.e., "Child" indicates the victim was the child of the offender.

** "Other family member" includes foster child.

Domestic Violence Victim Injuries													
Victim Relationship to Offender	Apparent Broken Bones	Apparent Minor Injury	Loss of Teeth	None	Other Major Injury	Possible Internal Injury	Severe Laceration	Unconsciousness	Total				
Boyfriend/Girlfriend	18	2,260	1	1,372	102	20	28	30	3,831				
Child	1	579	0	1,341	29	7	4	2	1,963				
Child of Boyfriend/Girlfriend	1	75	1	117	3	3	2	1	203				
Common-Law Spouse	1	92	0	39	1	1	3	2	139				
Ex-Spouse	0	96	0	104	5	3	1	2	211				
Grandchild	0	21	0	90	5	1	0	0	117				
Grandparent	0	39	0	28	1	0	0	0	68				
Homosexual Relationship	0	88	0	43	4	0	1	1	137				
In-Law	2	125	2	109	5	0	4	3	250				
Other Family Member	0	391	0	596	15	4	8	3	1,017				
Parent	1	466	2	430	17	3	12	0	931				
Sibling	4	530	2	567	24	5	7	1	1,140				
Spouse	4	1,384	0	851	40	10	18	9	2,316				
Stepchild	0	90	0	166	2	0	2	2	262				
Stepparent	0	48	0	52	2	0	1	0	103				
Stepsibling	0	13	0	46	0	0	0	0	59				
Total	32	6,297	8	5,951	255	57	91	56	12,747				

"Victim" – indicates relationship of the victim to the offender, i.e., "Child" indicates the victim was the child of the offender.

** "Other family member" includes foster child.

Offenses Committed Against Family Members													
Victim Relationship to the Offender	Aggravated Assault	Forcible Fondling	Forcible Rape	Forcible Sodomy	Intimidation	Kidnapping/Abduction	Murder & Non-Negligent Manslaughter	Negligent Manslaughter	Sexual Assault with an Object	Simple Assault	Total		
Boy/Girlfriend	375	101	113	16	340	167	2	1	9	2,821	3,945		
Child	110	234	21	33	337	67	11	1	4	1,401	2,219		
Child of Boy/Girlfriend	14	31	4	9	52	3	1	0	0	128	242		
Common-Law Spouse	13	0	2	0	12	4	0	0	1	107	139		
Ex-Spouse	21	3	4	0	119	39	0	0	0	123	309		
Grandchild	3	53	9	5	11	6	0	0	0	40	127		
Grandparent	11	0	1	0	4	0	0	0	0	54	70		
Homosexual Relationship	16	1	0	1	2	3	1	0	0	107	131		
In-Law	24	5	1	2	57	3	1	0	1	190	284		
Other Family Member	77	188	29	22	127	7	1	0	6	614	1,071		
Parent	120	0	0	0	82	12	2	0	0	739	955		
Sibling	103	192	13	34	77	4	0	1	11	737	1,172		
Spouse	194	3	26	3	145	99	5	0	6	1,843	2,324		
Stepchild	11	61	31	9	35	1	0	0	1	131	280		
Stepparent	11	4	1	0	14	0	0	0	0	80	110		
Stepsibling	4	29	2	8	4	0	0	0	3	11	61		
Total	1,107	905	257	142	1,418	415	24	3	42	9,126	13,439		

"Victim" – indicates relationship of the victim to the offender, i.e., "Child" indicates the victim was the child of the offender.

** "Other family member" includes foster child.

Group B Arrest Breakdown

Agency	Bad Checks	Curfew/Loitering /Vagrancy	Disorderly Conduct	DUI	Drunkenness	Family Non Violent Offenses	Liquor Law Violations	Peeping Tom	Runaways	Trespass	All Other	Grand Total
BLUFFDALE PD	1	2	5	18	1	1	28	0	0	1	67	124
BOUNTIFUL PD	0	2	25	61	18	2	16	1	0	10	261	396
BRIGHAM CITY PD	0	6	18	19	15	2	20	0	1	5	238	324
BYU PD	1	0	6	0	1	0	0	0	0	14	4	26
CACHE-RICH DRUG TASK FORCE	0	0	0	0	0	0	2	0	0	0	3	5
CARBON COUNTY SHERIFF	0	0	2	6	0	15	1	0	0	2	0	26
CENTERVILLE PD	0	6	2	37	0	3	19	0	0	2	239	308
CLEARFIELD PD	0	23	62	55	17	27	51	0	0	34	124	393
CLINTON PD	0	13	23	10	7	1	31	0	0	1	28	114
DAGGETT COUNTY SHERIFF	0	0	3	5	0	2	2	0	0	0	15	27
DAVIS COUNTY SHERIFF	0	1	9	84	12	2	45	1	0	18	240	412
DRAPER PD	1	7	23	52	30	16	45	1	1	16	72	264
DUCHESNE COUNTY SHERIFF	0	5	33	16	23	17	11	0	0	4	195	304
EMERY COUNTY SHERIFF	0	0	3	21	5	2	8	0	0	0	101	140
FARMINGTON PD	0	2	18	23	13	1	10	0	0	6	102	175
GRANTSVILLE PD	0	8	31	14	0	0	8	0	0	4	283	348
HEBER CITY PD	0	0	15	40	13	1	33	0	0	4	177	283
HELPER PD	0	0	24	12	0	4	2	0	0	0	0	42
HURRICANE PD	0	26	18	25	11	0	31	0	0	14	180	305
KANAB PD	0	2	5	5	3	0	3	0	0	3	12	33
KANE COUNTY SHERIFF	1	0	7	8	6	0	7	0	0	0	10	39
KAYSVILLE PD	2	4	17	15	5	3	7	0	0	10	70	133
LAYTON PD	6	55	79	94	57	14	24	0	0	57	135	521
LINDON PD	3	1	8	15	3	1	4	0	0	5	117	157
LOGAN PD	4	98	72	57	69	11	140	0	0	91	541	1,083
MILLARD COUNTY SHERIFF	0	0	13	14	7	0	17	1	0	1	14	67
MOAB PD	0	5	14	54	0	1	9	0	0	4	137	224
MORGAN COUNTY SHERIFF	0	0	0	2	0	0	2	0	0	0	11	15
MURRAY PD	0	0	40	84	68	36	23	0	0	63	179	493
NAPLES PD	0	0	5	14	0	2	21	0	3	2	210	257
NORTH OGDEN PD	0	0	4	8	0	12	3	0	0	4	41	72
NORTH SALT LAKE PD	0	11	8	15	12	0	6	0	0	9	93	154
OGDEN PD	1	229	117	139	496	51	65	0	0	0	1,240	2,338

Utah Department of Public Safety – Bureau of Criminal Identification Updated 10/31/2016

Utah Department of Public Safety – Bureau of Criminal Identification Updated 10/31/2016

2014 Crime In												
Agency	Bad Checks	Curfew/Loitering /Vagrancy	Disorderly Conduct	DUI	Drunkenness	Family Non Violent Offenses	Liquor Law Violations	Peeping Tom	Runaways	Trespass	All Other	Grand Total
PERRY PD	0	3	3	7	0	0	8	0	1	4	50	76
PLEASANT GROVE PD	0	0	23	60	15	4	60	0	0	11	209	382
PRICE PD	1	0	65	22	0	41	7	0	0	10	0	146
PROVO PD	2	0	88	98	54	20	64	0	0	130	128	584
RIVERDALE PD	0	0	5	17	0	2	1	0	0	2	142	169
ROOSEVELT PD	0	73	76	50	21	6	11	0	5	11	234	487
ROY PD	0	2	5	51	0	2	8	0	0	5	203	276
SALT LAKE CITY PD	1	4	472	648	1,089	103	967	1	0	2,457	4,317	10,059
SANDY PD	5	0	35	762	33	40	32	1	0	50	158	1,116
SANTA CLARA IVINS PUBLIC SAFETY	1	1	5	18	7	0	29	0	0	7	71	139
SARATOGA SPRINGS PD	0	1	11	28	2	3	63	0	0	14	127	249
SOUTH JORDAN PD	0	1	18	52	4	15	19	0	0	0	57	166
SOUTH OGDEN PD	1	0	8	18	0	3	2	0	0	3	280	315
SOUTH SALT LAKE PD	0	2	26	136	73	15	46	0	0	26	376	700
SOUTHERN UTAH UNIVERSITY PD	0	0	1	1	5	0	6	0	0	0	0	13
SPANISH FORK PD	4	0	40	25	20	11	46	0	0	21	376	543
ST. GEORGE PD	0	49	48	88	145	4	251	0	0	64	629	1,278
SUNSET PD	0	0	0	3	0	0	0	0	0	0	0	3
SYRACUSE PD	0	2	10	11	2	0	28	0	0	6	258	317
TOOELE COUNTY SHERIFF	1	5	21	60	20	7	20	0	0	13	273	420
TOOELE PD	4	1	47	99	27	9	21	0	0	31	509	748
TREMONTON PD	8	5	12	8	6	1	6	0	0	3	71	120
UTAH HIGHWAY PATROL	0	0	17	2,228	21	5	186	0	2	1	2,278	4,738
UINTAH COUNTY SHERIFF	0	27	30	59	0	12	153	0	18	24	845	1,168
UNIFIED POLICE DEPT OF GREATER SALT LAKE	1	10	174	259	319	104	278	0	0	230	1,885	3,260
UT DNR - PARKS	0	0	9	22	0	0	35	0	0	0	31	97
UT DNR - WILDLIFE RESOURCES	0	0	1	6	0	1	2	0	0	4	59	73
UT DPS UTA SECTION	0	0	39	3	294	3	7	0	3	1,074	317	1,740
UTAH COUNTY SHERIFF	0	0	36	222	7	9	303	0	0	61	223	861
UTAH STATE UNIVERSITY LOGAN	0	0	1	0	5	2	58	0	0	0	4	70
VERNAL PD	3	1	105	58	0	18	174	0	2	8	1,040	1,409
WASATCH COUNTY SHERIFF	0	0	29	33	18	6	61	0	0	15	377	539
WASHINGTON CITY PD	0	7	9	54	21	1	65	0	0	4	171	332

Group B Arrest Breakdown

2014 Crime In Utah

Group B Arrest Breakdown

Agency	Bad Checks	Curfew/Loitering /Vagrancy	Disorderly Conduct	DUI	Drunkenness	Family Non Violent Offenses	Liquor Law Violations	Peeping Tom	Runaways	Trespass	All Other	Grand Total
WASHINGTON COUNTY SHERIFF	0	0	3	35	8	1	39	0	0	5	244	335
WEBER COUNTY SHERIFF	0	31	27	67	0	19	54	0	0	34	344	576
WEST BOUNTIFUL PD	0	0	3	10	2	0	2	0	0	0	72	89
WEST JORDAN PD	1	25	147	132	0	43	67	0	0	37	154	606
WEST VALLEY PD ¥	1	24	289	306	266	21	552	0	352	103	254	2,168
WILLARD PD	0	0	0	4	1	0	1	0	0	0	29	35
WOODS CROSS PD	0	2	10	5	1	1	8	0	1	0	55	83
Grand Total	54	782	2,657	6,787	3,378	759	4,434	6	389	4,852	21,989	46,087

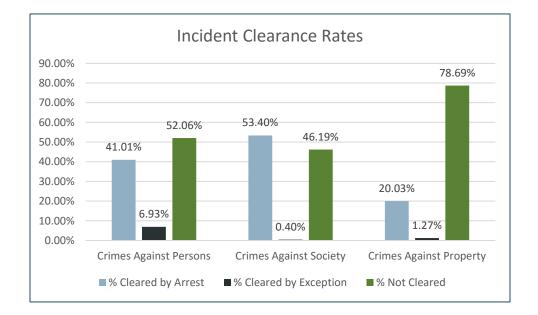
*Crimes reported by this agency may have occurred in either Cache or Rich counties.

¥ Due to problems with data collection processes discrepancies in numbers are present.

Gro	up B Arr	estees by	Sex		
Offense	Female	Percentage of Female	Male	Percentage of Male	Grand Total
Bad Checks	20	0.16%	34	0.10%	54
Curfew/Loitering/Vagrancy	282	2.24%	500	1.49%	782
Disorderly Conduct	628	4.99%	2,029	6.06%	2,657
DUI	1,978	15.72%	4,809	14.35%	6,787
Drunkenness	668	5.31%	2,710	8.09%	3,378
Family Non Vilent Offenses	261	2.07%	498	1.49%	759
Liquor Law Violations	1,341	10.66%	3,093	9.23%	4,434
Peeping Tom	0	0.00%	6	0.02%	6
Runaways	213	1.69%	176	0.53%	389
Trespass	961	7.64%	3,891	11.61%	4,852
All Other	6,228	49.51%	15,761	47.04%	21,989
Grand Total	12,580	100.00%	33,507	100.00%	46,087

			Gr	oup B Ar	rests by	Race					
Offense	Asian	% of Asian	Black or African American	% of Black or African American	American Indian or Alaska Native	%American Indian or Alaskan Native	Unknown	% of Unknown	White	% of White	Grand Total
Bad Checks	1	1.85%	0	0.00%	0	0.00%	4	7.41%	49	90.74%	54
Curfew/Loitering/Vagrancy	11	1.41%	23	2.94%	18	2.30%	49	6.27%	681	87.08%	782
Disorderly Conduct	80	3.01%	157	5.91%	129	4.86%	168	6.32%	2,123	79.90%	2,657
DUI	160	2.36%	172	2.53%	213	3.14%	585	8.62%	5,657	83.35%	6,787
Drunkenness	74	2.19%	164	4.85%	556	16.46%	167	4.94%	2,417	71.55%	3,378
Family Non Vilent Offenses	17	2.24%	47	6.19%	16	2.11%	39	5.14%	640	84.32%	759
Liquor Law Violations	105	2.37%	190	4.29%	281	6.34%	444	10.01%	3,414	77.00%	4,434
Peeping Tom	0	0.00%	0	0.00%	0	0.00%	0	0.00%	6	100.00%	6
Runaways	15	3.86%	24	6.17%	10	2.57%	22	5.66%	318	81.75%	389
Trespass	119	2.45%	502	10.35%	296	6.10%	135	2.78%	3,800	78.32%	4,852
All Other	448	2.04%	1,066	4.85%	985	4.48%	1,294	5.88%	18,196	82.75%	21,989
Grand Total	1,030	2.23%	2,345	5.09%	2,504	5.43%	2,907	6.31%	37,301	80.94%	46,087

Clearance Rates



An offense cleared in 2014 may have occurred in a previous year.

Clearance Rates

Offense	Number of Incidents	Number of Incidents Cleared by Arrest	Number of Incidents Cleared by Exception	Total Cleared	Percent Cleared
	s Against Pers	sons			
Assault Offenses	21,630	9,551	1,398	10,949	50.62%
Homicide Offenses	52	35	3	38	73.08%
Kidnapping/Abduction	617	227	45	272	44.08%
Sex Offenses - Forcible	2,977	553	302	855	28.72%
Sex Offenses – Non-forcible	256	107	23	130	50.78%
Total Crimes Against Persons	25,532	10,473	1,771	12,244	47.96%
Crime	es Against Soc	ietv			
Drug/Narcotic Offenses	29,707	16,317	96	16,413	55.25%
Gambling Offenses	3	, 0	0	0	0.00%
Pornography/Obscene Material	224	51	10	61	27.23%
Prostitution Offenses	242	144	1	145	59.92%
Weapon Law Violations	2,259	809	24	833	36.87%
Total Crimes Against Society	32,435	17,321	131	17,452	53.81%
Crime					
Arson	s Against Prop 223	84	3	87	39.01%
Bribery	223	1		1	50.00%
Burglary/Breaking & Entering	9,331	934	111	1,045	11.20%
Counterfeiting/Forgery	2,533	612	54	666	26.29%
Destruction/Damage/Vandalism of Property	23,395	2,547	391	2,938	12.56%
Embezzlement	106	2,547	9	38	35.85%
Extortion/Blackmail	24	23	2	4	16.67%
Fraud Offenses	9,338	897	151	1,048	11.22%
Larceny/Theft Offenses	58,315	15,825	606	16,431	28.18%
Motor Vehicle Theft	6,415	342	64	406	6.33%
Robbery	1,222	342	30	416	34.04%
Stolen Property Offenses	1,693	898	11	909	53.69%
Total Crimes Against Property	112,597	22,557	1,432	23,989	21.31%
	170,564	50,351	3,334	53,685	31.47%

GLOSSARY

The definitions used are found in the Summary Reporting System User Manual and the NIBRS User Manual.

ADULT: An individual 18 years of age or older.

AGGRAVATED ASSAULT: The FBI's Uniform Crime Reporting Program defines Aggravated Assault as: "An unlawful attack by one person upon another wherein the offender uses a weapon or displays it in a threatening manner, or the victim suffers obvious severe or aggravated bodily injury involving apparent broken bones, loss of teeth, possible internal injury, severe laceration, or loss of consciousness." See also *Simple Assault*.

ALL OTHER OFFENSES: Agencies that submit Summary Based data record all arrests that cannot be categorized under any other Part II Category in "All Other Offenses." Such arrests can include, but are not limited to, the crimes of: Anarchism, Bigamy and Polygamy, Blackmail, Bribery, Contempt of Court, Contributing to Juvenile Delinquency, Kidnapping, and Marriage within Prohibited Degrees, Perjury, Possession of Burglary Tools, Possession of Narcotic Paraphernalia, Riot, and Trespass.

AMERICAN INDIAN OR ALASKAN NATIVE - RACE: A person having origins in any of the original peoples of North America, and who maintains cultural identification through tribal affiliation or community recognition. The other three categories of race are White, Black, and Asian or Pacific Islander.

ARSON: The FBI's Uniform Crime Reporting Program defines Arson as: "Unlawfully and intentionally damaging, or attempting to damage, any real or personal property by fire or incendiary device."

ASIAN OR PACIFIC ISLANDER - RACE: A person having origins in any of the original peoples of the Far East, Southeast Asia, the Indian subcontinent, or the Pacific Islands. The other three categories of race are White, Black, and American Indian or Alaskan Native.

BAD CHECKS: Knowingly and intentionally writing and/or negotiating checks drawn against insufficient or nonexistent funds. Includes fraudulent checks and insufficient funds checks but not counterfeited checks or forged checks.

BLACK - RACE: A person having origins in any of the black racial groups of Africa. The other three categories of race are White, American Indian or Alaskan Native, and Asian or Pacific Islander.

BLACKMAIL: see Extortion/Blackmail

BRIBERY: The offering, giving, receiving, or soliciting of anything of value (i.e., a bribe, gratuity, or kickback) to sway the judgment or action of a person in a position of trust or influence.

BURGLARY: The FBI's Uniform Crime Reporting Program defines Burglary as: "The unlawful entry into a building or other structure with the intent to commit a felony or a theft."

CLEARANCE - incidents may be cleared by arrest or by exceptional means.

Clearance by Arrest: The FBI's Uniform Crime Reporting Program states that "an offense is cleared by arrest or solved for crime reporting purposes when at least one person is: 1) arrested, 2) charged with the commission of the offense; and then turned over to the court for prosecution (whether following arrest, court summons, or police notice). Although no physical arrest is made, a clearance when the offender is a person under 18 years of age and is cited to appear in juvenile court or before other juvenile authorities."

Clearance by Exception: The FBI's Uniform Crime Reporting Program states that "In certain situations, law enforcement is not able to follow the three outlined steps under 'clearance by arrest' to clear offenses known to them." However, "if the following questions can be answered 'yes,' the offense is considered to be 'Cleared by Exception."

- 1. Has the investigation definitely established the identity of the offender?
- 2. Is there enough information to support an arrest, charge, and turning over to the court for prosecution?
- 3. Is the exact location of the offender known so that the subject could be taken into custody now?

4. Is there some reason outside law enforcement control that precludes arresting, charging, and prosecuting the offender?

Some examples of exceptional clearance situations (these examples are not all inclusive):

- Death of the offender (suicide, killed by law enforcement, murder-suicide situation, natural causes)
- Deathbed confession by offender
- Offender already in custody or serving sentence for another offense
- Extradition denied
- Victim refuses to cooperate in prosecution

• The handing over of a juvenile offender to his/her parents in instances involving minor offenses where no referral is made to juvenile court

The preceding from the "Uniform Crime Reporting Handbook"

CONSUMABLE GOODS: Expendable items used by humans for nutrition, enjoyment, or hygiene, i.e., food, beverages, grooming products, cigarettes, gasoline, firewood, etc.) *From the FBI's Uniform Crime Reporting Handbook, NIBRS Edition*

COUNTERFEITING/FORGERY: The altering, copying, or imitation of something, without authority or right, with the intent to deceive or defraud by passing the copy or thing altered or imitated as that which is original or genuine; or the selling, buying, or possession of an altered, copied, or imitated thing with the intent to deceive or defraud.

CRIME RATE PER 1,000: Number of crimes committed for every 1,000 residents. Breaking down the number of crimes by size of population is one way to gauge how an agency's crime rates compare with those of other agencies. Crime Rate per 1,000 is calculated by dividing the agency's number of crimes by the agency's population, and multiplying the result by 1,000. ((Crimes/Population)*1,000)

CURFEW/LOITERING/VAGRANCY VIOLATIONS: The violation of a court order, regulation, ordinance, or law requiring the withdrawal of persons from the streets or other specified areas; prohibiting persons from remaining in an area or place in an idle or aimless manner; or prohibiting persons from going from place to place without visible means of support. *From the FBI's Uniform Crime Reporting Handbook, NIBRS Edition*

DANGEROUS NONNARCOTIC DRUGS: According to the Federal Bureau of Investigation's Uniform Crime Reporting Program, the drug category "Dangerous Non-narcotic Drugs" includes drugs such as barbiturates, Benzedrine, etc.

DESTRUCTION / DAMAGE / VANDALISM OF PROPERTY: To willfully or maliciously destroy, damage, deface, or otherwise injure real or personal property without the consent of the owner or the person having custody or control of it.

DISORDERLY CONDUCT: Any behavior that tends to disturb the public peace or decorum, scandalizes the community, or shock the public sense of morality.

DRIVING UNDER THE INFLUENCE: Driving or operating a motor vehicle or common carrier while mentally or physically impaired as the result of consuming an alcoholic beverage or using a drug or narcotic. This offense includes driving while intoxicated and operating a bus, train, streetcar, boat, etc., while under the influence.

DRUG/NARCOTIC OFFENSES: The violation of laws prohibiting the production, distribution, and/or use of certain controlled substances and the equipment or devices utilized in their preparation and/or use.

DRUNKENNESS: To drink alcoholic beverages to the extent that one's mental faculties and physical coordination are substantially impaired. Included are drunk and disorderly, common drunkard, habitual drunkard, and intoxication.

EMBEZZLEMENT: The unlawful misappropriation by an offender to his/her own use or purpose of money, property, or some other thing of value entrusted to his/her care, custody, or control.

EXTORTION/BLACKMAIL: To unlawfully obtain money, property, or any other thing of value, either tangible or intangible, through the use or threat of force, misuse of authority, threat of criminal prosecution, threat of destruction of reputation or social standing, or through other coercive means.

FAMILY OFFENSES, NON-VIOLENT: Unlawful, non-violent acts by a family member (or legal guardian) which threaten the physical, mental, or economic well-being or morals of another family member and which are not classifiable as other offenses, such as Assault, Incest, Statutory Rape, etc. This offense includes: abandonment, desertion, neglect, non-support, non-violent abuse, and non-violent cruelty to other family members. It also includes the non-payment of court-ordered alimony, as long as it is not considered to be "Contempt of Court" within the reporting jurisdiction.

FIREARMS: Weapons that fire a shot by force of an explosion, i.e., handguns, rifles, shotguns, etc., but not "BB," pellet, or gas-powered guns.

FORCIBLE FONDLING: The touching of the private body parts of another person for the purpose of sexual gratification, forcibly and/or against that person's will; or, not forcibly or against the person's will where the victim is incapable of giving consent because of his/her youth or because of his/her temporary or permanent mental incapacity. For Incident Based Reporting (IBR) purposes, this falls under the category of "Sex Offenses, Forcible." *From the FBI's Uniform Crime Reporting Handbook, NIBRS Edition*

FORCIBLE RAPE: The carnal knowledge of a person, forcibly and/or against that person's will; or not forcibly or against the person's will where the victim is incapable of giving consent because of his/her temporary or permanent mental or physical incapacity (or because of his/her youth.) For Incident Based Reporting (IBR) purposes, this falls under the category of "Sex Offenses, Forcible."

FORCIBLE SODOMY: Oral or anal sexual intercourse with another person, forcibly and/or against that person's will, or not forcibly or against the person's will where the victim is incapable of giving consent because of his/her youth or because of his/her temporary or permanent mental or physical incapacity. For Incident Based Reporting (IBR) purposes, this falls under the category of "Sex Offenses, Forcible."

FRAUD: The intentional perversion of the truth for the purpose of inducing another person or other entity in reliance upon it to part with something of value or to surrender a legal right.

GAMBLING OFFENSES: To unlawfully bet or wager money or something else of value; assist, promote, or operate a game of chance for money or some other stake; possess or transmit wagering information; manufacture, sell, purchase, possess, or transport gambling equipment, devices, or goods; or tamper with the outcome of a sporting event or contest to gain a gambling advantage.

GROUP A OFFENSES: Agencies that submit data using the Incident Based Reporting (IBR) system submit detailed data on 22 "Group A" Offenses, which include: Arson, Assault Offenses, Bribery, Burglary, Counterfeiting/Forgery, Destruction/Damage/Vandalism of Property, Drug/Narcotic Offenses, Embezzlement, Extortion/Blackmail, Fraud Offenses, Gambling Offenses, Homicide Offenses, Kidnapping/Abduction, Larceny/Theft Offenses, Motor Vehicle Theft, Pornography/Obscene Material, Prostitution Offenses, Robbery, Sex Offenses (Forcible), Sex Offenses (Non-forcible), Stolen Property Offenses, and Weapon Law Violations. In contrast, agencies that submit data using the Summary Based Reporting system only submit detailed data on the eight "Index Crimes." (IBR agencies also submit arrest data on 10 "Group B Offenses.")

GROUP B OFFENSES: Agencies that submit data using the Incident Based Reporting (IBR) system submit arrest data on the 10 "Group B Offenses" of Bad Checks, Curfew/Loitering/Vagrancy Violations, Disorderly Conduct, DUI, Drunkenness, Family Offenses (Non-violent), Liquor Law Violations, Peeping Tom, Trespass, and All Other Offenses. (IBR agencies also submit detailed data on 22 "Group A Offenses.")

HATE CRIME: The FBI's Uniform Crime Reporting Program defines Hate Crime as: "A criminal offense committed against a person or property which is motivated, in whole or in part, by the offender's bias against a race, religion, ethnic/national origin group, sexual orientation group, or disability."

HISPANIC - ETHNICITY: All persons of Mexican, Puerto Rican, Cuban, Central or South American, or other Spanish culture or origin, regardless of race. The other category of ethnicity is Non-Hispanic. *From the FBI's Uniform Crime Reporting Handbook*

HOMICIDE: The FBI's Uniform Crime Reporting Program defines Homicide as: "The willful (non-negligent) killing of one human being by another."

HOUSEHOLD GOODS: Beds, chairs, desks, sofas, tables, refrigerators, stoves, washers/dryers, air conditioning and heating equipment, or small appliances, etc. *From the FBI's Uniform Crime Reporting Handbook*

INCEST: Non-forcible sexual intercourse between persons who are related to each other within the degrees wherein marriage is prohibited by law. For Incident Based Reporting (IBR) purposes, this falls under the category of "Sex Offenses, Non-forcible."

INCIDENT BASED REPORTING: Incident Based Reporting (IBR) uses computer technology and a more detailed data base to collect details about the offenses, victims, offenders, property, and arrests involved in each crime incident. Because it gathers more detailed data than the traditional Summary Based Reporting Program, it is possible to analyze various aspects of the crime which is occurring in our society, and provide law enforcement administrators, elected officials, and other planners and policy makers with the precise information they need.

INDEX CRIMES: According to the Federal Bureau of Investigation's Uniform Crime Reporting Program, "Index Crimes" (also referred to as "Part I Crimes") are the offenses of Homicide, Rape, Robbery, Aggravated Assault, Burglary, Larceny/Theft, Motor Vehicle Theft, and Arson.

INTIMIDATION: To unlawfully place another person in reasonable fear of bodily harm through the use of threatening words and/or other conduct, but without displaying a weapon or subjecting the victim to actual physical attack.

JEWELRY/PRECIOUS METALS: Bracelets, necklaces, rings, watches, etc. and gold, silver, platinum, etc.)

JUVENILE: Any individual 17 years of age or younger.

KIDNAPPING / ABDUCTION: The unlawful seizure, transportation, and/or detention of a person against his/her will, or of a minor without the consent of his/her custodial parent(s) or legal guardian.

KNIFE/CUTTING INSTRUMENT: Any device that can be used as a knife or a cutting instrument, including, but not limited to: knife, ax, ice pick, screwdriver, or switchblade.

LARCENY/THEFT: The FBI's Uniform Crime Reporting Program defines Larceny/Theft as: "The unlawful taking, carrying, leading, or riding away of property from the possession, or constructive possession, of another person."

LIQUOR LAW VIOLATIONS: The violation of laws or ordinances prohibiting the manufacture, sale, purchase, transportation, possession, or use of alcoholic beverages. Does not include the separate offenses of Driving Under the Influence and Drunkenness.

LIVESTOCK: Living farm animals, i.e., cattle, chickens, hogs, horses, sheep, etc., but not household pets, such as dogs and cats.

MANSLAUGHTER BY NEGLIGENCE: The FBI's Uniform Crime Reporting Program defines Manslaughter by Negligence as: "The killing of another person through gross negligence."

MOTOR VEHICLE: A self-propelled vehicle that runs on land surface and not on rails.

MOTOR VEHICLE THEFT: The FBI's Uniform Crime Reporting Program defines Motor Vehicle Theft as: "The theft of a Motor Vehicle."

Theft is defined as: "The unlawful taking, carrying, leading, or riding away of property from the possession, or constructive possession, of another person." A Motor Vehicle is defined as: "A self-propelled vehicle that runs on land surface and not on rails."

MURDER: see Homicide

NON-HISPANIC - ETHNICITY: All persons, regardless of race, who do not fit the definition of the Hispanic ethnic group. *From the FBI's Uniform Crime Reporting Handbook*

OFFENSES AGAINST FAMILY AND CHILDREN: Unlawful, non-violent acts by a family member (or legal guardian) which threaten the physical, mental, or economic well-being or morals of another family member and which are not classifiable as other offenses, such as Assault, Incest, Statutory Rape, etc. This offense includes: abandonment, desertion, neglect, non-support, non-violent abuse, and non-violent cruelty to other family members. It also includes the non-payment of court-ordered alimony, as long as it is not considered to be "Contempt of Court" within the reporting jurisdiction.

OPIUM OR COCAINE AND THEIR DERIVATIVES: According to the Federal Bureau of Investigation's Uniform Crime Reporting Program, the drug category "Opium or Cocaine and Their Derivatives" includes the drugs of opium, cocaine, morphine, heroin, codeine, and other similar narcotics.

PART I CRIMES: According to the Federal Bureau of Investigation's Uniform Crime Reporting Program, "Part I Crimes" (also referred to as "Index Crimes") are the offenses of Homicide, Rape, Robbery, Aggravated Assault, Burglary, Larceny/Theft, Motor Vehicle Theft, and Arson. See also Part II Crimes.

PART II CRIMES: According to the Federal Bureau of Investigation's Uniform Crime Reporting Program, "Part II Crimes" encompass all other crime classifications outside those defined as Part I offenses. Agencies that submit Summary Based data collect only arrest data for Part II Crimes. Part II crimes include: Simple Assaults, Counterfeiting/Forgery, Fraud, Embezzlement, Stolen Property Offenses, Vandalism, Weapons Offenses, Prostitution and Commercialized Vice, Sex Offenses (except rape, prostitution), Drug Abuse Violations, Gambling, Offenses Against the Family and Children, DUI, Liquor Laws, Drunkenness, Disorderly Conduct, Vagrancy, Curfew and Loitering, Runaways (under 18 years of age) and All Other Offenses.

PEEPING TOM: To secretly look through a window, doorway, keyhole, or other aperture for the purpose of voyeurism.

PERSONAL WEAPON: Hands, fists, feet, teeth, etc.

PORNOGRAPHY/OBSCENE MATERIAL: The violation of laws or ordinances prohibiting the manufacture, publishing, sale, purchase, or possession of sexually explicit material, e.g., literature, photographs, etc.

PROPERTY CRIMES: The offenses of Burglary, Larceny/Theft, Motor Vehicle Theft, and Arson. See also Violent Crimes.

PROSTITUTION OFFENSES: To unlawfully engage in or promote sexual activities for profit.

RAPE: The FBI's Uniform Crime Reporting Program defines Rape as: "The carnal knowledge of a person forcibly and/or against that person's will; or not forcibly or against the person's will where the victim is incapable of giving consent because of his/her temporary or permanent mental or physical incapacity (or because of his/her youth)."

ROBBERY: The FBI's Uniform Crime Reporting Program defines Robbery as: "The taking, or attempting to take, anything of value under confrontational circumstances from the control, custody, or care of another person by force or threat of force or violence and/or by putting the victim in fear of immediate harm."

RUNAWAY: A person under 18 years of age who has left home without the permission of his/her parent(s) or legal guardian.

SEX OFFENSES, FORCIBLE: Any sexual act directed against another person, forcibly and/or against that person's will; or not forcibly or against the person's will where the victim is incapable of giving consent. In Incident Based Reporting (IBR) this includes the categories of Forcible Rape, Forcible Sodomy, Sexual Assault with an Object, and Forcible Fondling.

SEX OFFENSES, NON-FORCIBLE: Unlawful, non-forcible sexual intercourse. In Incident Based Reporting (IBR) this includes the categories of Incest and Statutory Rape.

SEX OFFENSES (NOT RAPE, PROSTITUTION): (Except forcible rape, prostitution, and commercialized vice.) Include all offenses against chastity, common decency, morals, and the like, such as: Incest, Indecent Exposure, Indecent Liberties, Sodomy or Crime Against Nature, Statutory Rape (no force), etc. *From the FBI's Uniform Crime Reporting Handbook*

SEXUAL ASSAULT WITH AN OBJECT: To use an object or instrument to unlawfully penetrate, however slightly, the genital or anal opening of the body of another person, forcibly and/or against that person's will; or not forcibly or against the person's will where the victim is incapable of giving consent because of his/her youth or because of his/her temporary or permanent mental or physical incapacity. For Incident Based Reporting (IBR) purposes, this falls under the category of "Sex Offenses, Forcible."

SIMPLE ASSAULT: The FBI's Uniform Crime Reporting Program defines Simple Assault as: "All assaults which do not involve the use of a firearm, knife, cutting instrument, or other dangerous weapon and in which there were no serious or aggravated injuries to the victim."

Simple Assault IS NOT considered an "Index Crime," and simple assaults are not included in breakdowns of "Index Crimes," or analyses of aggravated assaults. See the definition of Aggravated Assault.

STATUTORY RAPE: Non-forcible sexual intercourse with a person who is under the statutory age of consent. For Incident Based Reporting (IBR) purposes, this falls under the category of "Sex Offenses, Non-forcible."

STOLEN PROPERTY OFFENSES: Receiving, buying, selling, possessing, concealing, or transporting any property with the knowledge that it has been unlawfully taken, as by burglary, embezzlement, fraud, larceny, robbery, etc.

SYNTHETIC NARCOTICS: According to the Federal Bureau of Investigation's Uniform Crime Reporting Program, the drug category "Synthetic Narcotics" includes all "manufactured narcotics which can cause true drug addiction (demerol, methadones, etc.)"

THEFT: (also referred to as Larceny or Larceny/Theft) The FBI's Uniform Crime Reporting Program defines Larceny/Theft as: "The unlawful taking, carrying, leading, or riding away of property from the possession, or constructive possession, of another person."

TOTAL CRIME INDEX: Total number of "Index Crimes" or "Part I Crimes" reported by an agency.

TRESPASS OF REAL PROPERTY: To unlawfully enter land, a dwelling or other real property.

UNIFORM CRIME REPORTING (UCR): A city, county, and state law enforcement program that provides a nationwide view of crime based on the submission of statistics by law enforcement agencies throughout the country. Data submitted in the Summary Based program is mostly limited to the reporting of known "Index Crimes" and criminal arrest data. Data submitted in the Incident Based Reporting (IBR) program gathers more detailed data than does the Summary Based program.

VAGRANCY: see Curfew/Loitering/Vagrancy Violations

VANDALISM: see Destruction/Damage/Vandalism of Property

VIOLENT CRIMES: The offenses of Homicide, Rape, Robbery, and Aggravated Assault. See also Property Crimes.

WEAPON LAW VIOLATIONS: The violation of laws or ordinances prohibiting the manufacture, sale, purchase, transportation, possession, concealment, or use of firearms, cutting instruments, explosives, incendiary devices, or other deadly weapons.

WHITE - RACE: A person having origins in any of the original peoples of Europe, North Africa, or the Middle East. The other three categories of race are Black, American Indian or Alaskan Native, and Asian or Pacific Islander. *From the FBI's Uniform Crime Reporting Handbook*