

Utah Department of Public Safety Keith D. Squires, Commissioner Utah Bureau of Criminal Identification Alice Moffat, Bureau Chief

Table of Contents

2016 Crime in Utah Report Introduction	4
Acknowledgements	5
Non-Participating Agencies and County Coverage	7
Crime Factors	8
Index Crimes	9
Summary Based Reporting and National Incident Based Reporting	10
Scoring Offenses	11
2016 Summary Analysis	12
Crime Clock	13
Crime Cycle	14
National Incident Based Reporting (NIBRS)	15
National Incident Based Reporting – Acknowledgements	16
Crimes Against Persons	17
Crimes Against Property	20
Crimes Against Society and NIBRS Totals	24
NIBRS Domestic Violence Analysis	28
Group B Arrest Breakdown	
Clearance Rates	
Summary Reporting	
Index Crimes by Agency	
Arrest Data by Agency	46
Arrest Data by Offense	52
Crime Trends	54
Homicide	56
Rape	62
Robbery	64
Aggravated Assault	66
Burglary	69
Larceny/Theft	71
Motor Vehicle Theft	73
Property Stolen and Recovered	75
Ten Year Trends	76

Index Crimes	76
Homicides	77
Rapes	78
Robberies	79
Aggravated Assaults	80
Burglaries	
Larcenies	82
Motor Vehicle Thefts	83
Hate Crimes	84
Law Enforcement Officers Killed and Assaulted	86
Law Enforcement Employees per Agency	89
Glossary	96

2016 Crime in Utah Report Introduction

This 2016 Crime in Utah report is published by the Utah Department of Public Safety's Bureau of Criminal Identification (BCI) to give governmental leaders and citizens a better understanding of criminal activity in the state. The report is a compilation of crime data reported by local law enforcement agencies throughout the state. The data is reported under the guidelines of the Uniform Crime Reporting (UCR) program, a national program which uses generic crime definitions to ensure that crime data is comparable across political boundaries. BCI forwards data collected from Utah law enforcement agencies to the FBI, who in turn combines it with data from other states to compile and publish an annual report called *Crime in the United States*.

UCR data is collected in two formats: "Summary reporting" (Summary), which has undergone only minor changes since the **1930**s, and "National Incident Based Reporting" (NIBRS) which uses computerized data systems to collect more detailed information. **72** agencies in Utah submitted NIBRS data in **2016**, accounting for **51.06**% of the agencies and covering **77.33**% of Utah's population. **58** agencies in Utah (or **41.13**%) submitted Summary data, while **11 agencies** (or **7.80**%) did not submit any data.

In the Summary system, crimes are divided into two categories: *Part I Crimes*, which include criminal homicide (murder, non-negligent manslaughter, and manslaughter by negligence), rape (which is defined by the UCR program as the carnal knowledge of a person, without the consent of the victim, including instances where the victim is incapable of giving consent because of his/her age or because of his/her temporary or permanent mental or physical condition), robbery, aggravated assault, burglary, larceny-theft, motor vehicle theft, and arson; and *Part II Crimes*, which include all other non-traffic crimes. The Part I crimes, except manslaughter by negligence, make up the "crime index" used by the FBI to track our nation's crime situation. Therefore, these crimes are often referred to as "Index Crimes". The number of known offenses and arrests are reported on Part I Crimes, while only arrests are reported on Part II Crimes. If multiple Part I offenses are committed in the same criminal episode, only the most serious offense is reported.

The Part I Crimes are also categorized as *violent crimes* (murder and non-negligent manslaughter, rape, robbery, and aggravated assault) and *property crimes* (burglary, larceny-theft, motor vehicle theft, and arson) for analysis purposes.

The statistics presented in this report are only as accurate as the data provided by the local law enforcement agencies.

Some law enforcement agencies in Utah do not submit their crime statistics to BCI, but forward them directly to the FBI. Such entities include military installations, national parks, and tribal lands. To view the crime statistics for such agencies, please refer to the FBI's *Crime in the United States* publication.

The FBI has made the determination to transition from Summary reporting to solely NIBRS reporting by January **2021**.

Acknowledgements

The Department of Public Safety would like to acknowledge and recognize the following law enforcement agencies for their dedication to the UCR NIBRS and Summary programs. Without their efforts to provide BCI with their crime data, this report would not be possible.

Beaver County Agencies Beaver County Sheriff Box Elder County Agencies Box Elder County Sheriff Brigham City PD Garland PD Perry PD Tremonton PD Willard PD Cache County Agencies Cache County Sheriff Cache-Rich Drug Task Force Logan PD North Park PD Smithfield PD Utah State University PD Carbon County Agencies Carbon County Sheriff East Carbon PD Helper PD Price PD Utah State University-Eastern PD Davis County Agencies Davis County Sheriff Bountiful PD Centerville PD Clearfield PD Clinton PD Davis County Task Force Farmington PD Kaysville PD Layton PD North Salt Lake PD Sunset PD Syracuse PD West Bountiful PD Woods Cross PD **Duchesne County Agencies Duchesne County Sheriff** Roosevelt PD

Emery County Agencies Emery County Sheriff

<u>Grand County Agencies</u> Grand County Sheriff Moab PD

<u>Iron County Agencies</u> Iron County Sheriff Brian Head Marshal Cedar City PD Enoch PD Parowan PD Southern Utah University PD

<u>Juab County Agencies</u> Juab County Sheriff Nephi PD

Kane County Agencies Kane County Sheriff Big Water Marshal Kanab PD

<u>Millard County Agencies</u> Millard County Sheriff

<u>Piute County Agencies</u> Piute County Sheriff

Rich County Agencies Rich County Sheriff

Salt Lake County Agencies Unified Police Dept. of Greater Salt Lake Bluffdale PD Cottonwood Heights PD Draper PD Granite School District PD Murray PD Salt Lake City PD Sandy PD South Jordan PD South Salt Lake PD University of Utah PD West Jordan PD

Myton PD

West Valley City PD

San Juan County Agencies San Juan County Sheriff Blanding PD Monticello PD

Sanpete County Agencies Sanpete County Sheriff Centerfield PD Fairview PD Fountain Green PD Moroni PD Mt. Pleasant PD Snow College PD Spring City PD

Sevier County Agencies Sevier County Sheriff Richfield PD Salina PD

Summit County Agencies Summit County Sheriff Kamas PD Park City PD

<u>Tooele County Agencies</u> Tooele County Sheriff Grantsville PD Stockton PD Tooele PD

<u>Uintah County Agencies</u> Uintah County Sheriff Naples PD Vernal PD

<u>Utah County Agencies</u> Utah County Sheriff American Fork/Cedar Hills PD Brigham Young University PD Lehi PD Lindon PD Lone Peak PD Mapleton PD Orem DPS Payson PD Pleasant Grove PD Provo PD Salem PD Santaquin/Genola PD Saratoga Springs PD Spanish Fork PD Springville PD Utah County Major Crimes Task Force Utah Valley University PD

<u>Wasatch County Agencies</u> Wasatch County Sheriff Heber City

Washington County Agencies Washington County Sheriff Hurricane PD La Verkin PD Santa Clara/Ivins Public Safety Springdale PD St. George PD Washington City PD

Weber County Agencies Weber County Sheriff Harrisville PD North Ogden PD Ogden PD Pleasant View PD Riverdale PD Roy PD South Ogden PD Weber Morgan Narcotics Strike Force Weber State University PD

<u>State or Regional Agencies</u> Utah Division of Wildlife Resources Utah Highway Patrol Utah State Parks and Recreation Utah Transit Authority PD

Non-Participating Agencies and County Coverage

The population represented by the participating agencies listed on the previous pages constitutes **98.81**% of the state. The population represented by non-participating agencies constitutes **1.19**% of the state.

Non-Part	icipating Agencies:
County	Agency
Box Elder	Mantua PD
Carbon	Wellington PD
Daggett	Daggett County Sheriff
Garfield	Garfield County Sheriff
Morgan	Morgan County Sheriff
Salt Lake	Alta Marshal
Sanpete	Ephraim PD
Sanpete	Gunnison PD
Washington	Hildale PD
	Dixie State University
Washington	PD
Wayne	Wayne County Sheriff

AGENCY	NOITAUU	POPULATION COVERED BY SUBMITTING AGENCY	PERCENT OF POPULATION COVERED
BEAVER COUNTY TOTALS	6,463	6,463	100%
BOX ELDER COUNTY TOTALS	53,139	52,353	98.52%
CACHE COUNTY TOTALS	122,753	122,753	100%
CARBON COUNTY TOTALS	20,399	18,790	92.11%
DAGGETT COUNTY TOTALS	1,095	0	0.00%
DAVIS COUNTY TOTALS	342,281	342,281	100%
DUCHESNE COUNTY TOTALS	20,337	20,337	100%
EMERY COUNTY TOTALS	10,216	10,216	100%
GARFIELD COUNTY TOTALS	4,986	0	0.00%
GRAND COUNTY TOTALS	9,579	9,579	100%
IRON COUNTY TOTALS	49,937	49,937	100%
JUAB COUNTY TOTALS	11,010	11,010	100%
KANE COUNTY TOTALS	7,334	7,334	100%
MILLARD COUNTY TOTALS	12,694	12,694	100%
MORGAN COUNTY TOTALS	11,437	0	0.00%
PIUTE COUNTY TOTALS	1,466	1,466	100%
RICH COUNTY TOTALS	2,319	2,319	100%
SALT LAKE COUNTY TOTALS	1,121,354	1,120,967	99.97%
SAN JUAN COUNTY TOTALS	16,895	16,895	100%
SANPETE COUNTY TOTALS	29,409	19,012	64.65%
SEVIER COUNTY TOTALS	21,267	21,267	100%
SUMMIT COUNTY TOTALS	40,307	40,307	100%
TOOELE COUNTY TOTALS	64,833	64,833	100%
UINTAH COUNTY TOTALS	36,373	36,373	100%
UTAH COUNTY TOTALS	592,299	592,299	100%
WASATCH COUNTY TOTALS	30,528	30,528	100%
WASHINGTON COUNTY TOTALS	160,245	157,300	98.16%
WAYNE COUNTY TOTALS	2,702	0	0%
WEBER COUNTY TOTALS	247,560	247,560	100%
STATE TOTALS	3,051,217	3,014,873	98.81%

Crime Factors

In order to produce a meaningful statistical profile of crime within the State of Utah, each law enforcement agency is asked to participate in the UCR program, reporting data on crimes that became known to law enforcement within their jurisdiction. Utah uses the same offense classifications used in the national UCR program so that the resulting crime statistics are comparable to those compiled across the nation.

In the UCR program, crimes are divided into two categories: Part I Crimes (or "Index Crimes"), which include homicide and non-negligent manslaughter, rape, robbery, aggravated assault, burglary, larceny, motor vehicle theft, and arson; and Part II crimes, which include all other non-traffic offenses. Only arrest data is collected on the Part II crimes.

Crime rates in this publication are based on the stable population of the municipality. Although transient populations definitely impact the volume and nature of crime, it is impractical to base crime rate calculations on these fluctuating populations. Therefore, a municipality with high transient populations may have a higher crime rate than another municipality of similar size. *Characteristics of the community influence criminal activity and should be considered when attempting to interpret crime statistics presented herein.* Below are some factors which will affect the type and volume of crime that occurs and is subsequently reported in a given location.

- Density and size of the population of the community and of the surrounding area.
- Relative stability of the population, including seasonal, commuter, and other transient populations.
- Composition of the population, particularly with reference to age, sex, and socioeconomic status.
- Economic status, including job availability and mores of the population.
- Climate, including seasonal weather conditions.
- Cultural conditions such as educational levels, recreational opportunities, and religious characteristics.
- Effective strength of law enforcement, including cooperation of neighboring agencies, reservations and federal law enforcement agencies.
- Administrative and investigative emphasis and efficiency of the local law enforcement agency, including the degree of adherence to crime reporting standards.
- Policies of other components of the criminal justice system (i.e., prosecutorial, judicial, correctional, and probational).
- Attitudes of the public toward law enforcement and their crime reporting practices.

This report reflects crime in Utah as far as it is completely and accurately reported by local law enforcement agencies to the Utah Bureau of Criminal Identification.

Index Crimes

Data for "Index Crimes by Agency" (formerly the "Local Agency Overview") is compiled from information that local agencies submit to BCI. Refer to the Glossary section for definitions of the offenses listed below. Offenses are defined according to the FBI UCR definitions, which may vary from state or local crime statutes.

Law enforcement agencies (state, county, and city) report the number of offenses that become known to them in the following crime categories:

- 1. Criminal Homicide
 - a. Murder and Non-Negligent Manslaughter
 - b. Manslaughter by Negligence (not an Index Crime)
- 2. Rape
 - a. Rape
 - b. Attempts to Commit Rape
 - c. Historical Rape
- 3. Robbery
 - a. Firearm
 - b. Knife or Cutting Instrument
 - c. Other Dangerous Weapon
 - d. Strong-Arm (Hands, Fists, Feet, etc.)
- 4. Assault
 - a. Firearm
 - b. Knife or Cutting Instrument
 - c. Other Dangerous Weapon
 - d. Hands, Fists, Feet, etc. (Aggravated Injury)
 - e. Simple Assault (not an Index Crime)
- 5. Burglary
 - a. Forcible Entry
 - b. Unlawful Entry No Force
 - c. Attempted Forcible Entry
- 6. Larceny-Theft
- 7. Motor Vehicle Theft
 - a. Autos
 - b. Trucks and Buses
 - c. Other Vehicles
- 8. Arson
- 9. Human Trafficking, Commercial Sex Acts
- 10. Human Trafficking, Involuntary Servitude

Summary Based Reporting and National Incident Based Reporting

Law enforcement agencies submit their statistical information in one of two different formats: the older "Summary reporting" system and "National Incident Based Reporting" which is also referred to as "IBR" or "NIBRS".

Generally, offenses of law occur singly as opposed to many being committed simultaneously. In these single-offense situations it must be decided whether the crime was one of the "Index Crimes"; if so, the offense is scored accordingly (homicide, rape, robbery, etc.). However, if several offenses are committed at the same time by a person or a group of persons, depending on which type of UCR reporting an agency participates in may vary the data collected. For example, during a convenience store robbery the store clerk is killed, a customer assaulted, merchandise stolen, and a customer's car stolen. Agencies that submit their data using the Summary method must report this crime under the guidelines of the FBI's hierarchy rule, in which only the most serious offense is counted and the others are ignored for statistical reporting purposes. In the example above, only the murder of the clerk would be counted in the agency's UCR statistics and for statistical reporting purposes it would be as if the other crimes did not occur.

Agencies utilizing the NIBRS method do not use the hierarchy rule, so all criminal events in an incident are counted statistically. In the example above, the homicide, the assault, the theft, and the motor vehicle theft are all counted.

The data shown in the section "Index Crimes by Agency" reports the statistics for all agencies *as if they were all reporting using the Summary format.* The data from the NIBRS agencies is converted into Summary data that the agency would have reported had it been a Summary agency. The uniformity in reporting allows for more direct comparisons between agencies.

When viewing the data for the NIBRS agencies, starting on page 15, keep in mind that direct comparisons between the "Index Crimes by Agency" and the NIBRS data cannot be made because of the different nature of their methodologies. *If an agency submits data using the NIBRS format, the data seen for that agency in the NIBRS section is more accurate than the data seen for that same agency in the "Index Crimes by Agency" section.*

Scoring Offenses

Using the Summary format, only those offenses *that became known to law enforcement* for Part I Crimes and simple assault are counted under the UCR program. The method of scoring offenses varies with the type of crime committed.

For murder and non-negligent manslaughter, negligent manslaughter, rape, aggravated assault and simple assault, one offense is scored for each victim, regardless of the number of offenders involved. For example, two offenders could be involved in the murder of one victim and in this case only one murder would be scored. If one offender murdered two victims, two homicides would be scored.

For robbery and larceny, one offense is scored for each distinct operation which is separate in time and place. The number of victims in any one operation does not determine the number of offenses. For example, if seven patrons in a bar are robbed, only one robbery is scored.

For burglary, one offense is scored for each structure which is illegally entered.

For motor vehicle theft, one offense is scored for each vehicle stolen.

In the Summary reporting system, arrest data is counted for **29** "Part II Crimes". Part II Crimes include, but are not limited to, drug offenses, DUI, forgery, counterfeiting, fraud, etc. The Summary reporting system only counts the number of persons arrested. The hierarchy rule is also applied to scoring the arrests. If one person is arrested for homicide, rape, motor vehicle theft, possession of narcotics and weapon law violations, only the arrest for the homicide is counted, as that is the most serious crime.

2016 Summary Analysis

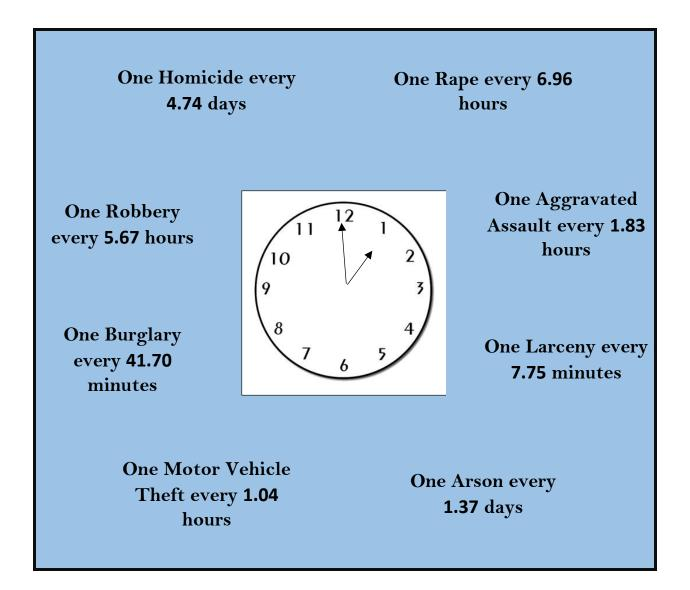
The population figures used in this report are based on data received from the U.S. Census Bureau. The U.S. Census Bureau's website for population totals and the methodology used is located here:

https://www.census.gov/quickfacts/fact/table/UT/PST045216

- In 2016, a total of 96,788 index crimes were committed, which indicates a 1.94% increase in the overall number of index crimes from 2015.
- The number of violent crimes increased 17.66%. All violent crimes saw an increase this year; homicides (42.59%), rapes (10.34%), robberies (16.78%), and aggravated assaults (19.71%).
- Total property crime increased by **0.78**%. Burglary saw an increase of **5.29**%, motor vehicle theft (**7.72**%), and arson (**12.18**%). Larceny saw a decrease by **0.84**%.
- Firearms were used in **55.42**% of the homicides reported.
- 11.21% of the homicides reported involved family relationships, while 88.79% did not.
- The value of property reported stolen in **2016** amounted to **\$122,070,144**. Of that amount **\$42,355,059** was recovered, indicating a **34.70**% recovery rate.
- Residential burglaries accounted for approximately **63.15**% of all burglaries. Of all residential burglaries, approximately **57.83**% were known to be committed during daytime hours (6:00 am to 6:00 pm), **37.35**% were known to be committed during nighttime hours (6:00 pm to 6:00 am), and the time of day could not be established for approximately **4.82**% of reported residential burglaries.
- Reported hate crimes decreased from 59 in 2015 to 57 in 2016, a 3.39% decrease.
- There were 112,239 arrests reported in 2016. This is a 4.18% decrease from 2015.

Crime Clock

The Crime Clock should be viewed with care. Being an aggregate representation of UCR Summary data, it is designed to convey the annual reported crime experience by showing the relative frequency in occurrence of the Index Offenses. This mode of display should not be taken to imply regularity in the commission of the Part I Offenses; rather, it represents the annual ratio of crime to fixed time intervals.



On average, one Index Crime is reported every 5.43 minutes in the state of Utah.

Crime Cycle

The Crime Cycle should be viewed with care. Being an aggregate representation of UCR Summary data, it is designed to convey the annual reported crime experience by showing the relative frequency in occurrence of the Index Offenses. This mode of display should not be taken to imply regularity in the commission of the Part I Offenses; rather, it represents the annual ratio of crime to fixed time intervals.

HOMICIDES RAPES 0.21 3.45 TOTAL INDEX CRIMES AGGRAVATED **ROBBERIES** ASSAULTS 265.17 4.23 13.08 **BURGLARIES LARCENIES** 34.53 185.86 **MOTOR VEHICLE** ARSONS THEFTS 0.73 23.08

Average number of Index Crimes reported in a 24 hour period in Utah.

National Incident Based Reporting (NIBRS)

The concept of National Incident Based Reporting, also referred to as IBR or NIBRS, was developed by the FBI in the **1980**s to provide more comprehensive data for the management of crime in our society. In a NIBRS system, computerized data systems are utilized to collect more detailed information about the crimes that occur. The availability of detailed information, stored in a law enforcement agency's records management system database, makes for a more comprehensive analysis of criminal activity. The Utah Incident Based Reporting System was implemented in **1991**; **72** Utah agencies submitted NIBRS data for this report. The data accepted by the Utah repository is also forwarded to the FBI's NIBRS repository where it is used to depict criminal activity nationwide.

The data from the NIBRS system is not directly comparable to the data from the Summary reports. Information about each incident and arrest is collected for **22** offense categories comprised of **46** Group A offenses. All offenses that occur in a criminal episode are reported, not just the most serious offense (as opposed to the "hierarchy rule" outlined on page **10**). Only arrest data is collected for **10** Group B crimes.

Summary mostly gathers information on the eight "Index Crimes" listed on page 9. NIBRS gathers the "Index Crimes" as well as the following information:

	Group A Offenses	
Crimes Against Persons	Crimes Against Property	Crimes Against Society
Murder	Robbery	Drug / Narcotic Violations
Negligent Manslaughter	Burglary/Breaking & Entering	Drug Equipment Violations
Forcible Rape	Larceny / Theft Offenses	Gambling Offenses
Forcible Sodomy	Motor Vehicle Theft	Pornography
Sexual Assault w/Object	Arson	Prostitution Offenses
Forcible Fondling	Destruction of Property	Weapon Law Violations
Aggravated Assault	Counterfeiting / Forgery	
Simple Assault	Fraud Offenses	
Intimidation	Embezzlement	
Kidnapping	Extortion / Blackmail	
Incest	Bribery]
Statutory Rape	Stolen Property Offenses	

Group B Arrests									
C	Offense								
Bad Checks	Nonviolent Family Offenses								
Curfew / Loitering / Vagrancy	Liquor Law Violations								
Disorderly Conduct	Peeping Tom								
DUI	Trespass of Real Property								
Drunkenness	All Other Offenses								

National Incident Based Reporting - Acknowledgements

Converting to NIBRS requires much planning, work, and patience. BCI appreciates the following agencies which have made the commitment to participate in the NIBRS program:

Bluffdale PD **Bountiful PD** Brigham Young University PD Cache-Rich Drug Task Force Carbon County Sheriff Centerville PD Clearfield PD Clinton PD Davis County Sheriff Davis County Task Force Draper PD **Duchesne County Sheriff Emery County Sheriff** Farmington PD Grantsville PD Harrisville PD Helper PD Hurricane PD Kanab PD Kane County Sheriff Kaysville PD Layton PD Lindon PD Logan PD Millard County Sheriff Moab PD Murray PD Myton PD Naples PD North Ogden PD North Salt Lake PD Ogden PD Pleasant Grove PD Pleasant View PD Price PD Provo PD **Riverdale PD Roosevelt PD** Roy PD Salt Lake City PD Sandy PD Santa Clara/Ivins Public Safety Saratoga Springs PD

Snow College PD South Jordan PD South Ogden PD South Salt Lake PD Southern Utah University PD Spanish Fork PD St. George PD Sunset PD Syracuse PD **Tooele County Sheriff** Tooele PD Utah Highway Patrol Uintah County Sheriff Unified Police Dept. of Greater Salt Lake Utah Division of Wildlife Resources Utah County Sheriff Utah State Parks and Recreation Utah State University PD Utah Transit Authority PD Vernal PD Wasatch County Sheriff Washington City PD Washington County Sheriff Weber County Sheriff Weber Morgan Narcotics Strike Force West Bountiful PD West Jordan PD West Valley City PD Woods Cross PD

Crimes Against Persons

In this table certain categories of crimes against people are grouped together. The following indicates what offenses are counted for that category (see Glossary for definitions of the offenses):

- Assault Offenses: Counts the victims of aggravated assault and simple assault.
- Sex Offenses: Counts the victims of rape, sodomy, sexual assault with an object, and fondling.
- Sex Offenses (Non Forcible): Counts the victims of incest and statutory rape.

CR	IMES AGAI	INST PEI	RSONS			
AGENCY	ASSAULT OFFENSE	HOMICIDE OFFENSES	KIDNAPPING/ ABDUCTION	SEX OFFENSES	SEX OFFENSES- NON-FORCIBLE	TOTAL
BLUFFDALE PD	32	0	2	0	1	35
BOUNTIFUL PD	238	1	0	38	5	282
BRIGHAM YOUNG UNIVERSITY PD	22	0	0	2	0	24
CARBON COUNTY SHERIFF	21	0	1	7	0	29
CENTERVILLE PD	80	1	5	15	1	102
CLEARFIELD PD	241	0	1	76	0	318
CLINTON PD	83	0	1	25	0	109
DAVIS COUNTY SHERIFF	128	0	5	20	0	153
DRAPER PD	267	0	7	64	3	341
DUCHESNE COUNTY SHERIFF	104	2	13	42	12	173
EMERY COUNTY SHERIFF	39	3	1	4	1	48
FARMINGTON PD	105	0	1	16	7	129
GRANTSVILLE PD	75	0	6	12	0	93
HARRISVILLE PD	28	0	1	4	1	34
HELPER PD	6	0	1	2	0	9
HURRICANE PD	159	0	6	29	8	202
KANAB PD	25	0	0	4	1	30
KANE COUNTY SHERIFF	19	0	0	5	0	24
KAYSVILLE PD	74	0	3	36	5	118
LAYTON PD	740	0	4	114	6	864
LINDON PD	3	0	0	1	0	4
LOGAN PD	241	1	1	64	0	307
MILLARD COUNTY SHERIFF	99	0	3	15	4	121
MOAB PD	93	0	7	8	0	108
MURRAY PD	655	0	3	89	0	747
MYTON PD	1	0	0	0	0	1
NAPLES PD	10	0	0	4	0	14
NORTH OGDEN PD	33	0	3	11	1	48
NORTH SALT LAKE PD	107	0	2	15	1	125
OGDEN PD	1,782	4	84	167	6	2,043

CR	IMES AGA	INST PE	RSONS			
AGENCY	ASSAULT OFFENSE	HOMICIDE OFFENSES	KIDNAPPING/ ABDUCTION	SEX OFFENSES	SEX OFFENSES- NON-FORCIBLE	TOTAL
PLEASANT GROVE PD	78	1	2	17	1	99
PLEASANT VIEW PD	37	0	2	6	0	45
PRICE PD	29	0	1	6	0	36
PROVO PD	562	2	39	169	19	791
RIVERDALE PD	102	1	3	10	1	117
ROOSEVELT PD	176	0	9	37	4	226
ROY PD	309	2	23	66	5	405
SALT LAKE CITY PD	5,063	14	132	416	15	5,640
SANDY PD	762	0	17	87	0	866
SANTA CLARA/IVINS PUBLIC SAFETY	71	0	2	5	3	81
SARATOGA SPRINGS PD	75	0	5	10	2	92
SOUTH JORDAN PD	462	0	5	83	1	551
SOUTH OGDEN PD	85	2	6	29	2	124
SOUTH SALT LAKE PD	602	3	6	71	4	686
SOUTHERN UTAH UNIVERSITY PD	3	0	0	3	0	6
SPANISH FORK PD	54	0	1	14	1	70
SPRINGDALE PD	14	0	2	1	1	18
ST. GEORGE PD	590	0	36	95	10	731
SUNSET PD	47	0	0	7	0	54
SYRACUSE PD	90	0	3	20	4	117
TOOELE COUNTY SHERIFF*	88	0	8	22	0	118
TOOELE PD**	628	1	31	87	8	755
UINTAH COUNTY SHERIFF	103	0	0	34	5	142
UNIFIED POLICE DEPT OF GREATER SALT LAKE	2,612	17	34	376	7	3,046
UTAH STATE UNIVERSITY PD	5	0	0	5	0	10
UTAH COUNTY SHERIFF	173	1	9	43	4	230
UTAH DIVISION OF WILDLIFE						
RESOURCES	3	0	0	0	0	3
UTAH HIGHWAY PATROL	131	0	11	2	0	144
UTAH STATE PARKS AND RECREATION	8	0	1	2	0	11
UTAH TRANSIT AUTHORITY						
PD	101	1	0	8	0	110
VERNAL PD	124	0	4	27	2	157
WASATCH COUNTY SHERIFF	45	0	1	10	0	56
WASHINGTON CITY PD	140	0	5	28	4	177
WASHINGTON COUNTY SHERIFF	125	0	4	26	2	157
WEBER COUNTY SHERIFF	261	1	10	52	4	328

CRIMES AGAINST PERSONS												
AGENCY	ASSAULT OFFENSE	HOMICIDE OFFENSES	KIDNAPPING/ ABDUCTION	SEX OFFENSES	SEX OFFENSES- NON-FORCIBLE	TOTAL						
WEBER MORGAN NARCOTICS												
STRIKE FORCE	1	0	0	0	0	1						
WEST BOUNTIFUL PD	42	0	2	10	0	54						
WEST JORDAN PD	1,008	1	41	124	5	1,179						
WEST VALLEY CITY PD	2,159	10	115	222	12	2,518						
WOODS CROSS PD	46	0	0	14	9	69						
TOTAL	22,524	69	731	3,133	198	26,655						

*Tooele County Sheriff only submitted 10 months of data using the NIBRS system for 2016.

**Tooele PD only submitted 11 months of data using the NIBRS system for 2016.

Crimes Against Property

				CRI	MES AG.	AINST	PRO	PERTY					
Agency	Arson	Bribery	Burglary/Breaking & Entering	Counterfeiting/Forgery	Destruction/Damage/ Vandalism of Property	Embezzlement	Extortion/Blackmail	Fraud Offenses	Larceny/Theft Offenses	Motor Vehicle Theft	Robbery	Stolen Property Offenses	Total
BLUFFDALE PD	1	0	29	1	62	0	0	16	92	18	1	5	225
BOUNTIFUL PD	0	0	80	51	316	0	0	263	783	36	2	25	1,556
BRIGHAM YOUNG UNIVERSITY PD CACHE-RICH	0	0	0	0	43	0	0	9	189	2	0	1	244
DRUG TASK FORCE	0	0	0	0	0	0	0	0	1	0	0	0	1
CARBON COUNTY SHERIFF CENTERVILLE	2	0	22	1	40	1	0	9	70	2	1	1	149
PD	6	0	91	27	136	1	1	228	565	18	3	11	1,087
CLEARFIELD PD	3	0	117	8	328	5	0	81	514	47	3	1	1,107
CLINTON PD	0	0	64	9	94	0	0	121	292	13	0	5	598
DAVIS COUNTY TASK FORCE	0	0	0	14	0	0	0	36	0	0	0	0	50
DAVIS COUNTY SHERIFF	1	0	41	5	97	0	1	90	196	7	0	6	444
DRAPER PD	7	0	200	93	415	3	4	371	1,084	117	5	39	2,338
DUCHESNE COUNTY SHERIFF EMERY	2	0	71	8	119	0	0	42	258	38	0	7	545
COUNTY SHERIFF	1	0	23	5	28	0	0	3	84	8	0	2	154
FARMINGTON PD	8	0	45	28	135	0	0	150	493	12	3	19	893
GRANTSVILLE PD	0	1	41	12	71	0	2	54	126	14	1	4	326
HARRISVILLE PD	0	0	50	13	81	0	0	50	160	11	2	1	368
HELPER PD	0	0	9	2	12	0	0	4	26	3	0	1	57
HURRICANE PD	0	0	61	19	125	1	0	38	295	13	2	6	560

				CRI	MES AG.	AINST	PRO	PERTY					
Agency	Arson	Bribery	Burglary/Breaking & Entering	Counterfeiting/Forgery	Destruction/Damage/ Vandalism of Property	Embezzlement	Extortion/Blackmail	Fraud Offenses	Larceny/Theft Offenses	Motor Vehicle Theft	Robbery	Stolen Property Offenses	Total
KANAB PD	0	0	4	1	1	0	0	3	55	6	0	0	70
KANE COUNTY SHERIFF KAYSVILLE	0	0	2	1	9	0	0	4	12	7	0	0	35
PD	1	0	54	12	131	0	0	50	217	8	4	2	479
LAYTON PD	12	0	249	100	570	3	4	343	1,436	104	19	21	2,861
LINDON PD	0	0	1	0	3	0	0	3	10	0	0	2	19
LOGAN PD	5	0	119	17	433	2	1	231	875	42	5	2	1,732
MILLARD COUNTY SHERIFF	3	0	30	4	18	0	0	13	160	27	2	6	263
MOAB PD	1	0	15	2	59	0	0	11	59	6	0	2	155
MURRAY PD	6	0	463	156	1,188	5	1	526	2,861	421	69	0	5,696
MYTON PD	0	0	1	0	1	0	0	3	10	1	0	1	17
NAPLES PD	0	0	9	0	17	0	0	8	22	8	0	0	64
NORTH OGDEN PD	1	0	43	5	91	0	0	50	178	12	2	11	393
NORTH SALT LAKE PD	0	0	84	4	186	0	0	120	395	34	2	5	830
OGDEN PD	17	0	635	168	2,063	5	4	557	3,117	368	110	95	7,139
PLEASANT GROVE PD	0	0	42	11	125	1	0	43	225	9	0	2	458
PLEASANT VIEW PD	1	0	18	0	64	0	0	17	69	10	2	2	183
PRICE PD	1	0	60	11	90	1	0	25	320	2	2	3	515
PROVO PD	4	0	269	88	816	0	5	274	2,313	157	20	79	4,025
RIVERDALE PD	1	0	28	33	108	0	0	175	553	21	0	8	927
ROOSEVELT PD	1	0	50	12	65	0	0	73	287	17	7	1	513
ROY PD	2	0	139	21	365	1	1	169	510	59	5	16	1,288
SALT LAKE CITY PD	39	2	1,726	668	3,408	14	11	1,808	13,232	1,963	517	301	23,689
SANDY PD	13	0	591	216	790	24	2	710	2,370	244	48	101	5,109
SANTA CLARA/IVINS PUBLIC										_			
SAFETY	0	1	33	5	99	0	0	32	86	9	0	8	273
SARATOGA SPRINGS PD	1	0	54	2	142	0	0	45	184	9	0	3	440

				CRI	MES AG.	AINST	' PRO	PERTY					
Agency	Arson	Bribery	Burglary/Breaking & Entering	Counterfeiting/Forgery	Destruction/Damage/ Vandalism of Property	Embezzlement	Extortion/Blackmail	Fraud Offenses	Larceny/Theft Offenses	Motor Vehicle Theft	Robbery	Stolen Property Offenses	Total
SOUTH JORDAN PD	1	1	200	73	312	8	1	365	1,273	103	7	10	2,354
SOUTH OGDEN PD	0	0	65	33	139	2	0	72	241	34	6	16	608
SOUTH SALT LAKE PD SOUTHERN	4	0	246	82	836	2	2	228	1,322	379	58	57	3,216
UTAH UNIVERSITY PD	0	0	2	0	12	0	0	0	24	0	0	0	38
SPANISH FORK PD	1	0	76	8	296	0	0	126	449	19	4	8	987
SPRINGDALE PD	0	0	0	0	13	0	0	2	9	0	0	1	25
ST. GEORGE PD	5	1	353	81	925	З	0	335	1,443	123	15	59	3,343
SUNSET PD	0	0	18	3	42	0	0	28	79	2	0	0	172
SYRACUSE PD	0	0	43	25	197	1	0	157	269	6	1	5	704
TOOELE COUNTY SHERIFF	7	0	32	11	111	0	0	50	131	25	3	26	396
TOOELE PD UINTAH	12	0	211	46	476	0	0	202	926	174	16	0	2,063
COUNTY SHERIFF	0	0	68	5	151	0	0	41	181	33	1	3	483
UNIFIED POLICE DEPT OF GREATER													
SALT LAKE UTAH STATE UNIVERSITY	22	1	1,784	514	2,993	12	9	2,223	8,729	1,689	251	323	18,550
PD UTAH	3	0	3	0	37	0	3	7	30	0	0	0	83
COUNTY SHERIFF	1	0	60	9	226	0	1	78	321	22	0	15	733
UTAH DIVISION OF WILDLIFE RESOURCES	0	0	0	0	11	0	0	1	9	2	0	7	30
UTAH HIGHWAY PATROL	0	0	5	25	61	0	0	51	135	29	1	, 99	406
UTAH STATE PARKS AND RECREATION	2	0	2	0	6	0	0	1	29	2	1	3	46

				CRI	MES AG.	AINST	PRO	PERTY					
Agency	Arson	$\operatorname{Bribery}$	Burglary/Breaking & Entering	Counterfeiting/Forgery	Destruction/Damage/ Vandalism of Property	Embezzlement	Extortion/Blackmail	Fraud Offenses	Larceny/Theft Offenses	Motor Vehicle Theft	Robbery	Stolen Property Offenses	Total
UTAH TRANSIT AUTHORITY PD	2	0	5	4	307	0	0	16	864	56	16	2	1,272
VERNAL PD WASATCH	1	0	47	19	120	0	0	47	338	14	1	0	587
COUNTY SHERIFF	1	0	15	0	87	0	0	2	64	10	0	0	179
WASHINGTON CITY PD	1	1	65	23	148	0	0	91	433	23	1	22	808
WASHINGTON COUNTY SHERIFF	0	0	44	14	101	0	0	18	91	13	1	12	294
WEBER COUNTY SHERIFF	1	0	197	15	548	0	1	155	727	75	5	9	1,733
WEBER MORGAN NARCOTICS STRIKE FORCE	0	0	1	9	1	0	0	1	0	0	0	2	14
WEST BOUNTIFUL PD	2	0	16	4	41	1	0	31	120	14	1	13	243
WEST JORDAN PD	6	1	420	244	1,407	2	0	682	2,987	377	59	104	6,289
WEST VALLEY CITY PD	8	1	889	384	1,570	16	2	983	4,471	1,271	189	288	10,072
WOODS CROSS PD	0	0	28	6	43	0	0	22	158	11	2	2	272
Total	220	10	10,558	3,470	24,161	114	56	12,873	60,637	8,409	1,476	1,891	123,875

Crimes Against Society and NIBRS Totals

	CRI	MES AGA	INST SOCI	ETY			SS
Agency	Drug/ Narcotic Offenses	Gambling Offenses	Pornography /Obscene Material	Prostitution Offenses	Weapon Law Violations	Total	TOTAL NIBRS OFFENSES
BLUFFDALE PD	153	0	0	0	6	159	419
BOUNTIFUL PD	310	0	5	2	26	343	2,181
BRIGHAM YOUNG UNIVERSITY PD	1	0	0	0	0	1	269
CACHE-RICH DRUG TASK FORCE	194	0	0	0	9	203	204
CARBON COUNTY SHERIFF	58	0	2	0	3	63	241
CENTERVILLE PD	270	0	0	0	2	272	1,461
CLEARFIELD PD	204	0	8	1	24	237	1,663
CLINTON PD	137	0	1	0	3	141	848
DAVIS COUNTY TASK FORCE	74	0	0	0	5	79	129
DAVIS COUNTY SHERIFF	646	0	2	0	18	666	1,263
DRAPER PD	306	0	8	0	40	354	3,033
DUCHESNE COUNTY SHERIFF EMERY	175	0	8	0	12	195	913
COUNTY SHERIFF	56	0	0	0	10	66	268
FARMINGTON PD	159	0	0	1	7	167	1,189
GRANTSVILLE PD	119	0	1	0	22	142	561
HARRISVILLE PD	31	0	0	0	2	33	435
HELPER PD	44	0	0	0	1	45	111
HURRICANE PD	429	0	1	0	32	462	1,224
KANAB PD	17	0	1	0	0	18	118
KANE COUNTY SHERIFF	51	0	0	0	4	55	114
KAYSVILLE PD	125	0	13	0	3	141	738
LAYTON PD	609	0	23	1	44	677	4,402
LINDON PD	3	0	0	0	0	3	26

	CRI	MES AGA	INST SOCI	ETY			S
gency	Drug/ Narcotic Offenses	Gambling Offenses	Pornography /Obscene Material	Prostitution Offenses	Weapon Law Violations	Fotal	COTAL NIBRS)FFENSES
A		00			F F	<u> </u>	FU
LOGAN PD MILLARD COUNTY	515	0	22	0	34	571	2,610
SHERIFF MOAB PD	138	0	1	0	13 2	132	536 393
MURRAY PD	593	0	4	2	71	670	7,113
		0	4	0			
MYTON PD NAPLES PD	4 116	0	0	0	0	4	22 197
NAFLES FD NORTH OGDEN PD	125	0	1	0	5	131	572
NORTH SALT LAKE PD	108	0	4	0	6	118	1,073
OGDEN PD	1,377	1	11	2	213	1,604	10,786
PLEASANT GROVE PD	343	0	0	0	8	351	908
PLEASANT	20	0			2	22	260
VIEW PD	29	0	0	0	3	32	260
PRICE PD	307	0	3	0	9	319	870
PROVO PD	1,042	0	0		65	1,107	5,923
RIVERDALE PD	216	0	4	0	8	228	1,272
ROOSEVELT PD	206	0	0	0	5	211	950
ROY PD	321	0	4	0	18	343	2,036
SALT LAKE CITY PD	6,493	0	21	181	410	7,105	36,434
SANDY PD SANTA CLARA/IVINS	700	0	7	3	41	751	6,726
PUBLIC SAFETY	166	0	0	0	5	171	525
SARATOGA SPRINGS PD	187	0	0	0	11	198	730
SOUTH JORDAN PD	371	0	15	0	38	424	3,329
SOUTH OGDEN PD	303	0	1	2	24	330	1,062
SOUTH SALT LAKE PD SOUTHERN	742	0	4	2	43	791	4,694
UTAH UNIVERISTY PD	15	0	1	0	1	17	61
SPANISH FORK PD	107	0	0	1	6	114	1,171
SPRINGDALE PD	24	0	0	0	1	25	68

	CRI	MES AGAI	INST SOCI	ETY			SS
Agency	Drug/ Narcotic Offenses	Gambling Offenses	Pornography /Obscene Material	Prostitution Offenses	Weapon Law Violations	Total	TOTAL NIBRS OFFENSES
ST. GEORGE PD	1,121	0	10	25	54	1,210	5,284
SUNSET PD	45	0	0	0	3	48	274
SYRACUSE PD	107	0	6	0	7	120	941
TOOELE COUNTY SHERIFF	325	0	3	0	20	348	862
TOOELE PD	417	0	6	0	59	482	3,300
UINTAH COUNTY SHERIFF UNIFIED POLICE DEPT	393	0	6	0	29	428	1,053
OF GREATER SALT LAKE	1 010	4	12	39	216	2 1 0 1	רדד כר
UTAH STATE	1,910	4	12	39	210	2,181	23,777
UNIVERSITY PD	18	0	0	0	0	18	111
UTAH COUNTY SHERIFF	1,555	0	0	0	159	1,714	2,679
UTAH DIVISION OF WILDLIFE RESOURCES UTAH	30	0	0	0	56	86	119
HIGHWAY PATROL UTAH STATE	5,480	0	0	0	167	5,647	6,197
PARKS AND RECREATION	158	0	0	0	13	171	228
UTAH TRANSIT AUTHORITY PD	294	0	0	0	6	300	1,682
VERNAL PD	530	0	9	7	15	561	1,305
WASATCH COUNTY SHERIFF	275	0	1	0	4	280	515
WASHINGTON CITY PD	364	0	2	0	30	396	1,381
WASHINGTON COUNTY						350	
SHERIFF WEBER COUNTY	299	0	5	0	16	320	771
SHERIFF	288	0	3	2	34	327	2,388
WEBER MORGAN NARCOTICS STRIKE FORCE	262	0	0	0	21	283	298

	CRI	MES AGA	INST SOCI	ETY			3S
Agency	Drug/ Narcotic Offenses	Gambling Offenses	Pornography /Obscene Material	Prostitution Offenses	Weapon Law Violations	Total	TOTAL NIBRS OFFENSES
WEST BOUNTIFUL PD	59	0	0	0	2	61	358
WEST JORDAN PD	1,431	0	38	2	144	1,615	9,083
WEST VALLEY CITY PD	2,168	1	18	1	234	2,422	15,012
WOODS CROSS PD	80	0	1	0	1	82	423
Total	36,456	6	296	274	2,606	39,638	190,173

NIBRS Domestic Violence Analysis

The relationship shown in the following tables indicates the victim's relationship to the offender(s) e.g., "Spouse" indicates that the victim in the incident was the spouse of the offender.

* Other Family Member includes foster child.

		Do	mes	stic	Vi	olen	ce V	icti	m an	d W	eap	on An	aly	sis			
Relationship of victim to offender	Asphyxiation	Blunt Object	Drugs/Narcotics/Sleeping Pills	Fire/Incendiary Device	Firearm	Handgun	Knife/Cutting Instrument	Motor Vehicle	None	Other	Other Firearm	Personal Weapons	Poison	Rifle	Shotgun	Unknown	Total
Boyfriend/ Girlfriend	16	67	1	0	11	82	181	29	522	272	10	3,106	0	11	2	53	4,363
Child	0	15	4	1	5	37	45	8	500	297	1	1,696	0	1	1	42	2,653
Child of Boyfriend/ Girlfriend	1	0	0	0	4	11	8	0	76	13	0	174	0	2	0	8	297
Common- Law Spouse	2	1	0	0	2	0	7	1	19	20	2	93	0	0	0	1	148
Ex-Spouse	3	2	0	0	0	5	7	6	74	13	0	166	0	1	1	8	286
Grandchild	0	0	0	0	0	1	1	1	34	18	0	90	0	0	0	8	153
Grandparent	0	3	0	0	0	0	5	0	8	4	0	59	0	0	4	0	83
Homosexual Relationship	3	1	0	0	0	3	9	1	15	6	0	132	0	0	0	0	170
In-Law	0	5	0	0	2	2	7	0	37	16	0	148	0	0	0	3	220
Other Family Member	0	12	0	0	0	10	30	3	196	71	2	730	1	0	0	23	1,078
Parent	3	25	0	0	0	14	48	3	119	91	2	867	0	8	0	3	1,183
Sibling	1	26	0	0	3	25	49	2	154	104	0	944	0	2	0	15	1,325
Spouse	2	34	0	1	4	36	79	15	264	197	2	1,864	0	2	7	15	2,522
Stepchild	0	1	0	0	0	8	4	1	45	29	0	193	0	0	0	5	286
Stepparent	0	3	0	0	0	1	5	0	12	6	0	79	0	0	0	2	108
Stepsibling	0	0	0	0	0	0	0	0	3	2	0	47	0	0	0	0	52
Total	31	195 Cul	5	2	31	235	485	70	2,078	1,159	19	10,388	1	27	15	186	14,927

	D	omestic	Viol	ence Vio	ctim Iı	njuries			
Victim Relationship to Offender	Apparent Broken Bones	Apparent Minor Injury	Loss of Teeth	None	Other Major Injury	Possible Internal Injury	Severe Laceration	Unconsciousness	Grand Total
Boyfriend/ Girlfriend	15	2,192	3	1,464	92	36	38	30	3,870
Child	5	636	0	1,566	20	7	0	2	2,236
Child of Boyfriend/ Girlfriend	0	4	0	11	1	0	0	0	16
Common- law Spouse	0	64	0	65	4	0	0	1	134
Ex-Spouse	0	113	0	139	2	1	3	2	260
Grandchild	0	29	0	111	0	1	0	0	141
Grandparent	0	45	0	32	0	0	0	0	77
Homosexual Relationship	1	89	0	63	2	0	1	0	156
In Law	0	97	0	108	2	1	2	0	210
Other Family Member	3	395	0	541	7	13	6	0	965
Parent	1	501	1	566	14	1	7	5	1,096
Sibling	2	563	1	608	17	3	14	3	1,211
Spouse	4	1,322	1	891	38	21	15	14	2,306
Stepchild	1	87	0	152	9	1	0	0	250
Stepparent	1	54	0	44	0	1	2	1	103
Stepsibling	0	12	0	36	0	1	0	0	49
Grand Total	33	6,203	6	6,397	208	87	88	58	13,080

				Offer	ises Co	ommi	tted A	gainst]	Famil	ly Meml	oers				
Victim Relationship with Offender	Murder & Nonnegligent Manslaughter	Negligent Manslaughter	Kidnapping/Abduction	Forcible Rape	Forcible Sodomy	Sexual Assault with an Object	Forcible Fondling	Aggravated Assault	Arson	Simple Assault	Intimidation	Burglary/Breaking & Entering	Incest	Robbery	Total
Boyfriend/ Girlfriend	2	0	212	100	8	7	58	471	2	2,889	323	46	0	27	4,145
Child	2	0	97	28	32	2	208	142	0	1,721	333	40	1	3	2,570
Child of Boyfriend/ Girlfriend	0	0	0	0	1	0	9	142	0	5	1	0	0	0	17
Common- law Spouse	0	0	5	2	0	0	0	14	0	112	8	1	0	0	142
Ex-Spouse	1	0	51	8	1	1	2	18	0	166	145	15	0	0	408
Grandchild	0	0	5	5	3	0	40	5	0	83	15	0	1	0	157
Grandparent	0	0	1	0	0	0	0	9	0	66	7	0	0	1	84
Homosexual Relationship	2	0	4	0	4	0	2	18	1	127	13	1	0	0	172
In Law	0	0	2	3	1	0	7	20	0	173	36	2	1	0	245
Other Family Member	0	0	18	38	29	2	168	62	0	633	91	3	4	5	1,053
Parent	5	1	19	2	0	0	0	113	0	943	73	5	0	9	1,170
Sibling	0	0	8	26	26	1	152	143	0	841	88	4	6	3	1,298
Spouse	2	0	98	35	6	2	15	259	0	1,858	153	11	0	4	2,443
Stepchild	0	0	2	5	4	1	51	17	0	169	33	1	1	0	284
Stepparent	0	0	1	4	0	0	2	13	0	81	7	0	0	1	109
Stepsibling	0	0	1	3	5	0	26	1	0	13	2	0	0	0	51
Total	14	1	524	259	120	16	740	1,306	3	9,880	1,328	90	14	53	14,348

Group B Arrest Breakdown

			GROU	P B ARI	REST BRE	AKDOV	VN				
Agency	All Other Offenses	Bad Checks	Curfew/Loitering/ Vagrancy Violations	Disorderly Conduct	Driving Under the Influence	Drunkenness	Family Offenses, Nonviolent	Liquor Law Violations	Peeping Tom	Trespass of Real Property	Total
LOGAN PD	638	1	53	82	93	96	18	187	1	116	1,285
UTAH STATE UNIVERSITY PD	4	0	0	0	1	2	0	66	0	0	73
CACHE-RICH DRUG TASK FORCE*	2	0	0	0	0	0	0	2	0	0	4
CARBON COUNTY SHERIFF	0	0	0	33	9	0	41	6	0	6	95
PRICE PD	0	1	0	58	13	0	46	10	0	33	161
HELPER PD DAVIS COUNTY SHERIFF	0 438	0	0	<u>17</u> 6	65	0	8	62	0	0 30	<u>33</u> 613
BOUNTIFUL PD	299	0	3	15	73	24	4	18	0	17	453
CLEARFIELD PD	98	0	54	46	35	11	15	33	0	21	313
LAYTON PD CENTERVILLE PD	101 352	1	43	67 2	97 33	65 0	20	37 16	3	67 2	501 407
FARMINGTON PD	193	0	1	5	20	13	2	10	0	5	251
KAYSVILLE PD	67	0	0	9	21	7	2	7	0	1	114
NORTH SALT LAKE PD SUNSET PD	60 5	1	6	2	22 5	10 4	0	16 2	0	4	121 20
WEST BOUNTIFUL PD	54	0	0	0	9	2	1	1	0	2	69
CLINTON PD	22	0	0	6	8	3	2	12	0	1	54
SYRACUSE PD	101	2	17	4	7	3	5	12	0	8	159
DAVIS COUNTY TASK FORCE	0	0	0	0	0	0	1	0	0	0	1
DUCHESNE COUNTY SHERIFF	254	1	4	14	14	10	21	8	0	11	337

			GROU	P B ARI	REST BRE	AKDOV	VN				
Agency	All Other Offenses	Bad Checks	Curfew/Loitering/ Vagrancy Violations	Disorderly Conduct	Driving Under the Influence	Drunkenness	Family Offenses, Nonviolent	Liquor Law Violations	Peeping Tom	Trespass of Real Property	Total
ROOSEVELT PD	215	4	12	33	21	19	14	7	0	7	332
MYTON PD	12	0	0	1	0	1	0	0	0	0	14
EMERY COUNTY SHERIFF	105	0	0	0	18	1	2	7	0	3	146
MOAB PD	105	0	3	8	26	0	2	1	0	5	140
SOUTHERN UTAH UNIVERSITY PD	5	0	0	0	0	2	0	2	0	0	9
KANE COUNTY SHERIFF	7	1	0	1	2	3	2	7	0	1	24
KANAB PD	5	0	5	4	7	12	0	0	0	2	35
MILLARD COUNTY SHERIFF UNIFIED POLICE DEPT OF GREATER	22	0	0	15	27	10	1	17	0	8	100
SALT LAKE	1,411	0	0	106	330	265	85	134	0	241	2,572
MURRAY PD	146	1	0	50	67	108	52	7	0	63	494
SALT LAKE CITY PD	4,018	4	3	226	506	779	112	397	0	1,686	7,731
SOUTH SALT LAKE PD	327	0	7	36	119	69	22	38	0	31	649
SANDY PD	788	2	0	37	853	17	43	18	1	56	1,815
WEST JORDAN PD	172	0	9	104	194	0	68	54	0	25	626
DRAPER PD SOUTH	98	0	2	10	48	11	23	23	0	14	229
JORDAN PD	56	1	4	12	49	4	9	25	0	0	160
BLUFFDALE PD WEST	43	0	4	0	26	1	2	17	0	4	97
VALLEY CITY PD	165	1	7	284	243	203	10	44	0	99	1,056
UTAH TRANSIT AUTHORITY PD	94	0	0	14	4	2	0	194	0	147	455
		. <u> </u>	1			_	-				

			GROU	P B ARI	REST BRE	AKDOV	VN				
Agency	All Other Offenses	Bad Checks	Curfew/Loitering/ Vagrancy Violations	Disorderly Conduct	Driving Under the Influence	Drunkenness	Family Offenses, Nonviolent	Liquor Law Violations	Peeping Tom	Trespass of Real Property	Total
TOOELE COUNTY SHERIFF	286	0	2	10	72	18	11	33	0	7	439
TOOELE PD GRANTSVILLE PD	441 186	5 0	0	53 11	51 35	35 0	8	27	0	20 4	640 240
UINTAH COUNTY SHERIFF VERNAL PD	749 765	1	6	20	35	0	8	107 113	0	10	936 1,017
NAPLES PD	119	0	0	2	6	0	0	13	0	1	141
UTAH COUNTY SHERIFF	352	0	0	38	199	13	9	457	0	57	1,125
PLEASANT GROVE PD PROVO PD	194 186	0	0	51 93	64 72	7	6 18	33 84	0	8	363 649
SPANISH FORK PD BRIGHAM YOUNG UNIVERSITY	367	0	0	59	29	24	12	46	0	56	593
PD	7	0	0	1	0	0	0	0	0	11	19
LINDON PD	12	0	0	0	1	0	0	0	0	0	13
SARATOGA SPRINGS PD	99	0	4	6	34	1	4	23	0	20	191
WASATCH COUNTY SHERIFF	369	0	0	7	23	14	2	21	0	12	448
WASHINGTON COUNTY SHERIFF	291	0	2	7	38	10	0	30	0	3	381
ST GEORGE PD	665	0	57	78	138	117	8	175	0	74	1,312
HURRICANE PD	173	0	25	11	33	11	0	36	0	11	300
WASHINGTON CITY PD	122	0	14	10	32	11	0	37	0	10	236
SANTA CLARA/IVINS PUBLIC SAFETY	122	0	6	11	22	7	0	16	0	6	190

			GROU	P B ARF	REST BRE	CAKDOV	VN				
Agency	All Other Offenses	Bad Checks	Curfew/Loitering/ Vagrancy Violations	Disorderly Conduct	Driving Under the Influence	Drunkenness	Family Offenses, Nonviolent	Liquor Law Violations	Peeping Tom	Trespass of Real Property	Total
WEBER COUNTY SHERIFF	132	1	19	22	64	15	13	13	2	12	293
OGDEN PD	359	0	13	74	164	161	32	43	3	131	980
ROY PD	84	0	0	20	52	12	10	18	3	9	208
SOUTH OGDEN PD	95	0	0	31	25	5	5	2	2	4	169
NORTH OGDEN PD	18	0	0	7	4	5	3	0	0	3	40
RIVERDALE PD	56	2	0	12	15	17	7	6	3	3	121
HARRISVILLE PD	3	0	0	7	22	2	1	4	1	0	40
PLEASANT VIEW PD	3	0	0	5	3	6	0	0	0	2	19
WEBER MORGAN NARCOTICS STRIKE FORCE**	16	0	0	3	1	1	1	0	1	2	25
UTAH DIVISION OF WILDLIFE RESOURCES	58	0	0	0	6	0	0	1	0	7	72
UTAH STATE PARKS AND RECREATION	56	0	0	0	20	2	0	11	0	0	89
HIGHWAY PATROL	2,245	0	0	5	2,294	17	4	272	0	2	4,839
Totals	19,124	35	392	2,028	6,664	2,330	807	3,124	20	3,374	37,898

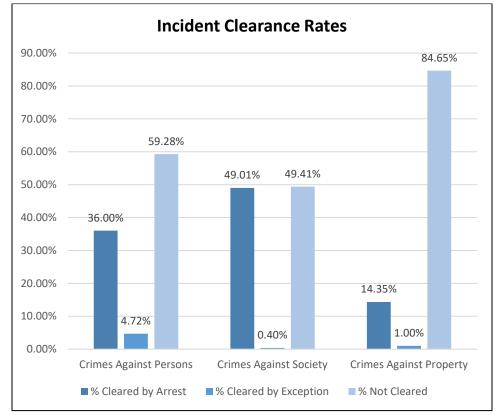
*Crimes reported by this agency may have occurred in either Cache or Rich counties.

**Crimes reported by this agency may have occurred in either Weber or Morgan counties.

Group B Arrestee by Sex										
		Percentage		Percentage						
Offense	Female	of Female	Male	of Male	Total					
All Other Offenses	5,390	50.13%	13,734	50.59%	19,124					
Bad Checks	15	0.14%	20	0.07%	35					
Curfew/Loitering/Vagrancy										
Violations	144	1.34%	248	0.91%	392					
Disorderly Conduct	553	5.14%	1,475	5.43%	2,028					
Driving Under the Influence										
- DUI	2,021	18.80%	4,643	17.10%	6,664					
Drunkenness	503	4.68%	1,827	6.73%	2,330					
Family Offenses, Nonviolent	219	2.04%	588	2.17%	807					
Liquor Law Violations	1,016	9.45%	2,108	7.77%	3,124					
Peeping Tom	2	0.02%	18	0.07%	20					
Trespass	889	8.27%	2,485	9.15%	3,374					
Total	10,752	100.00%	27,146	100.00%	37,898					

Group B Arrestees by Race													
Offense	Asian	Percentage of Asian	Black	Percentage of Black	American Indian or Alaska Native	Percentage of American Indian or Alaska Native	Native Hawaiian or Other Pacific Islander	Percentage of Native Hawaiian or Other Pacific Islander	Unknown	Percentage of Unknown	White	Percentage of White	Total
All Other Offenses	383	43.52%	965	51.14%	808	43.51%	0	0.00%	1,483	48.09%	15,485	51.30%	19,124
Bad Checks	0	0.00%	2	0.11%	0	0.00%	0	0.00%	0	0.00%	33	0.11%	35
Curfew/Loitering/ Vagrancy Violations Disorderly Conduct	2	0.23%	12 139	0.64%	8	0.43%	0	0.00%	37	1.20%	333 1,583	1.10%	392 2,028
Driving Under the Influence	164	18.64%	206	10.92%	158	8.51%	0	0.00%	662	21.47%	5,474	18.13%	6,664
Drunkenness	61	6.93%	129	6.84%	373	20.09%	0	0.00%	162	5.25%	1,605	5.32%	2,330
Family Offenses, Nonviolent	29	3.30%	30	1.59%	26	1.40%	0	0.00%	55	1.78%	667	2.21%	807
Liquor Law Violations	119	13.52%	138	7.31%	240	12.92%	1	50.00%	307	9.95%	2,319	7.68%	3,124
Peeping Tom	0	0.00%	2	0.11%	1	0.05%	0	0.00%	1	0.03%	16	0.05%	20
Trespass of Real Property	75	8.52%	264	13.99%	139	7.49%	0	0.00%	223	7.23%	2,673	8.85%	3,374
Total	880	100.00%	1,887	100.00%	1,857	100.00%	2	100.00%	3,084	100.00%	30,188	100.00%	37,898

Since only **72** of the reporting agencies submit NIBRS data, NIBRS statistics reflect only crimes reported by those jurisdictions. They do not reflect statewide data.



Clearance Rates

An offense cleared in 2016 may have occurred in a previous year.

Clearance by Arrest: The FBI's UCR program states that "an offense is cleared by arrest or solved for crime reporting purposes when at least one person is (1) arrested; (2) charged with the commission of the offense; and (3) turned over to the court for prosecution (whether following arrest, court summons, or police notice)". Although no physical arrest is made, a clearance may be reported when the offender is a person under 18 years of age and is cited to appear in juvenile court or before other juvenile authorities.

Clearance by Exception: The FBI's UCR program states that "in certain situations, law enforcement is not able to follow the three outlined steps under 'clearance by arrest' to clear offenses known to them", however; if the following questions can be answered 'yes', the offense is considered to be 'cleared by exception'.

- 1. Has the investigation definitely established the identity of the offender?
- 2. Is there enough information to support an arrest, charge, and turning over to the court for prosecution?
- 3. Is the exact location of the offender known so that the subject could be taken into custody now?
- 4. Is there some reason outside law enforcement control that precludes arresting, charging, and prosecuting the offender?

Offense	Number of Incidents	Number of Incidents Cleared by Arrest	Number of Incidents Cleared by Exception	Total Cleared	Percent Cleared
Crimes Against Persons					
Assault Offenses	22,524	8,826	974	9,800	43.51%
Homicide Offenses	68	40	2	42	61.76%
Kidnapping/Abduction	731	299	26	325	44.46%
Sex Offenses - Forcible	3,133	393	241	634	20.24%
Sex Offenses - Nonforcible	198	38	14	52	26.26%
Crimes Against Persons	26,654	9,596	1,257	10,853	40.72%
Crimes Against Society					
Drug/Narcotic Offenses	36,456	18,575	119	18,694	51.28%
Gambling Offenses	6	0	10	10	166.67%
Pornography/Obscene Material	296	53	0	53	17.91%
Prostitution Offenses	274	163	5	168	61.31%
Weapon Law Violations	2,606	635	25	660	25.33%
Crimes Against Society	39,638	19,426	159	19,585	49.41%
Crimes Against Property					
Arson	220	53	1	54	24.55%
Bribery	10	2	0	2	20.00%
Burglary/Breaking & Entering	10,558	798	87	885	8.38%
Counterfeiting/Forgery	3,470	525	43	568	16.37%
Destruction/Damage/Vandalism of Property	24,161	2,357	338	2,695	11.15%
Embezzlement	114	15	7	22	19.30%
Extortion/Blackmail	56	1	0	1	1.79%
Fraud Offenses	12,873	578	133	711	5.52%
Larceny/Theft Offenses	60,638	11,912	497	12,409	20.46%
Motor Vehicle Theft	8,409	349	91	440	5.23%
Robbery	1,476	372	29	401	27.17%
Stolen Property Offenses	1,891	817	14	831	43.95%
Crimes Against Property	123,876	17,779	1,240	19,019	15.35%
Total	190,168	46,801	2,656	49,457	26.01%

Since only 72 of the reporting agencies submit NIBRS data, NIBRS statistics reflect only crimes reported by those jurisdictions. They do not reflect statewide data. Criminal incidents reported by the Utah Transit Authority PD, Utah State Parks and Recreation, Utah Division of Wildlife Resources and Utah Highway Patrol may have occurred anywhere in the state where the agencies have jurisdiction. For a list of all agencies that submit NIBRS data, see page 16.

Summary Reporting

The information in this section is presented in the Summary format. Information from NIBRS agencies is converted into what that agency would have submitted had it been a Summary agency. This allows for a more direct comparison between agencies.

Crime Rate per 1,000 indicates how many crimes occurred per every 1,000 residents of the jurisdiction. However, this does not always reflect an accurate picture of crime in the jurisdiction; it also does not necessarily mean that the residents of that jurisdiction are more or less likely to commit crime than residents of other jurisdictions.

Colleges and universities with their own police departments submit information about crimes that occur on campus property. However, these agencies have a "zero" population, as the U.S. Census Bureau considers the students to be residents of the city or unincorporated area in which they live. Crimes reported by campus police departments are not always committed by students of the school. Many events that occur on a college campus can bring non-students onto the school's property. The makeup of the area immediately surrounding the college must also be taken into consideration.

Some agencies submitting data to Utah's UCR database include agencies that cover more than one city or county. Such agencies include Utah State Parks and Recreation, Utah Transit Authority PD, Utah Highway Patrol, Utah Division of Wildlife Resources, drug task forces, and other such agencies.

Throughout the course of a calendar year, existing law enforcement agencies could disband and new agencies could be formed. Some agencies do not always submit a full **12** months of data, while some agencies submit a combination of both Summary and NIBRS data.

The Arrest Data by Agency and the Adult and Juvenile Arrest totals are also presented in the Summary format so that more direct comparisons can be made between agencies.

Index Crimes by Agency

Data for the Index Crimes by Agency is compiled from information that local agencies submit to BCI. Refer to the Glossary section for definitions of the offenses listed below. Offenses are defined according to the FBI UCR definitions, which may vary from the state crime statutes. Data seen here is reported as if each agency reported data using the Summary format.

AGENCYNAME	POPULATION	HOMICIDE	RAPE	ROBBERY	AGGRAVATED ASSAULT	BURGLARY	LARCENY	MOTOR VEHICLE THEFT	ARSON	INDEX CRIME TOTALS	CRIME RATE PER 1,000
BEAVER COUNTY SHERIFF	6,463	1	0	0	0	29	81	9	4	124	19.19
BOX ELDER COUNTY SHERIFF	15,802	0	7	0	11	61	148	19	0	246	15.57
BRIGHAM CITY PD	18,975	0	11	5	22	121	325	26	8	518	27.30
TREMONTON PD	8,426	0	4	1	5	42	129	15	1	197	23.38
GARLAND PD	2,492	0	0	0	0	9	32	4	0	45	18.06
MANTUA PD	786					No Dat	a Submitte	d			
WILLARD PD	1,812	0	0	0	2	21	23	1	0	47	25.94
PERRY PD	4,846	0	0	3	3	13	100	5	0	124	25.59
BOX ELDER COUNTY TOTALS	53,139	0	22	9	43	267	757	70	9	1,177	22.15
CACHE COUNTY SHERIFF	45,828	0	7	2	8	56	162	19	0	254	5.54
LOGAN PD	50,676	1	15	5	35	118	711	25	5	915	18.06
NORTH PARK PD	15,103	0	6	0	0	26	169	15	3	219	14.50
SMITHFIELD PD	11,146	2	5	1	0	5	26	5	0	44	3.95
UTAH STATE UNIVERSITY PD		0	4	0	0	3	30	0	3	40	0.00
CACHE-RICH DRUG TASK FORCE		0	0	0	0	0	1	0	0	1	0.00
CACHE COUNTY TOTALS	122,753	3	37	8	43	208	1,099	64	11	1,473	12.00
CARBON COUNTY SHERIFF	6,752	0	0	1	8	21	62	2	2	96	14.22
PRICE PD	8,371	0	3	2	4	57	297	2	1	366	43.72
HELPER PD	2,095	0	0	0	1	8	25	3	0	37	17.66
WELLINGTON PD	1,609					No Dat	a Submitte	d			
EAST CARBON PD	1,572	0	0	0	3	5	14	1	0	23	14.63
UTAH STATE UNIVERSITY- EASTERN PD		0	1	0	0	1	11	0	0	13	0.00

AGENCYNAME	POPULATION	HOMICIDE	RAPE	ROBBERY	AGGRAVATED ASSAULT	BURGLARY	LARCENY	MOTOR VEHICLE THEFT	ARSON	INDEX CRIME TOTALS	CRIME RATE PER 1,000
CARBON COUNTY TOTALS	20,399	0	4	3	16	92	409	8	3	535	26.23
DACOFTT COUNTY											
DAGGETT COUNTY SHERIFF	1,095					No Dat	a Submitte	d			
DAVIS COUNTY SHERIFF	27,485	0	8	0	10	41	194	5	1	259	9.42
BOUNTIFUL PD	44,078	1	15	2	24	81	603	55	0	781	17.72
CLEARFIELD PD	30,855	0	13	3	13	123	506	40	3	701	22.72
LAYTON PD	75,655	0	43	19	89	246	1,388	87	12	1,884	24.90
CENTERVILLE PD	17,286	1	7	3	19	117	491	26	6	670	38.76
FARMINGTON PD	23,140	0	5	3	7	44	415	17	8	499	21.56
KAYSVILLE PD	31,243	0	8	4	10	52	212	7	2	295	9.44
NORTH SALT LAKE PD	20,301	0	2	2	13	85	280	25	0	407	20.05
SUNSET PD	5,234	0	2	0	0	18	79	1	0	100	19.11
WEST BOUNTIFUL PD	5,574	0	3	1	2	16	113	16	2	153	27.45
WOODS CROSS PD	11,351	0	2	2	1	32	157	11	0	205	18.06
CLINTON PD	21,672	0	4	0	4	66	290	11	0	375	17.30
SYRACUSE PD	28,407	0	5	1	7	43	256	6	0	318	11.19
DAVIS COUNTY TASK FORCE						See NH	BRS Section	n			
DAVIS COUNTY TOTALS	342,281	2	117	40	199	964	4,984	307	34	6,647	19.42
DUCHESNE COUNTY SHERIFF	12,808	2	10	0	34	86	209	52	2	395	30.84
ROOSEVELT PD	6,905	0	14	7	10	47	255	29	1	363	52.57
MYTON PD	624	0	0	0	0	1	9	2	0	12	19.23
DUCHESNE COUNTY TOTALS	20,337	2	24	7	44	134	473	83	3	770	37.86
	20,337	۷	24	1		134	475	05	J	//0	57.00
EMERY COUNTY SHERIFF	10,216	3	2	0	16	22	72	12	1	128	12.53
GARFIELD COUNTY	4 096					N- D-4	- S				
SHERIFF	4,986					no Dat	a Submitte				
GRAND COUNTY SHERIFF	4,337	0	0	1	6	6	25	9	0	47	10.84
MOAB PD	5,242	0	6	0	26	14	53	10	1	110	20.98
GRAND COUNTY TOTALS	9,579	0	6						1	110	
ORAND COUNTY TOTALS	9,579	0	0	1	32	20	78	19	T	157	16.39

AGENCYNAME	POPULATION	HOMICIDE	RAPE	ROBBERY	AGGRAVATED ASSAULT	BURGLARY	LARCENY	MOTOR VEHICLE THEFT	ARSON	INDEX CRIME TOTALS	CRIME RATE PER 1,000
IRON COUNTY SHERIFF	9,071	0	3	1	21	57	70	19	2	173	19.07
CEDAR CITY PD	31,223	1	13	3	50	116	484	35	0	702	22.48
PAROWAN PD	2,986	0	1	0	8	8	20	6	0	43	14.40
SOUTHERN UTAH UNIVERSITY PD		0	0	0	0	2	22	0	0	24	0.00
BRIAN HEAD MARSHAL	89	0	1	0	0	6	26	1	0	34	382.02
ENOCH PD	6,568	0	3	0	29	16	33	9	0	90	13.70
IRON COUNTY TOTALS	49,937	1	21	4	108	205	655	70	2	1,066	21.35
JUAB COUNTY SHERIFF	5,226	0	0	0	6	14	65	9	0	94	17.99
NEPHI PD	5,784	0	1	0	3	25	114	9	1	153	26.45
JUAB COUNTY TOTALS	11,010	0	1	0	9	39	179	18	1	247	22.43
KANE COUNTY SHERIFF	2,328	0	3	0	10	1	11	7	0	32	13.75
KANAB PD	4,526	0	0	0	18	4	48	3	0	73	16.13
BIG WATER MARSHAL	480	0	0	0	0	1	1	0	0	2	4.17
KANE COUNTY TOTALS	7,334	0	3	0	28	6	60	10	0	107	14.59
MILLARD COUNTY SHERIFF	12,694	0	3	2	42	28	160	21	3	259	20.40
MORGAN COUNTY SHERIFF	11,437					No Dat	a Submitte	d	-	[
PIUTE COUNTY SHERIFF	1,466	0	0	0	2	6	7	0	0	15	10.23
RICH COUNTY SHERIFF	2,319	0	0	0	2	14	18	0	0	34	14.66
UNIFIED POLICE DEPT OF GREATER SALT LAKE	344,798	17	130	249	598	1,834	8,604	1,609	22	13,063	37.89
MURRAY PD	49,230	0	39	69	155	464	2,765	268	6	3,766	76.50
SALT LAKE CITY PD	193,744	14	211	511	1,145	1,790	12,954	1,716	40	18,381	94.87
SOUTH SALT LAKE PD	24,630	3	28	58	116	336	1,285	348	4	2,178	88.43
SANDY PD	95,836	0	41	48	69	579	2,328	231	13	3,309	34.53
WEST JORDAN PD	113,699	1	35	59	240	414	2,896	324	6	3,975	34.96
UNIVERSITY OF UTAH PD		1	2	0	9	59	357	21	1	450	0.00
DRAPER PD	47,328	0	23	5	41	199	1,052	175	7	1,502	31.74

AGENCYNAME	NOLLATION	HOMICIDE	RAPE	ROBBERY	AGGRAVATED ASSAULT	BURGLARY	LARCENY	MOTOR VEHICLE THEFT	ARSON	INDEX CRIME TOTALS	CRIME RATE PER 1,000
SOUTH JORDAN PD	69,034	0	23	7	37	199	1,264	98	1	1,629	23.60
BLUFFDALE PD	11,809	0	0	1	10	28	82	15	1	137	11.60
ALTA MARSHAL	387					No Dat	a Submitte	d			
WEST VALLEY CITY PD	136,574	10	97	188	573	869	4,365	1,136	8	7,246	53.06
GRANITE SCHOOL DISTRICT PD COTTONWOOD HEIGHTS PD	34,285	0	0	2	10	18	146	2	12 0	190 958	0.00
SALT LAKE COUNTY TOTALS	1,121,354	46	634	1,210	3,025	6,939	38,823	5,986	121	56,784	50.64
	1,121,304	40	054	1,210	3,025	0,939	30,023	5,500	171	50,764	50.04
SAN JUAN COUNTY SHERIFF	10,646	1	0	1	5	16	52	5	1	81	7.61
BLANDING PD	4,036	0	1	0	3	11	43	3	0	61	15.11
MONTICELLO PD	2,213	0	0	0	2	3	20	0	0	25	11.30
SAN JUAN COUNTY TOTALS	16,895	1	1	1	10	30	115	8	1	167	9.88
SANPETE COUNTY SHERIFF	9,336	0	7	0	15	33	102	10	0	167	17.89
CENTERFIELD PD	1,416	0	0	0	0	0	6	0	0	6	4.24
EPHRAIM PD	7,072					No Dat	a Submitte	d			
FAIRVIEW PD	1,288	0	1	0	2	0	5	1	0	9	6.99
FOUNTAIN GREEN PD	1,104	0	0	0	0	0	2	0	0	2	1.81
GUNNISON PD	3,325		1			No Dat	a Submitte	d			
MORONI PD	1,482	0	0	0	0	0	0	4	0	4	2.70
MT. PLEASANT PD	3,363	0	0	0	0	12	25	3	0	40	11.89
SPRING CITY PD	1,023	0	0	0	0	2	34	0	0	36	35.19
SNOW COLLEGE PD		0	0	0	0	0	5	0	0	5	0.00
SANPETE COUNTY TOTALS	29,409	0	8	0	17	47	179	18	0	269	9.15
SEVIER COUNTY SHERIFF	10,993	1	3	0	11	29	108	12	0	164	14.92
RICHFIELD PD	7,723	0	3	1	3	22	252	8	0	289	37.42
SALINA PD	2,551	0	1	0	1	15	82	3	0	102	39.98
SEVIER COUNTY TOTALS	21,267	1	7	1	15	66	442	23	0	555	26.10
SUMMIT COUNTY SHERIFF	29,899	0	6	4	15	55	390	27	2	499	16.69
KAMAS PD	2,109	0	0	0	4	4	15	3	0	26	12.33
PARK CITY PD	8,299	0	5	3	14	29	238	11	0	300	36.15

AGENCYNAME	POPULATION	HOMICIDE	RAPE	ROBBERY	AGGRAVATED ASSAULT	BURGLARY	LARCENY	MOTOR VEHICLE THEFT	ARSON	INDEX CRIME TOTALS	CRIME RATE PER 1,000
SUMMIT COUNTY TOTALS	40,307	0	11	7	33	88	643	41	2	825	20.47
TOOELE COUNTY SHERIFF	19,486	0	5	3	16	32	126	39	7	228	11.70
TOOELE PD	33,762	1	23	16	102	207	886	266	12	1,513	44.81
GRANTSVILLE PD	10,459	0	1	1	16	40	113	21	0	192	18.36
STOCKTON PD	1,126	0	0	0	1	4	0	1	0	6	5.33
TOOELE COUNTY TOTALS	64,833	1	29	20	135	283	1,125	327	19	1,939	29.91
UINTAH COUNTY SHERIFF	23,562	0	5	1	16	67	158	33	0	280	11.88
VERNAL PD	10,681	0	3	1	24	45	289	13	1	376	35.20
NAPLES PD	2,130	0	0	0	1	9	21	8	0	39	18.31
UINTAH COUNTY TOTALS	36,373	0	8	2	41	121	468	54	1	695	19.11
UTAH COUNTY SHERIFF	59,311	1	8	0	27	85	315	21	1	458	7.72
AMERICAN FORK/CEDAR HILLS PD	28,770	1	8	7	8	101	715	42	0	882	30.66
LEHI PD	61,130	0	36	8	33	130	599	40	1	847	13.86
OREM DPS	97,499	0	26	18	21	209	2,116	122	3	2,515	25.80
PAYSON PD	19,810	0	2	1	10	44	386	15	0	458	23.12
PLEASANT GROVE PD	38,756	1	1	0	11	42	204	7	0	266	6.86
PROVO PD	116,868	2	41	20	79	264	2,300	142	4	2,852	24.40
SPANISH FORK PD	38,861	0	3	4	3	76	445	21	1	553	14.23
SPRINGVILLE PD	33,044	0	7	2	19	86	544	37	4	699	21.15
LONE PEAK PD	29,008	0	0	0	4	38	124	18	0	184	6.34
SALEM PD	9,358	0	0	0	0	1	56	1	0	58	6.20
SANTAQUIN/GENOLA PD	12,546	0	3	0	2	27	104	5	0	141	11.24
BRIGHAM YOUNG UNIVERSITY PD		0	1	0	0	0	189	1	0	191	0.00
LINDON PD	10,939	0	0	0	0	1	10	0	0	11	1.01
MAPLETON PD	9,512	0	1	0	1	10	58	1	0	71	7.46
UTAH VALLEY UNIVERSITY PD		0	1	2	1	4	76	0	0	84	0.00
UTAH COUNTY MAJOR CRIMES TASK FORCE		0	0	0	0	0	3	1	0	4	0.00
SARATOGA SPRINGS PD	26,887	0	8	0	12	54	145	7	1	227	8.44
UTAH COUNTY TOTALS	592,299	5	146	62	231	1,172	8,389	481	15	10,501	17.73

AGENCYNAME	POPULATION	HOMICIDE	RAPE	ROBBERY	AGGRAVATED ASSAULT	BURGLARY	LARCENY	MOTOR VEHICLE THEFT	ARSON	INDEX CRIME TOTALS	CRIME RATE PER 1,000
WASATCH COUNTY SHERIFF	15,559	0	2	0	12	14	56	7	1	92	5.91
HEBER CITY PD	14,969	0	4	2	10	27	131	23	2	199	13.29
WASATCH COUNTY TOTALS	30,528	0	6	2	22	41	187	30	3	291	9.53
WASHINGTON COUNTY SHERIFF	13,471	0	10	1	23	43	82	11	0	170	12.62
ST. GEORGE PD	82,318	0	45	14	112	351	1,003	98	5	1,628	19.78
HURRICANE PD	16,159	0	6	2	16	60	262	13	0	359	22.22
LA VERKIN PD	4,246	0	0	0	5	16	57	11	0	89	20.96
SPRINGDALE PD	570	0	2	0	2	8	27	1	0	40	70.18
WASHINGTON CITY PD	25,339	0	8	1	33	64	433	22	1	562	22.18
HILDALE PD	2,945					No Dat	a Submitte	d			
DIXIE STATE UNIVERSITY PD		No Data Submitted									
SANTA CLARA/IVINS PUBLIC SAFETY WASHINGTON COUNTY	15,197	0	0	0	3	32	79	7	0	121	7.96
TOTALS	160,245	0	71	18	194	574	1,943	163	6	2,969	18.53
WAYNE COUNTY SHERIFF	2,702					No Dat	a Submitte	d			
WEBER COUNTY SHERIFF	61,971	1	11	4	20	194	675	68	1	974	15.72
OGDEN PD	86,701	4	53	110	318	642	3,094	294	17	4,532	52.27
ROY PD	38,201	2	10	5	29	137	475	52	2	712	18.64
SOUTH OGDEN PD	17,094	2	8	4	8	63	234	31	0	350	20.48
NORTH OGDEN PD	18,791	0	2	2	1	41	172	11	1	230	12.24
RIVERDALE PD	8,710	1	7	0	7	39	547	20	1	622	71.41
WEBER STATE UNIVERSITY PD		0	0	0	0	0	7	0	0	7	0.00
HARRISVILLE PD	6,376	0	1	3	2	51	183	7	0	247	38.74
PLEASANT VIEW PD	9,716	0	2	2	6	29	77	10	1	127	13.07
WEBER MORGAN NARCOTICS STRIKE FORCE	0	0	0	0	1	1	0	0	0	2	0.00
WEBER COUNTY TOTALS	247,560	10	94	130	392	1,197	5,464	493	23	7,803	31.52
UTAH DIVISION OF WILDLIFE RESOURCES		0	0	0	0	0	9	4	0	13	0.00
UTAH STATE PARKS AND RECREATION		0	1	1	1	2	29	3	2	39	0.00

AGENCYNAME	NOITAION	HOMICIDE	RAPE	ROBBERY	AGGRAVATED ASSAULT	BURGLARY	LARCENY	MOTOR VEHICLE THEFT	ARSON	INDEX CRIME TOTALS	CRIME RATE PER 1,000
UTAH HIGHWAY PATROL		0	0	1	68	5	129	45	0	248	0.00
UTAH TRANSIT AUTHORITY PD		1	3	16	6	5	862	56	2	951	0.00
STATE AGENCY TOTALS	0	1	4	18	75	12	1,029	108	4	1,251	0.00
GRAND TOTALS	3,051,217	77	1,259	1,545	4,774	12,604	67,839	8,423	267	96,788	31.72

Arrest Data by Agency

Arrest data counts the number of persons arrested, not the number of charges that person is arrested for; nor does it count the number of offenses cleared by the arrest. If a person is arrested for more than one offense the reporting agency counts only the arrest for the most serious charge. An adult is a person 18 years of age or older; a juvenile is a person aged 17 or younger. Law enforcement agencies will report only those arrests made for offenses that occurred within their own jurisdictions.

AGENCY	POPULATION	ADULT	JUVENILE	TOTAL ARRESTS	ADULT ARRESTS PER 1,000	JUVENILE ARRESTS PER 1,000
DEAVED COUNTY SHEDIEE	6,463	158	29	187	24.45	4.49
BEAVER COUNTY SHERIFF	0,405	120	29	107	24.45	4.49
BOX ELDER COUNTY SHERIFF BRIGHAM CITY PD	15,802 18,975	160 243	44	204	10.13 12.81	2.78
TREMONTON PD	8,426	139	47	186	16.50	5.58
GARLAND PD	2,492	135	13	30	6.82	5.22
MANTUA PD	786			Data Submi		5.22
WILLARD PD	1,812	43	0	43	23.73	0.00
PERRY PD	4,846	55	0	55	11.35	0.00
BOX EDLER COUNTY TOTALS	53,139	657	105	762	12.36	1.98
CACHE COUNTY SHERIFF	45,828	917	205	1,122	20.01	4.47
LOGAN PD	50,676	1,708	476	2,184	33.70	9.39
NORTH PARK PD	15,103	216	32	248	14.30	2.12
SMITHFIELD PD	11,146	92	0	92	8.25	0.00
UTAH STATE UNIVERSITY PD		90	3	93	0.00	0.00
CACHE-RICH DRUG TASK FORCE		143	5	148	0.00	0.00
CACHE COUNTY TOTALS	122,753	3,166	721	3,887	25.79	5.87
CARBON COUNTY SHERIFF	6,752	152	9	161	22.51	1.33
PRICE PD	8,371	569	79	648	67.97	9.44
HELPER PD	2,095	70	4	74		1.91
WELLINGTON PD	1,609			Data Submi		
EAST CARBON PD UTAH STATE UNIVERSITY-	1,572	34	3	37	21.63	1.91
EASTERN PD		14	0	14	0.00	0.00
CARBON COUNTY TOTALS	20,399	839	95	934	41.13	4.66

AGENCY	POPULATION	ADULT	JUVENILE	TOTAL ARRESTS	ADULT ARRESTS PER 1,000	JUVENILE ARRESTS PER 1,000
DAGGETT COUNTY SHERIFF	1,095		No	Data Submi	tted	
DAVIS COUNTY SHERIFF	27,485	1,128	117	1,245	41.04	4.26
BOUNTIFUL PD	44,078	837	122	959	18.99	2.77
CLEARFIELD PD	30,855	601	238	839	19.48	7.71
LAYTON PD	75,655	243	66	309	3.21	0.87
CENTERVILLE PD	17,286	834	47	881	48.25	2.72
FARMINGTON PD	23,140	83	5	88	3.59	0.22
KAYSVILLE PD	31,243	395	138	533	12.64	4.42
NORTH SALT LAKE PD	20,301	1,456	492	1,948	71.72	24.24
SUNSET PD	5,234	233	36	269	44.52	6.88
WEST BOUNTIFUL PD	5,574	264	185	449	47.36	33.19
WOODS CROSS PD	11,351	122	10	132	10.75	0.88
CLINTON PD	21,672	104	15	119	4.80	0.69
SYRACUSE PD	28,407	21	0	21	0.74	0.00
DAVIS COUNTY TASK FORCE			See Gro	oup B Arres	ts Data	
DAVIS COUNTY TOTALS	342,281	6,321	1,471	7,792	18.47	4.30
DUCHESNE COUNTY	10.000			<i></i>		5.05
SHERIFF	12,808	574	75	649	44.82	5.86
ROOSEVELT PD	6,905	537	150	687	77.77	21.72
MYTON PD DUCHESNE COUNTY	624	18	2	20	28.85	3.21
TOTALS	20,337	1,129	227	1,356	55.51	11.16
	_0,007	_,	,	2,000	00.01	
EMERY COUNTY SHERIFF	10,216	191	9	200	18.70	0.88
	.,					
GARFIELD COUNTY						
SHERIFF	4,986		No	Data Submi	tted	
GRAND COUNTY SHERIFF	4,337	307	5	312	70.79	1.15
MOAB PD	5,242	337	44	381	64.29	8.39
GRAND COUNTY TOTALS	9,579	644	49	693	67.23	5.12
IRON COUNTY SHERIFF	9,071	387	6	393	42.66	0.66
CEDAR CITY PD	31,223	725	110	835	23.22	3.52
PAROWAN PD	2,986	19	0	19	6.36	0.00
SOUTHERN UTAH	2,900	19	0	19	0.50	0.00
UNIVERSITY PD		24	2	26	0.00	0.00
BRIAN HEAD MARSHAL	89	5	0	5	56.18	0.00

AGENCY	POPULATION	ADULT	JUVENILE	TOTAL ARRESTS	ADULT ARRESTS PER 1,000	JUVENILE ARRESTS PER 1,000
ENOCH PD	6,568	26	0	26	3.96	0.00
IRON COUNTY TOTALS	49,937	1,186	118	1,304	23.75	2.36
	,	,		,		
JUAB COUNTY SHERIFF	5,226	173	5	178	33.10	0.96
NEPHI PD	5,784	320	36	356	55.33	6.22
JUAB COUNTY TOTALS	11,010	493	41	534	44.78	3.72
	11,010	155			1 0	0.72
KANE COUNTY SHERIFF	2,328	88	2	90	37.80	0.86
KANAB PD	4,526	71	17	88	15.69	3.76
BIG WATER MARSHAL	480	13	0	13	27.08	0.00
KANE COUNTY TOTALS	7,334	172	19	191	23.45	2.59
	7,001				20.10	2.55
MILLARD COUNTY SHERIFF	12,694	261	90	351	20.56	7.09
MORGAN COUNTY SHERIFF	11,437		No	Data Submi	tted	
PIUTE COUNTY SHERIFF	1,466	7	0	7	4.77	0.00
RICH COUNTY SHERIFF	2,319	32	1	33	13.80	0.43
UNIFIED POLICE DEPT OF GREATER SALT LAKE	344,798	5,858	570	6,428	16.99	1.65
MURRAY PD	49,230	1,437	323	1,760	29.19	6.56
SALT LAKE CITY PD	193,744	16,551	826	17,377	85.43	4.26
SOUTH SALT LAKE PD	24,630	1,472	122	1,594	59.76	4.95
SANDY PD	95,836	2,724	711	3,435	28.42	7.42
WEST JORDAN PD	113,699	2,482	518	3,000	21.83	4.56
UNIVERSITY OF UTAH PD		197	7	204	0.00	0.00
DRAPER PD	47,328	637	106	743	13.46	2.24
SOUTH JORDAN PD	69,034	770	164	934	11.15	2.38
BLUFFDALE PD	11,809	212	53	265	17.95	4.49
ALTA MARSHAL	387		No	Data Submi	tted	
WEST VALLEY CITY PD	136,574	4,682	1,036	5,718	34.28	7.59
GRANITE SCHOOL DISTRICT PD		72	1,474	1,546	0.00	0.00
COTTONWOOD HEIGHTS PD	34,285	1,077	136	1,213	31.41	3.97
SALT LAKE COUNTY TOTALS	1,121,354	38,171	6,046	44,217	34.04	5.39

AGENCY	POPULATION	ADULT	JUVENILE	TOTAL ARRESTS	ADULT ARRESTS PER 1,000	JUVENILE ARRESTS PER 1,000
SAN JUAN COUNTY						
SHERIFF	10,646	385	1	386	36.16	0.09
BLANDING PD	4,036	93	0	93	23.04	0.00
MONTICELLO PD SAN JUAN COUNTY	2,213	49	0	49	22.14	0.00
TOTALS	16,895	527	1	528	31.19	0.06
	-,					
SANPETE COUNTY						
SHERIFF	9,336	142	160	302	15.21	17.14
CENTERFIELD PD	1,416	20	3	23	14.12	2.12
EPHRAIM PD	7,072			Data Submi		
FAIRVIEW PD	1,288	12	1	13	9.32	0.78
FOUNTAIN GREEN PD	1,104	0	0	0	0.00	0.00
GUNNISON PD	3,325		No	Data Submi		
MORONI PD	1,482	2	2	4	1.35	1.35
MT. PLEASANT PD	3,363	73	28	101	21.71	8.33
SPRING CITY PD	1,023	16	3	19	15.64	2.93
SNOW COLLEGE PD		6	0	6	0.00	0.00
SANPETE COUNTY TOTALS	29,409	271	197	468	9.21	6.70
SEVIER COUNTY SHERIFF	10,993	264	29	293	24.02	2.64
RICHFIELD PD	7,723	204	47	297	32.37	6.09
SALINA PD	2,551	67	2	69	26.26	0.78
SEVIER COUNTY TOTALS	21,267	581	78	659	27.32	3.67
	21,207	501	/0	055	27.52	5.07
SUMMIT COUNTY SHERIFF	29,899	954	60	1,014	31.91	2.01
KAMAS PD	2,109	15	0	15	7.11	0.00
PARK CITY PD	8,299	363	78	441	43.74	9.40
SUMMIT COUNTY TOTALS	40,307	1,332	138	1,470	33.05	3.42
TOOELE COUNTY SHERIFF	19,486	693	81	774	35.56	4.16
TOOELE PD	33,762	1,541	313	1,854	45.64	9.27
GRANTSVILLE PD	10,459	361	33	394	34.52	3.16
STOCKTON PD	1,126	47	0	47	41.74	0.00
TOOELE COUNTY TOTALS	64,833	2,642	427	3,069	40.75	6.59
			,			0.00
UINTAH COUNTY SHERIFF	23,562	1,170	153	1,323	49.66	6.49
VERNAL PD	10,681	1,511	196	1,707	141.47	18.35
NAPLES PD	2,130	170	17	187	79.81	7.98
UINTAH COUNTY TOTALS	36,373	2,851	366	3,217	78.38	10.06

AGENCY	POPULATION	ADULT	JUVENILE	TOTAL ARRESTS	ADULT ARRESTS PER 1,000	JUVENILE ARRESTS PER 1,000
UTAH COUNTY SHERIFF	59,311	2,375	473	2,848	40.04	7.97
AMERICAN FORK/CEDAR						
HILLS PD	28,770	842	191	1,033	29.27	6.64
LEHI PD	61,130	1,021	165	1,186	16.70	2.70
OREM DPS	97,499	3,090	426	3,516	31.69	4.37
PAYSON PD	19,810	725	189	914	36.60	9.54
PLEASANT GROVE PD	38,756	643	124	767	16.59	3.20
PROVO PD	116,868	2,331	438	2,769	19.95	3.75
SPANISH FORK PD	38,861	607	160	767	15.62	4.12
SPRINGVILLE PD	33,044	670	159	829	20.28	4.81
LONE PEAK PD	29,008	130	56	186	4.48	1.93
SALEM PD	9,358	149	31	180	15.92	3.31
SANTAQUIN/GENOLA PD	12,546	295	53	348	23.51	4.22
BRIGHAM YOUNG		20	1	40	0.00	0.00
UNIVERSITY PD	40.000	39	1	40	0.00	0.00
LINDON PD	10,939	32	3	35	2.93	0.27
MAPLETON PD	9,512	97	41	138	10.20	4.31
UTAH VALLEY UNIVERSITY PD		50	1	51	0.00	0.00
UTAH COUNTY MAJOR			_			
CRIMES TASK FORCE		307	7	314	0.00	0.00
SARATOGA SPRINGS PD	26,887	352	162	514	13.09	6.03
UTAH COUNTY TOTALS	592,299	13,755	2,680	16,435	23.22	4.52
WASATCH COUNTY SHERIFF	15,559	607	31	638	39.01	1.99
HEBER CITY PD	14,969	499	94	593	33.34	6.28
WASATCH COUNTY TOTALS	30,528	1,106	125	1,231	36.23	4.09
WASHINGTON COUNTY	12 471	640		605	47 51	4.08
SHERIFF ST. CEOPCE PD	13,471	640	55 521	695	47.51 33.64	4.08
ST. GEORGE PD	82,318	2,769	531	3,300	41.59	6.45
HURRICANE PD	16,159	672	167	839		10.33
LA VERKIN PD	4,246	133	4	137	31.32	0.94
SPRINGDALE PD	570	65		69 870	114.04	7.02
WASHINGTON CITY PD	25,339					4.40
HILDALE PD	2,945	2,945 No Data Submitted				
DIXIE STATE UNIVERSITY PD		No Data Submitted				
SANTA CLARA/IVINS PUBLIC SAFETY	15,197	315	101	416	20.73	6.65

AGENCY	POPULATION	ADULT	JUVENILE	TOTAL ARRESTS	ADULT ARRESTS PER 1,000	JUVENILE ARRESTS PER 1,000
WASHINGTON COUNTY TOTALS	160,245	5,360	975	6,335	33.45	6.08
	100,243	5,500	515	0,000	55.45	0.00
WAYNE COUNTY SHERIFF	2,702		No	Data Submi	tted	
	,					
WEBER COUNTY SHERIFF	61,971	585	55	640	9.44	0.89
OGDEN PD	86,701	2,968	387	3,355	34.23	4.46
ROY PD	38,201	545	76	621	14.27	1.99
SOUTH OGDEN PD	17,094	408	45	453	23.87	2.63
NORTH OGDEN PD	18,791	113	7	120	6.01	0.37
RIVERDALE PD	8,710	554	56	610	63.61	6.43
WEBER STATE		_		_		
UNIVERSITY PD		2	0	2	0.00	0.00
HARRISVILLE PD	6,376	179	18	197	28.07	2.82
PLEASANT VIEW PD	9,716	70	18	88	7.20	1.85
WEBER MORGAN NARCOTICS STRIKE FORCE		137	5	142	0.00	0.00
WEBER COUNTY TOTALS	247,560	5,561	667	6,228	22.46	2.69
	,	2,001		-,		
UTAH DIVISION OF WILDLIFE RESOURCES		82	6	88		
UTAH STATE PARKS AND RECREATION		132	3	135		
UTAH HIGHWAY PATROL		8,591	175	8,766		
UTAH TRANSIT AUTHORITY PD		1,119	43	1,162		
STATE AGENCIES TOTALS		9,924	227	10,151		
GRAND TOTALS	3,051,217	97,337	14,902	112,239	31.90	5

Adult- an individual 18 years of age or older

Juvenile- an individual 17 years of age or younger

Arrest Data by Offense

Arrest data counts the number of persons arrested, not the number of charges that person is arrested for; nor does it count the number of offenses cleared by the arrest. If a person is arrested for more than one offense the reporting agency counts only the arrest for the most serious charge. An adult is a person 18 years of age or older; a juvenile is a person aged 17 or younger. Law enforcement agencies will report only those arrests made for offenses that occurred within their own jurisdictions.

ARREST BY OF	FENSE		
Offense	Adult	Juvenile	Total
Murder and Non-Negligent	54	2	56
Manslaughter			
Manslaughter by Negligence	4	0	4
Rape	177	86	263
Robbery	371	53	424
Assault	1,493	148	1,641
Burglary	859	207	1,066
Larceny - Theft	12,486	2,695	15,181
Motor Vehicle Theft	382	101	483
Other Assaults	8,160	1,345	9,505
Arson	48	33	81
Part 1 Crime Arrests	24,034	4,670	28,704
Forgery and Counterfeiting	661	8	669
Fraud	875	41	916
Embezzlement	13	0	13
Stolen Property: Buy, Receive, Possess	971	95	1,066
Vandalism	2,082	785	2,867
Weapons: Carrying, Possessing, Etc.	739	211	950
Prostitution	160	17	177
Prostitution- Assisting or Promoting	26	1	27
Sex Offenses (Not Rape, Prostitution)	404	216	620
Sale/Mfg. Opium/Cocaine or	835	38	873
Derivative			
Sale/Mfg. Marijuana	430	49	479
Sale/Mfg. Synthetic Narcotics	42	1	43
Sale/Mfg. Dangerous Nonnarcotic	497	24	521
Drugs			
Possess Opium/Cocaine or Derivative	1,727	23	1,750
Possess Marijuana	5,455	1,322	6,777
Possess Synthetic Narcotics	203	10	213
Possess Dangerous Nonnarcotic	5,397	481	5,878
Drugs			

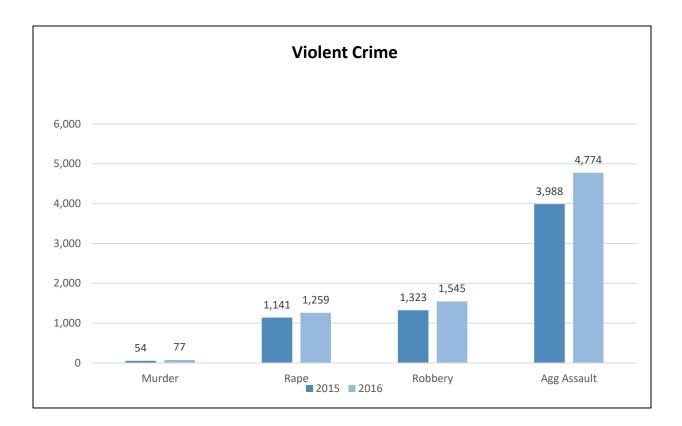
ARREST BY OFFENSE			
Offense	Adult	Juvenile	Total
All Other Gambling Offenses	0	1	1
Offenses Against Family and Children	1,378	51	1,429
Driving Under the Influence	8,950	203	9,153
Liquor Laws	3,554	808	4,362
Drunkenness	3,062	87	3,149
Disorderly Conduct	2,280	870	3,150
Vagrancy	12	89	101
All Other Offenses (Not Traffic)	33 <i>,</i> 537	3,934	37,471
Suspicion	7	2	9
Curfew and Loitering Law Violations	0	468	468
Run-Aways	6	397	403
Part 2 Crime Arrests	73,303	10,232	83 <i>,</i> 535
Grand Totals	97,337	14,902	112,239

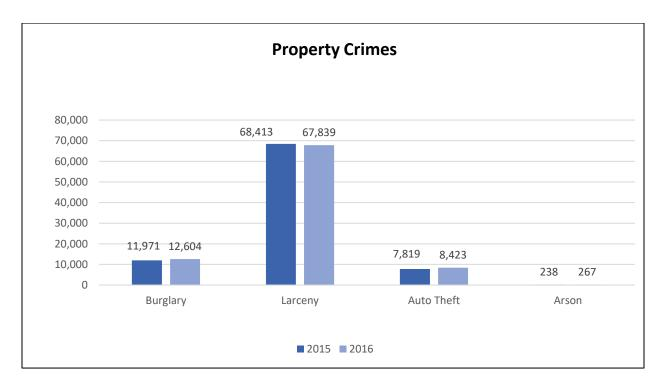
*Not all offenses are currently able to be reported by all agencies.

Crime Trends

The following data reflects only those criminal statistics reported to the Utah Bureau of Criminal Identification through the UCR program. To see a list of non-reporting agencies, please refer to page 7.

Property by Type and Value	Stolen		Reco	vered
Property Category	2015	2016	2015	2016
Clothing and Furs	\$1,871,312	\$2,739,619	\$217,826	\$293,792
Consumable Goods	\$873,387	\$894,366	\$96,648	\$212,701
Currency, Notes, Etc.	\$7,864,917	\$8,888,449	\$422,991	\$191,430
Firearms	\$979,296	\$1,059,100	\$128,683	\$99,360
Household Goods	\$1,793,061	\$2,251,552	\$136,405	\$138,128
Jewelry and Precious				
Metals	\$7,389,409	\$7,241,213	\$293,892	\$329 <i>,</i> 513
Livestock	\$145,940	\$48,992	\$8 <i>,</i> 845	\$6,266
Locally Stolen Motor				
Vehicles	\$38,878,533	\$54,695,189	\$27,392,521	\$37,273,079
Miscellaneous	\$36,600,601	\$36,467,054	\$4,572,898	\$3,272,141
Office Equipment	\$5,370,075	\$4,890,409	\$371,132	\$344,730
Televisions, Radios,				
Stereos	\$2,954,554	\$2,894,201	\$159,078	\$193,919
Total	\$104,721,085	\$122,070,144	\$33,800,919	\$42,355,059





Homicide

Homicide: The FBI's UCR program defines "homicide" as "the willful (non-negligent) killing of one human being by another".

Homicides by Agency		
Agency	Homicides	
American Fork PD	1	
Beaver County Sheriff	1	
Bountiful PD	1	
Cedar City PD	1	
Centerville PD	1	
Duchesne County Sheriff	2	
Emery County Sheriff	3	
Logan PD	1	
Ogden PD	4	
Pleasant Grove PD	1	
Provo PD	2	
Riverdale PD	1	
Roy PD	2	
Salt Lake City PD	14	
Unified Police Dept. of		
Greater Salt Lake	17	
San Juan County Sheriff	1	
Sevier County Sheriff	1	
Smithfield PD	2	
South Ogden PD	2	
South Salt Lake PD	3	
Tooele PD	1	
University of Utah PD	1	
Utah County Sheriff	1	
Utah Transit Authority PD	1	
Weber County Sheriff	1	
West Jordan PD	1	
West Valley City PD	10	
Grand Total	77	

Relationship			
77 /	N 1	% of Total	
Victim	Number	Relationships	
Family	2	4.070/	
Spouse C. L. C.	2	1.87%	
Common Law Spouse	0	0.00%	
Parent	7	6.54%	
Sibling Child	0	0.00%	
Grandparent	3	2.80%	
Grandchild	0	0.00%	
In Law	0	0.00%	
Stepparent	0	0.00%	
Step Child	0	0.00%	
Step Sibling	0	0.00%	
Other Family	0	0.00%	
•	0	0.00%	
Total Family	12	11.21%	
Other Relationships			
Acquaintance	9	8.41%	
Friend	5	4.67%	
Neighbor	0	0.00%	
Babysittee	0	0.00%	
Girl/Boy Friend	5	4.67%	
Child of Boy/Girl			
Friend	0	0.00%	
Homosexual Relationship			
_	2	1.87%	
Ex-Spouse Employee	1	0.93%	
	0	0.00%	
Employer Otherwise Known	0	0.00%	
Stranger	17	15.89%	
8	14	13.08%	
Total Other	53	49.56%	
21111			
Relationship	42	20.25%	
Unknown	42	39.25%	
Total	107	100.00%	

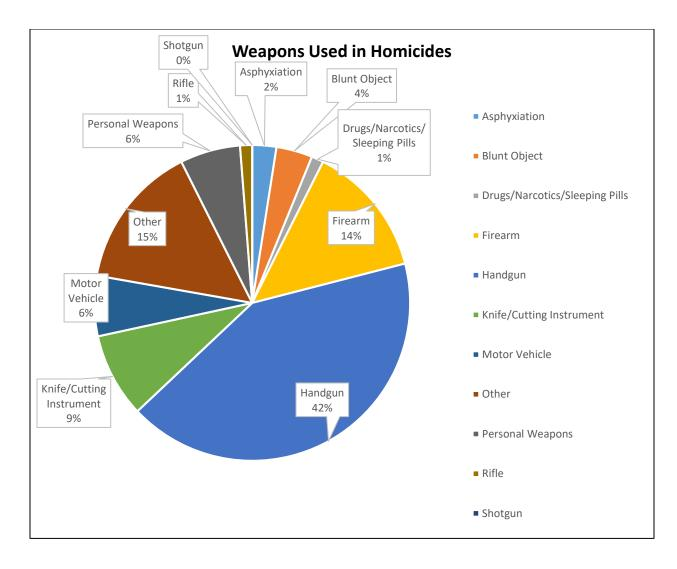
Weapons Used in Homicides				
Weapon	Times Used		% of Total Homicides	
Asphyxiation		2	2.41%	
Blunt Object		3	3.61%	
Drugs/Narcotics/Sleeping Pills		1	1.20%	
Firearm	1	1	13.25%	
Handgun	3	34	40.96%	
Knife/Cutting Instrument		7	8.43%	
Motor Vehicle		5	6.02%	
Other	1	L2	14.46%	
Personal Weapons		5	6.02%	
Rifle		1	1.20%	
Shotgun		0	0.00%	
Unknown		2	2.41%	
Total	8	33	100.00%	

Multiple weapons may be involved in an offense; up to three weapons may be reported in a single offense.

If the type of gun is not specified it will be listed in the "Firearm" category.

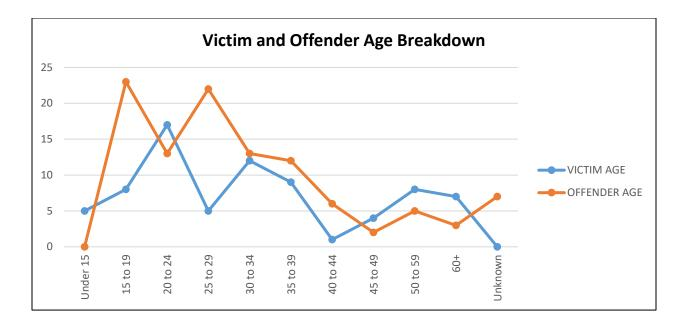
Circumstances	Homicides	% of Total
Argument	25	29.76%
Assault On Law Enforcement Officer	1	1.19%
Drug Dealing	5	5.95%
Gang - Organized Crime Involvement	4	4.76%
Lover's Quarrel	1	1.19%
Other Circumstances	24	28.57%
Other Felony Involved	6	7.14%
Unknown	18	21.43%
TOTAL	84	100.00%

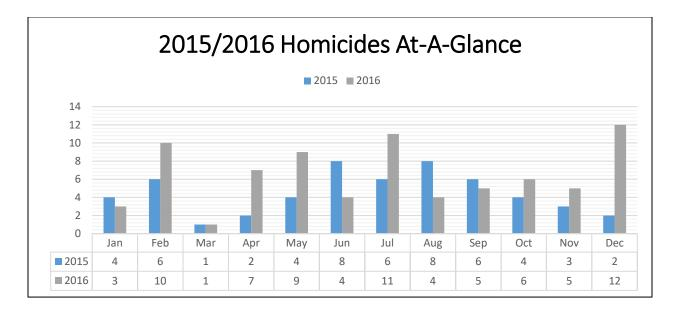
*There may be two circumstances per victim reported.



Victim			
Sex and Race of Victim Male	Number	% of Total Victims	
White	48	62.34%	
Black	1	1.30%	
American Indian or Alaskan Native	1	1.30%	
Asian or Pacific Islander	1	1.30%	
Male/Unknown Race	2	2.60%	
Total Male	53	68.83%	
Female			
White	21	27.27%	
Black	0	0.00%	
American Indian or Alaskan Native	1	1.30%	
Asian or Pacific Islander	2	2.60%	
Female/Unknown Race	0	0.00%	
Total Female	24	31.17%	
Unknown Sex/Race	0	0.00%	
Total White	69	89.61%	
Total Black	1	1.30%	
Total American Indian or Alaskan Native	2	2.60%	
Total Asian or Pacific Islander	3	3.90%	
Total With Unknown Sex or Race	2	2.60%	
Total Victims	77	100.00%	

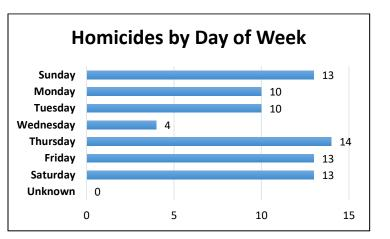
Offender			
Sex and Race of Offender	Number	% of Total Offenders	
Male	67	62.628/	
White Black	67	62.62%	
	7	6.54%	
American Indian or Alaskan Native Asian or Pacific	3	2.80%	
Islander	4	3.74%	
Male/Unknown Race	6	5.61%	
Total Male	87	81.31%	
Female			
White	9	8.41%	
Black	0	0.00%	
American Indian or Alaskan Native	0	0.00%	
Asian or Pacific Islander	1	0.93%	
Female/Unknown Race	1	0.93%	
Total Female	11	10.28%	
Unknown Sex/Race	9	8.41%	
Total White	76	71.03%	
Total Black	7	6.54%	
Total American Indian or Alaskan Native	3	2.80%	
Total Asian or Pacific Islander	5	4.67%	
Total With Unknown Sex or Race	16	14.95%	
Total Offenders	107	100.00%	





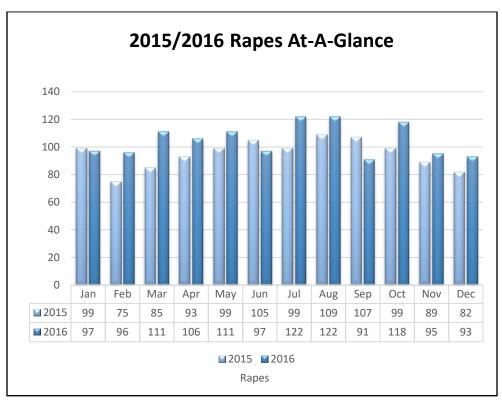
Homicides by Time of Day				
		Percent of		
		Total		
Time	Offenses	Homicides		
0:00	5	6.49%		
1:00	2	2.60%		
2:00	1	1.30%		
3:00	1	1.30%		
4:00	3	3.90%		
5:00	0	0.00%		
6:00	1	1.30%		
7:00	1	1.30%		
8:00	2	2.60%		
9:00	4	5.19%		
10:00	3	3.90%		
11:00	2	2.60%		
12:00	3	3.90%		
13:00	3	3.90%		
14:00	5	6.49%		
15:00	0	0.00%		
16:00	4	5.19%		
17:00	3	3.90%		
18:00	4	5.19%		
19:00	6	7.79%		
20:00	5	6.49%		
21:00	3	3.90%		
22:00	8	10.39%		
23:00	3	3.90%		
Unknown	5	6.49%		
Total	77	100.00%		

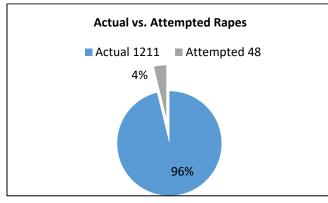
The time of the homicide represents the hour in which the homicide occurred. Homicides occurring at 0:00 took place between midnight and 12:59 am. Homicides occurring at 1:00 took place between 1:00 am and 1:59 am, etc.



Rape

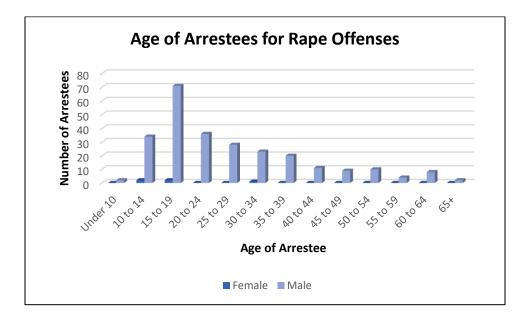
Rape: Rape, as defined in the FBI's UCR program, is the carnal knowledge of a person, without the consent of the victim. Sexual assaults and attempts to commit rape by force or threat of force are also included; however, statutory rape (without force) and other sex offenses are excluded.





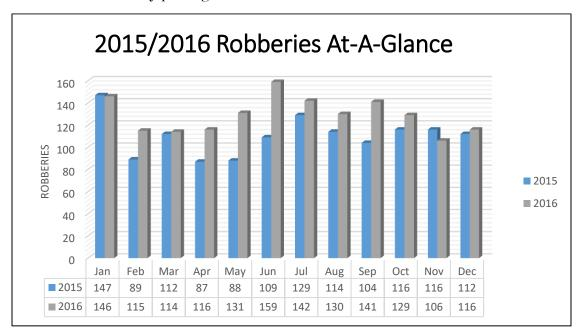
Rape Offenses Cleared 2016		
Offenses	1,259	
Cleared	364	
Clearance		
Rate	28.91%	
NOTE: An offense		
cleared in 2016 may		
have occurred in a		
previous year.		

Age and Sex of Arrestees			
Age of Arrestee	Female	Male	Total
Under 10	0	2	2
10 to 14	2	34	36
15 to 19	2	71	73
20 to 24	0	36	36
25 to 29	0	28	28
30 to 34	1	23	24
35 to 39	0	20	20
40 to 44	0	11	11
45 to 49	0	9	9
50 to 54	0	10	10
55 to 59	0	4	4
60 to 64	0	8	8
65+	0	2	2
Total	5	258	263



<u>Robbery</u>

Robbery: The FBI's UCR program defines robbery as the taking or attempting to take anything of value from the care, custody, or control of a person or persons by force or threat of force or violence and/or by putting the victim in fear.

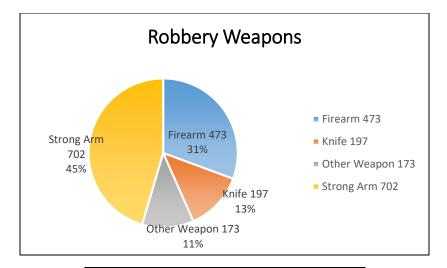


Robbery Offenses Cleared - 2016		
Offenses	1,545	
Cleared	434	
Clearance Rate	28.09%	

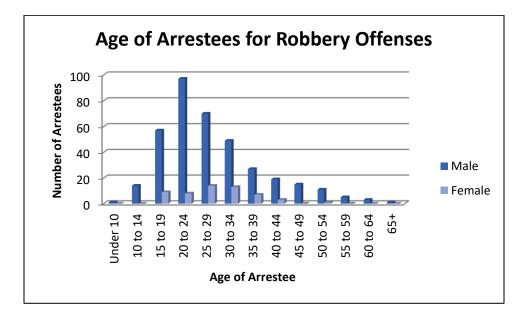
NOTE: An offense cleared in 2016 may have occurred in a previous year.

Location of Robbery	Total Offenses	Value Stolen
Bank	58	\$150,246
Commercial House	386	\$211,400
Convenience Store	123	\$65,712
Highways, Streets, Alleys	353	\$271,948
Miscellaneous	279	\$307,321
Residence	182	\$189,598
Service Station	37	\$10,674
Total	1,418	\$1,206,899

*Robberies without a value are not included in these totals.



Age and Sex of Arrestees			
Age of Arrestee	Male	Female	Total
Under 10	1	0	1
10 to 14	14	0	14
15 to 19	57	9	66
20 to 24	97	8	105
25 to 29	70	14	84
30 to 34	49	13	62
35 to 39	27	7	34
40 to 44	19	3	22
45 to 49	15	0	15
50 to 54	11	1	12
55 to 59	5	0	5
60 to 64	3	0	3
65+	1	0	1
Total	369	55	424

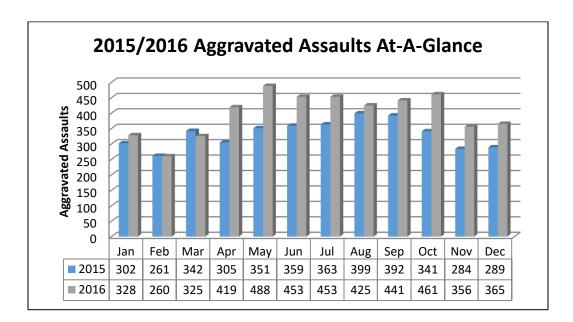


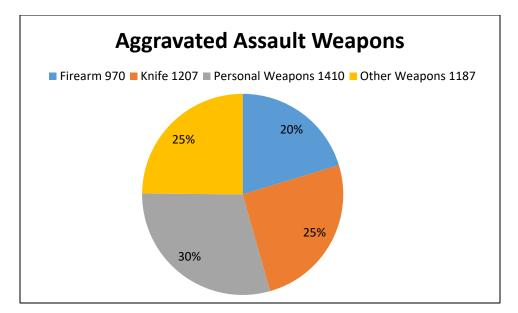
Aggravated Assault

Aggravated Assault: An unlawful attack by one person upon another wherein the offender uses a weapon or displays it in a threatening manner, or the victim suffers obvious severe or aggravated bodily injury involving apparent broken bones, loss of teeth, possible internal injury, severe laceration, or loss of consciousness.

Aggravated vs. Simple Assaults		
Aggravated Assaults	4,774	
Simple Assaults	25,838	
Total Assaults	30,612	

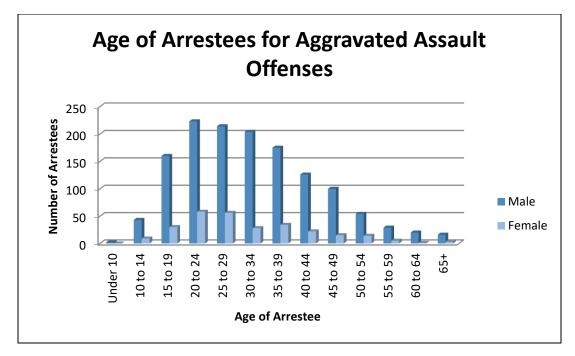
Aggravated Assault Offenses Cleared - 2016		
Offenses	4,774	
Cleared	2,804	
Clearance Rate 58.73%		
NOTE: An offense cleared in 2016 may have occurred in a previous year.		





*Personal weapons include hands, feet, teeth, etc.

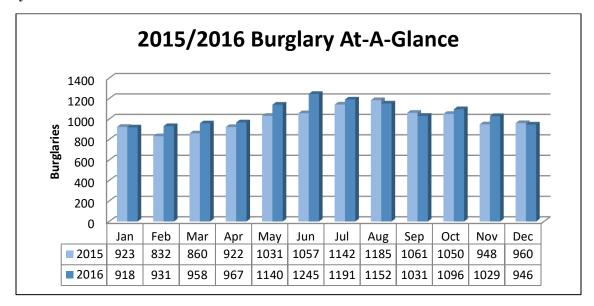
Age and Sex of Arrestees			
Age of Arrestee	Male	Female	Total
Under 10	2	0	2
10 to 14	43	9	52
15 to 19	160	30	190
20 to 24	223	58	281
25 to 29	214	56	270
30 to 34	204	28	232
35 to 39	175	34	209
40 to 44	126	22	148
45 to 49	100	15	115
50 to 54	54	14	68
55 to 59	29	5	34
60 to 64	20	1	21
65+	16	3	19
Total	1,366	275	1,641

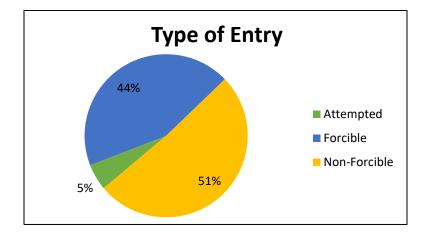


The above data reflects only those criminal statistics reported to BCI through the UCR program. To see a list of the non-participating agencies, please refer to page 7.

Burglary

Burglary: The unlawful entry into a building or other structure with the intent to commit a felony or a theft.





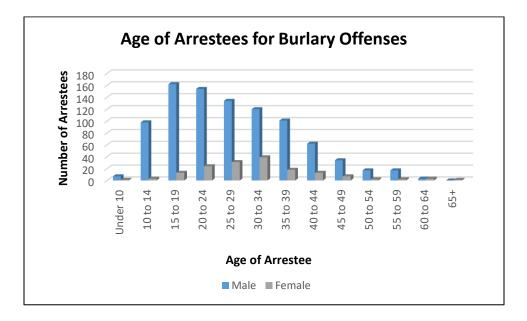
Burglary Offenses Clear	red - 2016
Offenses	12,604
Cleared	1,196
Clearance Rate	9.49%

NOTE: An offense cleared in 2016 may have occurred in a previous year.

Premises and Time of Day	Offenses	Value Stolen
Residence		
Residence - Day	4,095	\$8,531,588
Residence - Night	2,645	\$5,517,186
Residence - Unknown	341	\$665,279
Residence Total	7,081	\$14,714,053
Non-Residence		
Non-Residence - Day	2,028	\$4,411,199
Non-Residence - Night	1,573	\$3,773,666
Non-Residence - Unknown	264	\$400,089
Non-Residence Total	3,865	\$8,584,954
Grand Total	10,946	\$23,299,007

*Burglaries without a value are not included in these totals.

Age and Sex of Arrestees			
Age of Arrestee	Male	Female	Total
Under 10	7	1	8
10 to 14	98	3	101
15 to 19	162	13	175
20 to 24	154	24	178
25 to 29	134	31	165
30 to 34	120	39	159
35 to 39	101	18	119
40 to 44	62	13	75
45 to 49	34	7	41
50 to 54	17	2	19
55 to 59	17	2	19
60 to 64	3	3	6
65+	0	1	1
Total	909	157	1,066



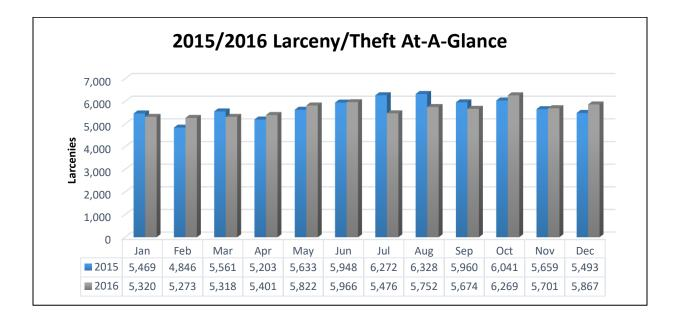
Larceny/Theft

Larceny/Theft: The unlawful taking, carrying, leading, or riding away of property from the possession or constructive possession of another.

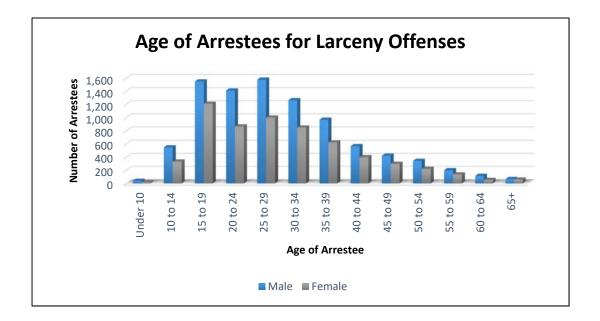
Larceny/Theft Offenses Cleared - 2016		
Offenses	67,839	
Cleared	14,727	
Clearance Rate 21.7%		
NOTE: An offense cleared in 2016		

NOTE: An offense cleared in 2016 may have occurred in a previous year.

		Value	
Larceny Type	Offenses	Stolen	
All Other	19,046	\$22,443,617	
Bicycles	3,370	\$2,350,178	
Coin Machines	94	\$34,565	
From Buildings	5,286	\$5,579,346	
From Motor Vehicles	19,280	\$12,418,467	
Pocket Picking	82	\$23 <i>,</i> 580	
Purse Snatching	359	\$125,440	
Shoplifting	15,331	\$2,538,039	
Vehicle Parts &			
Accessories	3,611	\$3,598,986	
TOTAL	66,459	\$49,112,218	



Age and Sex of Arrestees				
Age of Arrestee	Male	Female	Total	
Under 10	39	16	55	
10 to 14	552	335	887	
15 to 19	1,553	1,213	2,766	
20 to 24	1,415	868	2,283	
25 to 29	1,580	1,003	2,583	
30 to 34	1,267	850	2,117	
35 to 39	970	627	1,597	
40 to 44	570	401	971	
45 to 49	424	300	724	
50 to 54	345	223	568	
55 to 59	201	137	338	
60 to 64	115	53	168	
65+	66	58	124	
Total	9,097	6,084	15,181	



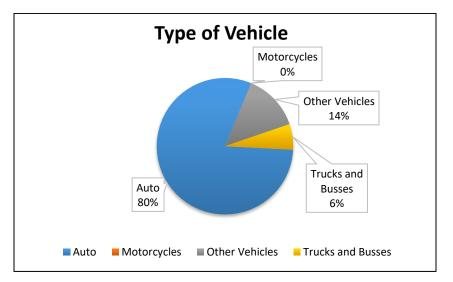
The above data reflects only those criminal statistics reported to BCI through the UCR program. To see a list of the non-participating agencies, please refer to page 7.

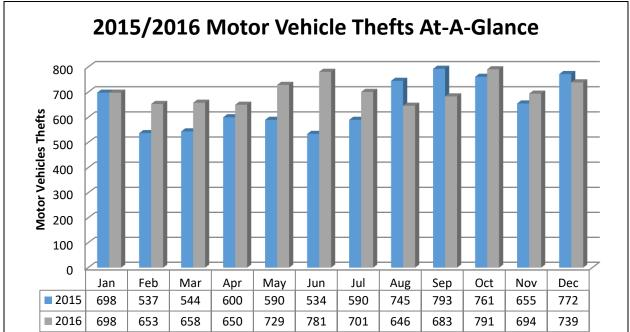
Motor Vehicle Theft

Motor Vehicle Theft: The theft of a motor vehicle. A motor vehicle is defined as: "a selfpropelled vehicle that runs on land surface and not on rails; for example, sport utility vehicles, automobiles, trucks, buses, motorcycles, motor scooters, all-terrain vehicles".

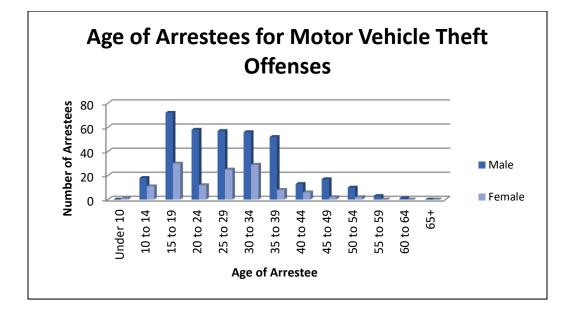
Value of Motor Vehicles Stolen and Recovered - 2016						
Stolen	\$54,695,189					
Recovered	\$37,273,079					
Percent Recovered 68.1%						
NOTE: A vehicle recovered in 2016 may have been stolen in a previous year.						

Motor Vehicle Theft Offenses Cleared - 2016						
Offenses	8,423					
Cleared	799					
Clearance Rate 9.49%						
NOTE: An offense cleared in 2016 may have occurred in a previous year.						





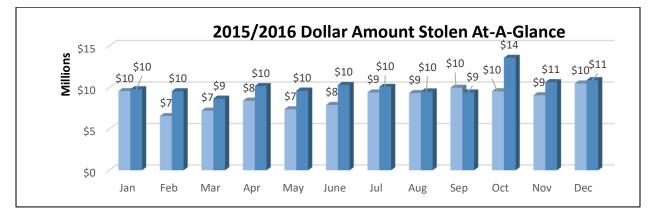
Age and S	Age and Sex of Arrestees								
Age of Arrestee	Male	Female	Total						
Under 10	0	1	1						
10 to 14	18	11	29						
15 to 19	72	30	102						
20 to 24	58	12	70						
25 to 29	57	25	82						
30 to 34	56	29	85						
35 to 39	52	8	60						
40 to 44	13	6	19						
45 to 49	17	2	19						
50 to 54	10	2	12						
55 to 59	3	0	3						
60 to 64	1	0	1						
65+	0	0	0						
Total	357	126	483						



Property Stolen and Recovered

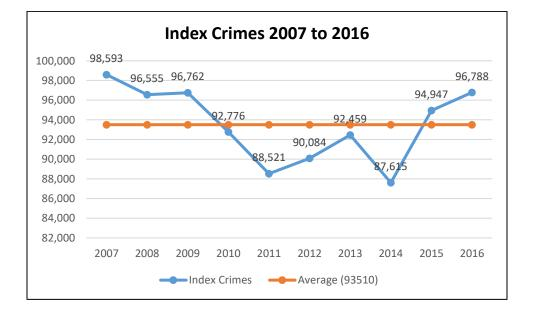
Recovery Rate for Stolen						
Property - 2016						
Stolen	\$122,070,144					
Recovered	\$42,355,059					
Recovery Rate	34.7%					

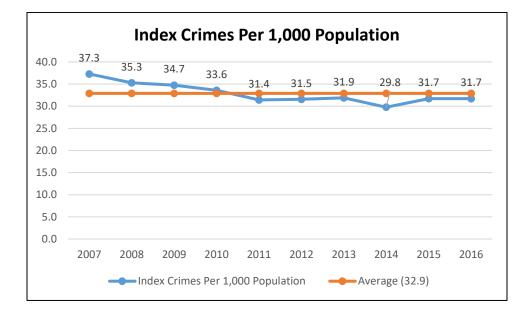
Property by Type and Value	Stolen		Reco	vered
Property Category	2015	2016	2015	2016
Clothing and Furs	\$1,871,312	\$2,739,619	\$217,826	\$293,792
Consumable Goods	\$873,387	\$894,366	\$96,648	\$212,701
Currency, Notes, Etc.	\$7,864,917	\$8,888,449	\$422,991	\$191,430
Firearms	\$979,296	\$1,059,100	\$128,683	\$99,360
Household Goods	\$1,793,061	\$2,251,552	\$136,405	\$138,128
Jewelry and Precious Metals	\$7,389,409	\$7,241,213	\$293,892	\$329,513
Livestock	\$145,940	\$48,992	\$8,845	\$6,266
Locally Stolen Motor Vehicles	\$38,878,533	\$54,695,189	\$27,392,521	\$37,273,079
Miscellaneous	\$36,600,601	\$36,467,054	\$4,572,898	\$3,272,141
Office Equipment	\$5,370,075	\$4,890,409	\$371,132	\$344,730
Televisions, Radios, Stereos	\$2,954,554	\$2,894,201	\$159,078	\$193,919
Total	\$104,721,085	\$122,070,144	\$33,800,919	\$42,355,059



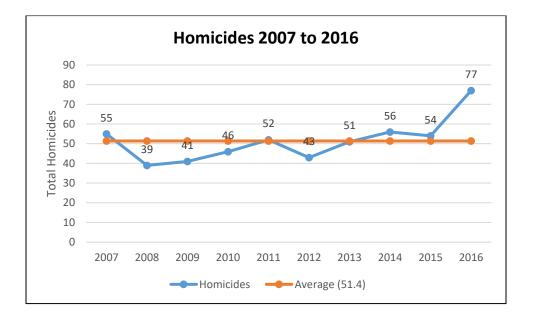
The above data reflects only those criminal statistics reported to BCI through the UCR program. To see a list of the non-participating agencies, please refer to page 7.

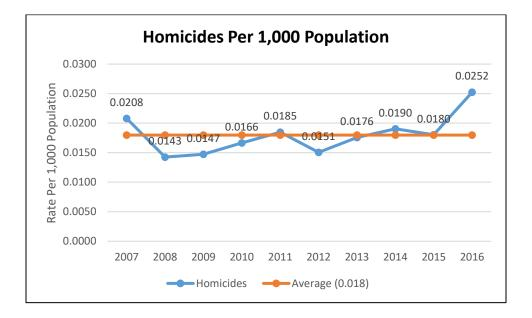
<u>Ten Year Trends</u> <u>Index Crimes</u>



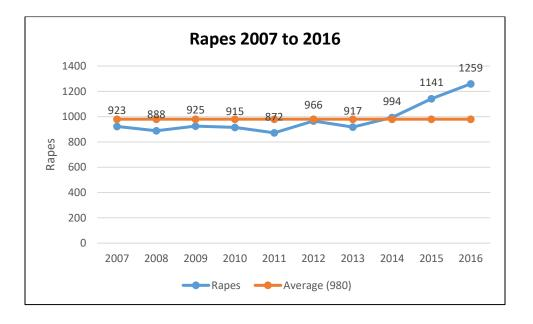


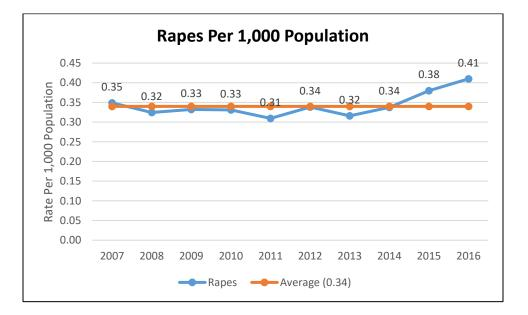
Homicides



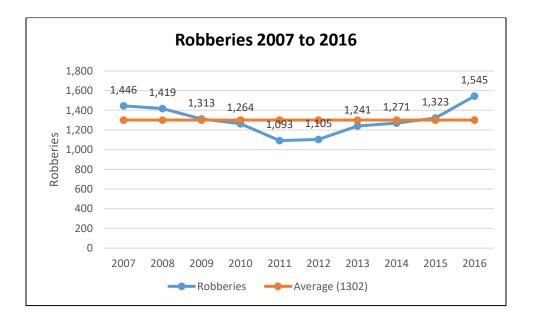


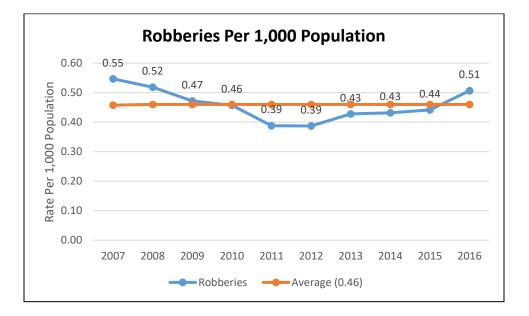
Rapes



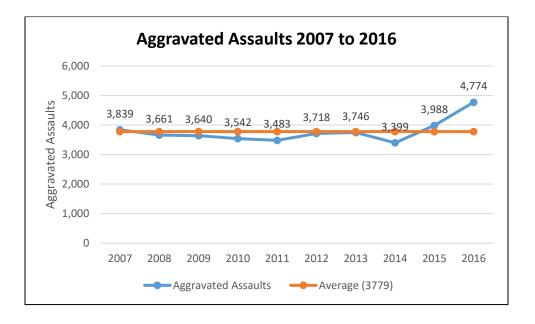


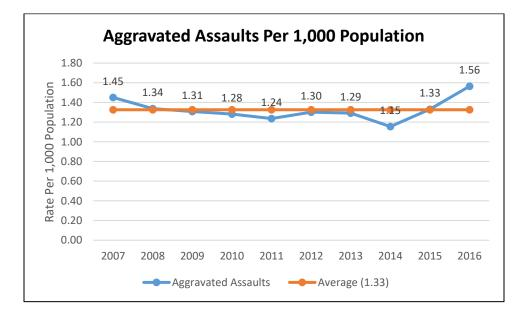
Robberies



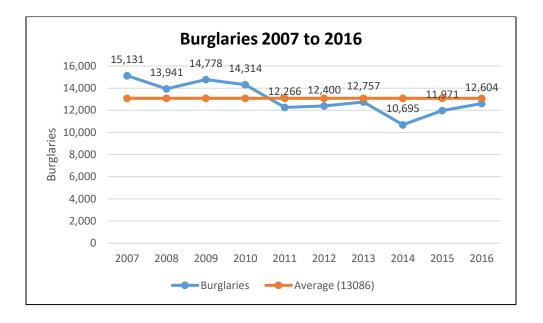


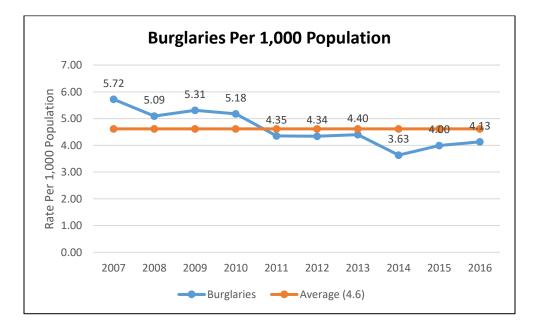
Aggravated Assaults



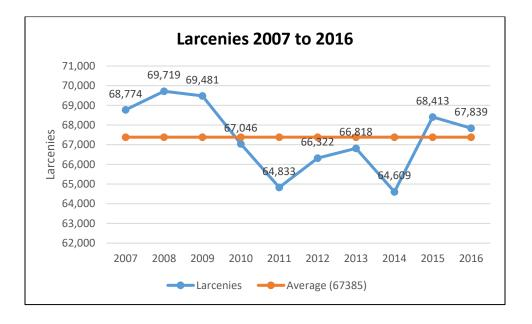


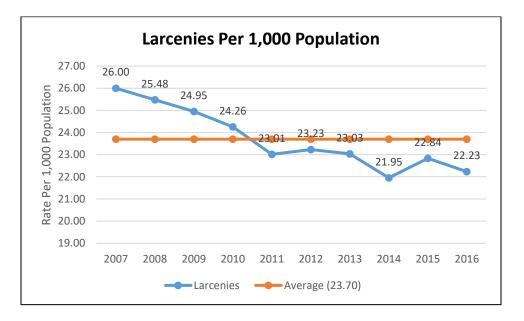
Burglaries



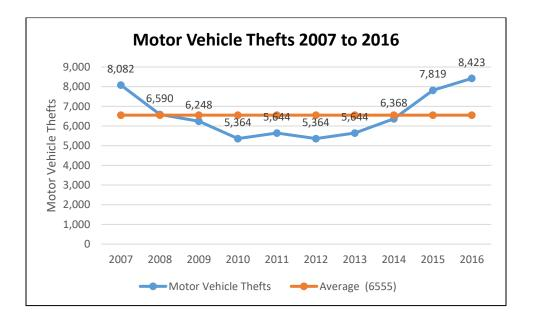


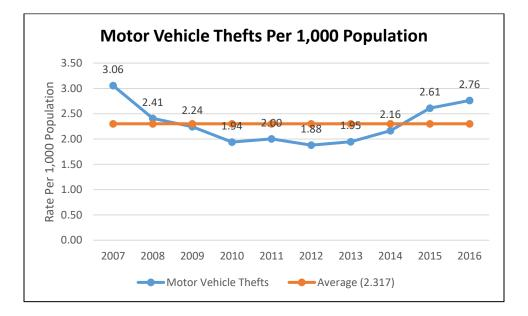
Larcenies





Motor Vehicle Thefts

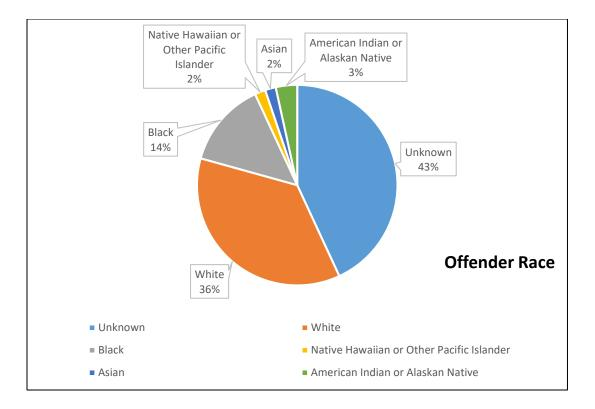


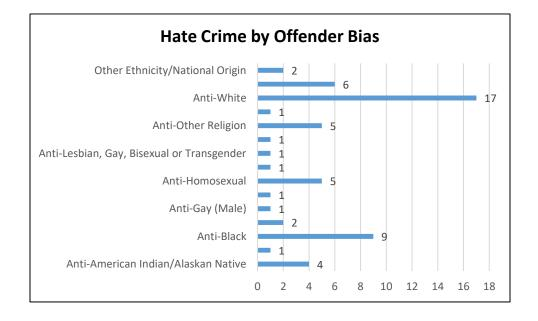


Hate Crimes

Hate Crime: A criminal offense committed against a person or property which is motivated, in whole or in part, by the offender's bias against a race, religion, ethnic/national origin group, sexual orientation group, or disability.

Agency	Aggravated Assault	Burglary/ Breaking & Entering	Destruction/ Damage/ Vandalism of Property	Intimidation	Rape	Sexual Assault with an Object	Simple Assault	All Other Offenses	Grand Total
BOUNTIFUL PD	0	0	2	0	0	0	2	0	4
BRIGHAM YOUNG UNIVERSITY PD	0	0	0	0	0	0	1	1	2
CENTERVILLE PD	0	0	0	0	0	0	0	2	2
DRAPER PD	1	0	1	0	0	0	0	0	2
FARMINGTON PD	0	0	1	0	0	0	0	0	1
GRANTSVILLE PD	0	0	1	0	0	1	0	0	2
HELPER PD	0	0	0	0	0	0	1	0	1
HURRICANE PD	0	0	0	0	0	0	1	0	1
LAYTON PD	0	0	1	0	0	0	0	0	1
MOAB PD	0	0	0	1	0	0	0	0	1
NORTH OGDEN PD	0	0	0	0	0	0	0	1	1
OGDEN PD	1	1	1	0	1	0	1	1	6
PAYSON PD	0	0	0	0	0	0	2	0	2
ROOSEVELT PD	0	0	0	0	0	0	0	1	1
SALT LAKE CITY PD	0	0	0	0	0	0	1	0	1
SANTA CLARA/IVINS PUBLIC SAFETY	0	0	0	0	0	0	0	1	1
SARATOGA SPRINGS PD	0	0	2	0	0	0	0	0	2
SOUTH JORDAN PD	0	0	0	0	0	0	2	0	2
SOUTH SALT LAKE PD	0	0	0	0	0	0	1	0	1
SPRINGVILLE PD	0	0	0	0	0	0	1	0	1
ST. GEORGE PD	0	0	1	0	0	0	0	1	2
TOOELE PD	0	0	1	0	0	0	2	0	3
UNIFIED POLICE DEPT OF GREATER SALT LAKE	0	0	1	0	0	0	0	0	1
UTAH COUNTY SHERIFF	0	0	0	0	0	0	1	0	1
UTAH DIVISION OF WILDLIFE RESOURCES	0	0	0	0	0	0	0	1	1
UTAH STATE UNIVERSITY PD	0	0	1	0	0	0	0	0	1
UTAH TRANSIT AUTHORITY PD	0	0	1	1	0	0	2	1	5
WASHINGTON COUNTY SHERIFF	0	0	1	0	0	0	0	0	1
WEST JORDAN PD	0	0	0	0	0	0	2	1	3
WEST VALLEY CITY PD	0	0	2	0	0	0	1	1	4
Grand Total	2	1	17	2	1	1	21	12	57





Law Enforcement Officers Killed and Assaulted

THE UTAH DEPARTMENT OF PUBLIC SAFETY WOULD LIKE TO REMEMBER THE FOLLOWING LAW ENFORCEMENT OFFICERS WHO WERE KILLED IN THE LINE OF DUTY IN 2016:

Officer Douglas Barney Unified Police Dept of Greater Salt Lake January 17, 2016

> Officer Cody Brotherson West Valley City Police November 6, 2016

Trooper Eric Ellsworth Utah Highway Patrol November 22, 2016

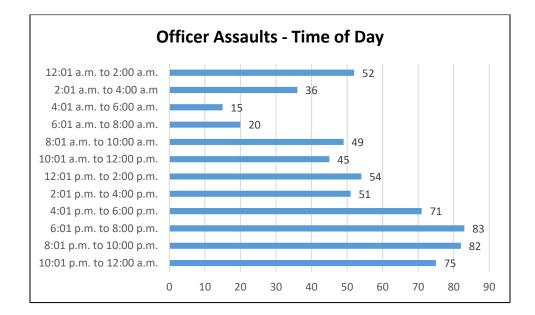
When reviewing the information on Law Enforcement Officers Killed and Assaulted (LEOKA) the following needs to be considered:

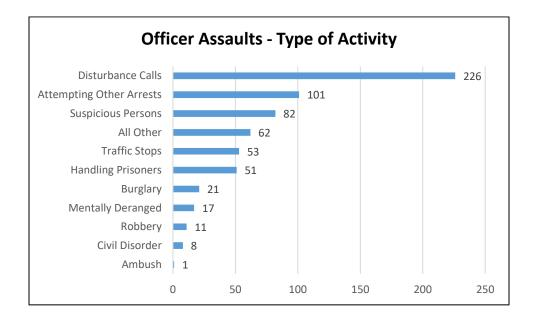
- The data in the tables and charts reflect the number of victim officers, not the number of incidents or weapons used.
- The UCR Program considers any part of the body that can be used as weapons (such as hands, fists, or feet) to be personal weapons and designates them as such in its data.
- Not all agencies submit data on the number of officers assaulted in their jurisdiction.

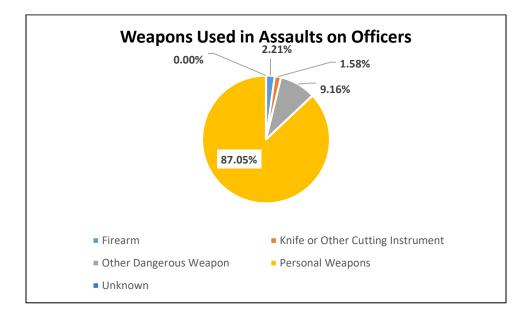
Type of Assignment				
Assignment	Assaults			
Two Officer Vehicle	21			
One Officer Vehicle - Alone	121			
One Officer Vehicle - Assisted	393			
Special Assignment - Alone	7			
Special Assignment - Assisted	13			
Other - Alone	14			
Other - Assisted	64			
	•			
Total	633			

Assaults with Injury						
With Injuries	145	22.91%				
Without Injuries	488	77.09%				
Unknown Injuries	0	0.00%				
Total	633	100.00%				

Assaults on Officers Cleared - 2016						
Offenses	633					
Cleared	558					
Clearance Rate	88.15%					
NOTE: An offense cleared in 2016 may have occurred in a previous year						







Law Enforcement Employees per Agency

Because of law enforcement's varying service requirements and functions as well as the diverse demographic traits and characteristics of jurisdictions, use caution when drawing comparisons between agency staffing levels based upon police employment data from the UCR Program. It must be remembered that the totals given for sworn officers for any particular agency reflect not only the patrol officers on the street but also officers assigned to various other duties such as those in administrative and investigative positions as well as those assigned to special teams.

Data Collection:

- Each year, law enforcement agencies in Utah report the total number of sworn law enforcement officers and civilians in their agency as of October **31**st to the UCR Program.
- The UCR Program defines law enforcement officers as full-time, sworn personnel that possess full arrest powers, and carry a weapon. Their primary duties include responding to routine calls for police service, emergency situations, or crime scenes; performing routine patrol; rendering emergency services, enforcing criminal laws and traffic regulations; and investigating violations of criminal laws and traffic accidents. These employees' salaries are paid from law enforcement funds. In addition, correctional officers and police cadets are included in the officer counts *only* if they are sworn and possess full arrest powers.
- Civilian counts are inclusive of all full-time employees of the agency, e.g., dispatchers, clerks, and meter attendants. These employees' salaries are paid from law enforcement funds. Furthermore, correctional officers or jailers that have no police or arrest powers outside the jail are counted as civilians as long as their salaries are paid from the funds of the law enforcement agency.

Overview:

- In 2016, sworn officers accounted for 68.07% of all law enforcement personnel in Utah.
- The number of full-time law enforcement employees (civilian and sworn) per 1,000 inhabitants in Utah for 2016 was 2.35; the rate of sworn officers was 1.60 per 1,000. The UCR Program computes these rates by taking the number of employees, dividing by the population of the agency's jurisdiction, and multiplying by 1,000. These numbers do not include the agencies that did not submit employee data in 2016.
- Female employees accounted for **56.62**% of all full-time civilian law enforcement employees in **2016**.
- Males accounted for **93.14**% of all full-time sworn law enforcement officers in **2016**.
- As of October 31, 2016 there were 4,880 sworn law enforcement officers in Utah. Female officers made up 6.86% (335 officers) with male officers making up 93.14% (4,545) of the sworn law enforcement officers employed full-time in Utah. These numbers do not include the agencies that did not submit employee data in 2016.

AGENCY	POPULATION	FULL - TIME EMPLOYEES PER 1,000	TOTAL FULL - TIME LAW ENFORCEMENT EMPLOYEES	TOTAL FULL - TIME CIVILIAN EMPLOYEES	TOTAL
BEAVER COUNTY SHERIFF	6,463	10.83	23	47	70
BOX ELDER COUNTY SHERIFF	15,802	5.25	28	55	83
BRIGHAM CITY PD	18,975	1.42	23	4	27
TREMONTON PD	8,426	1.42	10	2	12
GARLAND PD	2,492	1.20	3	0	3
MANTUA PD	786	6.36	5	0	5
WILLARD PD	1,812	1.10	2	0	2
PERRY PD	4,846	1.65	7	1	8
BOX ELDER COUNTY TOTALS	53,139	2.63	78	62	140
CACHE COUNTY SHERIFF	45,828	3.19	55	91	146
LOGAN PD	50,676	1.66	55	29	84
NORTH PARK PD	15,103	0.79	10	2	12
SMITHFIELD PD	11,146	1.08	11	1	12
UTAH STATE UNIVERISTY PD			12	6	18
CACHE-RICH DRUG TASK FORCE*		0.00	0	0	0
CACHE COUNTY TOTALS	122,753	2.22	143	129	272
CARBON COUNTY SHERIFF	6,752	8.00	29	25	54
PRICE PD	8,371	2.39	17	3	20
HELPER PD	2,095	2.86	5	1	6
WELLINGTON PD	1,609	1.24	2	0	2
EAST CARBON PD	1,572	1.91	3	0	3
UTAH STATE UNIVERSITY- EASTERN PD			2	0	2
CARBON COUNTY TOTALS	20,399	4.26	58	29	87
DAGGETT COUNTY SHERIFF	1,095	22.83	10	15	25
DAVIS COUNTY SHERIFF	27,485	11.35	145	167	312

AGENCY	POPULATION	FULL - TIME EMPLOYEES PER 1,000	TOTAL FULL - TIME LAW ENFORCEMENT EMPLOYEES	TOTAL FULL - TIME CIVILIAN EMPLOYEES	TOTAL
BOUNTIFUL PD	44,078	1.20	36	17	53
CLEARFIELD PD	30,855	1.36	31	11	42
LAYTON PD	75,655	1.41	75	32	107
CENTERVILLE PD	17,286	1.33	18	5	23
FARMINGTON PD	23,140	0.91	18	3	21
KAYSVILLE PD	31,243	0.93	26	3	29
NORTH SALT LAKE PD	20,301	1.23	20	5	25
SUNSET PD	5,234	1.72	8	1	9
WEST BOUNTIFUL PD	5,574	1.79	9	1	10
WOODS CROSS PD	11,351	1.67	16	3	19
CLINTON PD	21,672	0.74	15	1	16
SYRACUSE PD	28,407	0.81	21	2	23
DAVIS COUNTY TASK FORCE			0	1	1
DAVIS COUNTY TOTALS	342,281	2.02	438	252	690
DUCHESNE COUNTY SHERIFF ROOSEVELT PD MYTON PD DUCHESNE COUNTY TOTALS	12,808 6,905 624 20,337	4.53 1.59 1.60 3.44	24 10 1 35	34 1 0 35	58 11 1 70
EMERY COUNTY SHERIFF	10,216	3.82	27	12	39
GARFIELD COUNTY SHERIFF	4,986	5.82	13	16	29
GRAND COUNTY SHERIFF	4,337	7.15	17	14	31
MOAB PD	5,242	3.62	14	5	19
GRAND COUNTY TOTALS	9,579	5.22	31	19	50
IRON COUNTY SHERIFF	9,071	8.60	37	41	78
CEDAR CITY PD	31,223	1.28	36	4	40
PAROWAN PD	2,986	1.67	5	0	5
SOUTHERN UTAH UNIVERSITY PD			5	1	6
BRIAN HEAD MARSHAL	89	56.18	5	0	5
ENOCH PD	6,568	1.22	4	4	8

AGENCY	POPULATION	FULL - TIME EMPLOYEES PER 1,000	TOTAL FULL - TIME LAW ENFORCEMENT EMPLOYEES	TOTAL FULL - TIME CIVILIAN EMPLOYEES	TOTAL
IRON COUNTY TOTALS	49,937	2.84	92	50	142
JUAB COUNTY SHERIFF	5,226	4.98	14	12	26
NEPHI PD	5,784	2.07	10	2	12
JUAB COUNTY TOTALS	11,010	3.45	24	14	38
KANE COUNTY SHERIFF	2,328	19.76	14	32	46
KANAB PD	4,526	1.55	6	1	7
BIG WATER MARSHAL	480	2.08	1	0	1
KANE COUNTY TOTALS	7,334	7.36	21	33	54
MILLARD COUNTY SHERIFF	12,694	4.25	34	20	54
MORGAN COUNTY SHERIFF	11,437	1.05	10	2	12
PIUTE COUNTY SHERIFF	1,466	3.41	4	1	5
RICH COUNTY SHERIFF	2,319	4.31	4	6	10
UNIFIED POLICE DEPT OF GREATER SALT LAKE	344,798	1.72	427	165	592
MURRAY PD	49,230	1.83	75	15	90
SALT LAKE CITY PD	193,744	2.80	435	107	542
SOUTH SALT LAKE PD	24,630	2.76	57	11	68
SANDY PD	95,836	1.49	109	34	143
WEST JORDAN PD	113,699	1.28	112	34	146
UNIVERSITY OF UTAH PD			37	92	129
DRAPER PD	47,328	0.99	39	8	47
SOUTH JORDAN PD	69,034	0.84	50	8	58

ALTA MARSHAL

PD

TOTALS

WEST VALLEY CITY PD

SALT LAKE COUNTY

GRANITE SCHOOL DISTRICT

COTTONWOOD HEIGHTS PD

387

136,574

34,285

1,121,354

20.67

1.69

1.52

1.92

4

191

29

42

1,615

4

40

7

10

535

8

231

36

52

2,150

AGENCY	POPULATION	FULL - TIME EMPLOYEES PER 1,000	TOTAL FULL - TIME LAW ENFORCEMENT EMPLOYEES	TOTAL FULL - TIME CIVILIAN EMPLOYEES	TOTAL	
SAN JUAN COUNTY SHERIFF	10,646	2.63	12	16	28	
BLANDING PD	4,036	1.24	5	0	5	
MONTICELLO PD	2,213	1.36	3	0	3	
SAN JUAN COUNTY TOTALS	16,895	2.13	20	16	36	
SANPETE COUNTY SHERIFF	9,336	6.21	20	38	58	
CENTERFIELD PD	1,416	0.71	1	0	1	
EPHRAIM PD	7,072	0.71	5	0	5	
FAIRVIEW PD	1,288	0.78	1	0	1	
FOUNTAIN GREEN PD	1,104		No Dat	a Submitted		
GUNNISON PD	3,325	No Data Submitted				
MORONI PD	1,482	No Data Submitted				
MT. PLEASANT PD	3,363	1.19	4	0	4	
SPRING CITY PD	1,023	0.00	0	0	0	
SNOW COLLEGE PD			2	0	2	
SANPETE COUNTY TOTALS	29,409	2.41	33	38	71	
SEVIER COUNTY SHERIFF	10,993	2.18	22	2	24	
RICHFIELD PD	7,723	2.20	15	2	17	
SALINA PD	2,551	1.57	4	0	4	
SEVIER COUNTY TOTALS	21,267	2.12	41	4	45	
SUMMIT COUNTY SHERIFF	29,899	3.28	60	38	98	
KAMAS PD	2,109	No Data Submitted				
PARK CITY PD	8,299	5.54	31	15	46	
SUMMIT COUNTY TOTALS	40,307	3.57	91	53	144	
TOOELE COUNTY SHERIFF	19,486	4.62	34	56	90	
TOOELE PD	33,762	1.45	38	11	49	
GRANTSVILLE PD	10,459	1.43	13	2	15	
STOCKTON PD	1,126	0.89	1	0	1	
TOOELE COUNTY TOTALS	64,833	2.39	86	69	155	
UINTAH COUNTY SHERIFF	23,562	3.35	25	54	79	
VERNAL PD	10,681	2.34	22	3	25	
NAPLES PD	2,130	2.82	5	1	6	

AGENCY	POPULATION	FULL - TIME EMPLOYEES PER 1,000	TOTAL FULL - TIME LAW ENFORCEMENT EMPLOYEES	TOTAL FULL - TIME CIVILIAN EMPLOYEES	TOTAL	
UINTAH COUNTY TOTALS	36,373	3.02	52	58	110	
UTAH COUNTY SHERIFF	59,311	6.37	145	233	378	
AMERICAN FORK/CEDAR HILLS PD	28,770	1.46	35	7	42	
LEHI PD	61,130	0.87	47	6	53	
OREM DPS	97,499	1.19	85	31	116	
PAYSON PD	19,810	1.06	20	1	21	
PLEASANT GROVE PD	38,756	0.90	27	8	35	
PROVO PD	116,868	1.27	103	46	149	
SPANISH FORK PD	38,861	0.95	32	5	37	
SPRINGVILLE PD	33,044	1.09	25	11	36	
LONE PEAK PD	29,008	0.83	21	3	24	
SALEM PD	9,358	1.18	10	1	11	
SANTAQUIN/GENOLA PD	12,546	1.99	22	3	25	
BRIGHAM YOUNG UNIVERSITY PD		No Data Submitted				
LINDON PD	10,939	1.55	15	2	17	
MAPLETON PD	9,512	0.95	8	1	9	
UTAH VALLEY UNIVERSITY PD			11	2	13	
UTAH COUNTY MAJOR CRIMES TASK FORCE			0	1	1	
SARATOGA SPRINGS PD	26,887	1.52	31	10	41	
UTAH COUNTY TOTALS	592,299	1.70	637	371	1,008	
WASATCH COUNTY SHERIFF	15,559	3.53	28	27	55	
HEBER CITY PD	14,969	1.60	19	5	24	
WASATCH COUNTY TOTALS	30,528	2.59	47	32	79	
WASHINGTON COUNTY SHERIFF	13,471	11.80	44	115	159	
ST. GEORGE PD	82,318	1.88	107	48	155	
HURRICANE PD	16,159	1.55	23	2	25	
LA VERKIN PD	4,246	0.94	4	0	4	
SPRINGDALE PD	570	8.77	5	0	5	
WASHINGTON CITY PD	25,339	1.03	24	2	26	

AGENCY	POPULATION	FULL - TIME EMPLOYEES PER 1,000	TOTAL FULL - TIME LAW ENFORCEMENT EMPLOYEES	TOTAL FULL - TIME CIVILIAN EMPLOYEES	TOTAL
HILDALE PD	2,945	4.41	7	6	13
DIXIE STATE UNIVERSITY PD		No Data Submitted			
SANTA CLARA/IVINS PUBLIC SAFETY	15,197	1.12	15	2	17
WASHINGTON COUNTY TOTALS	160,245	2.52	229	175	404
WAYNE COUNTY SHERIFF	2,702	2.22	5	1	6
WEBER COUNTY SHERIFF	61,971	1.13	70	0	70
OGDEN PD	86,701	1.80	128	28	156
ROY PD	38,201	1.15	38	6	44
SOUTH OGDEN PD	17,094	1.40	20	4	24
NORTH OGDEN PD	18,791	1.17	19	3	22
RIVERDALE PD	8,710	2.53	19	3	22
WEBER STATE UNIVERSITY PD			11	2	13
HARRISVILLE PD	6,376	1.57	9	1	10
PLEASANT VIEW PD	9,716	1.03	8	2	10
WEBER COUNTY TOTALS	247,560	1.50	322	49	371
UTAH DIVISION OF WILDLIFE RESOURCES			77	2	79
UTAH STATE PARKS AND RECREATION			54	1	55
UTAH TRANSIT AUTHORITY PD			67	9	76
UTAH HIGHWAY PATROL			459	134	593
STATE AGENCIES TOTALS			657	146	803
STATE TOTALS	3,051,217	2.35	4,880	2,289	7,169

*Some task forces report their employee counts under the originating or home agency.

<u>Glossary</u>

The following terms are defined according to the FBI's Uniform Crime Reporting Program. These definitions may be found in the FBI's Summary Reporting System User Manual and the NIBRS User Manual located at www.ucr.fbi.gov.

ADULT: An individual 18 years of age or older.

AGGRAVATED ASSAULT: An unlawful attack by one person upon another wherein the offender uses a weapon or displays it in a threatening manner, or the victim suffers obvious severe or aggravated bodily injury involving apparent broken bones, loss of teeth, possible internal injury, severe laceration, or loss of consciousness. See also Simple Assault.

ALL OTHER OFFENSES: Agencies that submit Summary based data record all arrests that cannot be categorized under any other Part II Category in "All Other Offenses". The FBI defines these as "all violations of state or local laws not specifically identified as Part I or Part II Offenses, except traffic violations".

AMERICAN INDIAN OR ALASKAN NATIVE – RACE: A person having origins in any of the original peoples of North America, and who maintains cultural identification through tribal affiliation or community recognition. The other three categories of race are White, Black, and Asian or Pacific Islander.

ARSON: Unlawfully and intentionally damaging, or attempting to damage, any real or personal property by fire or incendiary device.

ASIAN OR PACIFIC ISLANDER - RACE: A person having origins in any of the original peoples of the Far East, Southeast Asia, the Indian subcontinent, or the Pacific Islands. The other three categories of race are White, Black, and American Indian or Alaskan Native.

BAD CHECKS: Knowingly and intentionally writing and/or negotiating checks drawn against insufficient or nonexistent funds. Includes fraudulent checks and insufficient funds checks, but not counterfeited checks or forged checks.

BLACK - RACE: A person having origins in any of the black racial groups of Africa. The other three categories of race are White, American Indian or Alaskan Native, and Asian or Pacific Islander.

BLACKMAIL: see Extortion/Blackmail.

BRIBERY: The offering, giving, receiving, or soliciting of anything of value (e.g., a bribe, gratuity, or kickback) to sway the judgment or action of a person in a position of trust or influence.

BURGLARY: The unlawful entry into a building or other structure with the intent to commit a felony or a theft.

CLEARANCE - Incidents may be cleared by arrest or by exceptional means:

Clearance by Arrest: The FBI's Uniform Crime Reporting Program states that "an offense is cleared by arrest or solved for crime reporting purposes when at least one person is: 1)

arrested, 2) charged with the commission of the offense; and then turned over to the court for prosecution (whether following arrest, court summons, or police notice). Although no physical arrest is made, a clearance when the offender is a person under 18 years of age and is cited to appear in juvenile court or before other juvenile authorities."

Clearance by Exception: The FBI's Uniform Crime Reporting Program states that "in certain situations, law enforcement is not able to follow the three outlined steps under 'clearance by arrest' to clear offenses known to them". However, "if the following questions can be answered 'yes', the offense is considered to be 'Cleared by Exception':

- 1. Has the investigation definitely established the identity of the offender?
- 2. Is there enough information to support an arrest, charge, and turning over to the court for prosecution?
- 3. Is the exact location of the offender known so that the subject could be taken into custody now?
- 4. Is there some reason outside law enforcement control that precludes arresting, charging, and prosecuting the offender?

Some examples of exceptional clearance situations (these examples are not all inclusive):

- Death of the offender (suicide, killed by law enforcement, murder-suicide situation, natural causes)
- Deathbed confession by offender
- Offender already in custody or serving sentence for another offense
- Extradition denied
- Victim refuses to cooperate in prosecution
- The handing over of a juvenile offender to his/her parents in instances involving minor offenses where no referral is made to juvenile court

CONSUMABLE GOODS: Expendable items used by humans for nutrition, enjoyment, or hygiene (e.g., food, beverages, grooming products, cigarettes, gasoline, firewood, etc.).

COUNTERFEITING/FORGERY: The altering, copying, or imitation of something, without authority or right, with the intent to deceive or defraud by passing the copy or thing altered or imitated as that which is original or genuine; or the selling, buying, or possession of an altered, copied, or imitated thing with the intent to deceive or defraud.

CRIME RATE PER 1,000: Number of crimes committed for every 1,000 residents. Breaking down the number of crimes by size of population is one way to gauge how an agency's crime rates compare with those of other agencies. Crime Rate per 1,000 is calculated by dividing the agency's number of crimes by the agency's population and multiplying the result by 1,000. ((Crimes/Population)*1,000)

CURFEW/LOITERING/VAGRANCY VIOLATIONS: The violation of a court order, regulation, ordinance, or law requiring the withdrawal of persons from the streets or other specified areas; prohibiting persons from remaining in an area or place in an idle or aimless

manner; or prohibiting persons from going from place to place without visible means of support.

DANGEROUS NONNARCOTIC DRUGS: The drug category "Dangerous Non-narcotic Drugs" includes drugs such as barbiturates, Benzedrine, etc.

DESTRUCTION/DAMAGE/VANDALISM OF PROPERTY: To willfully or maliciously destroy, damage, deface, or otherwise injure real or personal property without the consent of the owner or the person having custody or control of it.

DISORDERLY CONDUCT: Any behavior that tends to disturb the public peace or decorum, scandalizes the community, or shock the public sense of morality.

DRIVING UNDER THE INFLUENCE: Driving or operating a motor vehicle or common carrier while mentally or physically impaired as the result of consuming an alcoholic beverage or using a drug or narcotic. This offense includes driving while intoxicated and operating a bus, train, streetcar, boat, etc., while under the influence.

DRUG/NARCOTIC OFFENSES: The violation of laws prohibiting the production, distribution, and/or use of certain controlled substances and the equipment or devices utilized in their preparation and/or use.

DRUNKENNESS: To drink alcoholic beverages to the extent that one's mental faculties and physical coordination are substantially impaired. Included are drunk and disorderly, common drunkard, habitual drunkard, and intoxication.

EMBEZZLEMENT: The unlawful misappropriation by an offender to his/her own use or purpose of money, property, or some other thing of value entrusted to his/her care, custody, or control.

EXTORTION/BLACKMAIL: To unlawfully obtain money, property, or any other thing of value, either tangible or intangible, through the use or threat of force, misuse of authority, threat of criminal prosecution, threat of destruction of reputation or social standing, or through other coercive means.

FAMILY OFFENSES, NON-VIOLENT: Unlawful, non-violent acts by a family member (or legal guardian) which threaten the physical, mental, or economic well-being or morals of another family member and which are not classifiable as other offenses, such as Assault, Incest, and Statutory Rape. This offense includes: abandonment, desertion, neglect, non-support, nonviolent abuse, and nonviolent cruelty to other family members. It also includes the nonpayment of court-ordered alimony, as long as it is not considered to be "Contempt of Court" within the reporting jurisdiction.

FIREARMS: Weapons that fire a shot by force of an explosion, e.g., handguns, rifles, shotguns, etc., but not "BB," pellet, or gas-powered guns.

FONDLING: The touching of the private body parts of another person for the purpose of sexual gratification, without the consent of the victim, including instances where the victim is incapable of giving consent because of his/her age or because of his/her temporary or

permanent mental or physical incapacity. For National Incident Based Reporting (NIBRS) purposes, this falls under the category of "Sex Offenses".

FRAUD: The intentional perversion of the truth for the purpose of inducing another person or other entity in reliance upon it to part with something of value or to surrender a legal right.

GAMBLING OFFENSES: To unlawfully bet or wager money or something else of value; assist, promote, or operate a game of chance for money or some other stake; possess or transmit wagering information; manufacture, sell, purchase, possess, or transport gambling equipment, devices, or goods; or tamper with the outcome of a sporting event or contest to gain a gambling advantage.

GROUP A OFFENSES: Agencies that submit data using the National Incident Based Reporting (NIBRS) system submit detailed data on 22 "Group A" Offenses, which include: Arson, Assault Offenses, Bribery, Burglary, Counterfeiting/Forgery, Destruction/Damage/Vandalism of Property, Drug/Narcotic Offenses, Embezzlement, Extortion/Blackmail, Fraud Offenses, Gambling Offenses, Homicide Offenses, Kidnapping/Abduction, Larceny/Theft Offenses, Motor Vehicle Theft, Pornography/Obscene Material, Prostitution Offenses, Robbery, Sex Offenses (Forcible), Sex Offenses (Non-forcible), Stolen Property Offenses, and Weapon Law Violations. In contrast, agencies that submit data using the Summary Based Reporting system only submit detailed data on the eight "Index Crimes." (NIBRS agencies also submit arrest data on 10 "Group B Offenses.")

GROUP B OFFENSES: Agencies that submit data using the National Incident Based Reporting (NIBRS) system submit arrest data on the 10 "Group B Offenses" of Bad Checks, Curfew/Loitering/Vagrancy Violations, Disorderly Conduct, DUI, Drunkenness, Family Offenses (Non-violent), Liquor Law Violations, Peeping Tom, Trespass, and All Other Offenses. (NIBRS agencies also submit detailed data on 22 "Group A Offenses.")

HATE CRIME: A criminal offense committed against a person or property which is motivated, in whole or in part, by the offender's bias against a race, religion, ethnic/national origin group, sexual orientation group, or disability.

HISPANIC – ETHNICITY: All persons of Mexican, Puerto Rican, Cuban, Central or South American, or other Spanish culture or origin, regardless of race. The other category of ethnicity is Non-Hispanic.

HOMICIDE: The willful (non-negligent) killing of one human being by another.

HOUSEHOLD GOODS: Beds, chairs, desks, sofas, tables, refrigerators, stoves, washers/dryers, air conditioning and heating equipment, or small appliances, etc.

INCEST: Non-forcible sexual intercourse between persons who are related to each other within the degrees wherein marriage is prohibited by law. For National Incident Based Reporting (NIBRS) purposes, this falls under the category of "Sex Offenses, Non-forcible/Consensual".

INDEX CRIMES: "Index Crimes" (also referred to as "Part I Crimes") are the offenses of Homicide, Rape, Robbery, Aggravated Assault, Burglary, Larceny/Theft, Motor Vehicle Theft, and Arson.

INTIMIDATION: To unlawfully place another person in reasonable fear of bodily harm through the use of threatening words and/or other conduct, but without displaying a weapon or subjecting the victim to actual physical attack.

JEWELRY/PRECIOUS METALS: Bracelets, necklaces, rings, watches, etc. and gold, silver, platinum, etc.

JUVENILE: Any individual 17 years of age or younger.

KIDNAPPING/ABDUCTION: The unlawful seizure, transportation, and/or detention of a person against his/her will, or of a minor without the consent of his/her custodial parent(s) or legal guardian.

KNIFE/CUTTING INSTRUMENT: Any device that can be used as a knife or a cutting instrument, including, but not limited to: knife, ax, ice pick, screwdriver, or switchblade.

LARCENY/THEFT: The unlawful taking, carrying, leading, or riding away of property from the possession, or constructive possession, of another person.

LIQUOR LAW VIOLATIONS: The violation of laws or ordinances prohibiting the manufacture, sale, purchase, transportation, possession, or use of alcoholic beverages. Does not include the separate offenses of Driving Under the Influence and Drunkenness.

LIVESTOCK: Living farm animals, e.g., cattle, chickens, hogs, horses, sheep, etc., but not household pets, such as dogs and cats.

MANSLAUGHTER BY NEGLIGENCE: The killing of another person through gross negligence.

MOTOR VEHICLE: A self-propelled vehicle that runs on land surface and not on rails.

MOTOR VEHICLE THEFT: The theft of a Motor Vehicle.

Theft is defined as "the unlawful taking, carrying, leading, or riding away of property from the possession, or constructive possession, of another person". A Motor Vehicle is defined as: "a self-propelled vehicle that runs on land surface and not on rails".

MURDER: see Homicide.

NATIONAL INCIDENT BASED REPORTING: Incident Based Reporting (IBR or NIBRS) uses computerized data systems to collect details about the offenses, victims, offenders, property, and arrests involved in each crime incident. Because it gathers more detailed data than the traditional Summary reporting program, it is possible to analyze various aspects of the crime which is occurring in our society, and provide law enforcement administrators, elected officials, and other planners and policy makers with the precise information they need.

NON-HISPANIC - ETHNICITY: All persons, regardless of race, who do not fit the definition of the Hispanic ethnic group.

OPIUM OR COCAINE AND THEIR DERIVATIVES: The drug category "Opium or Cocaine and their Derivatives" includes the drugs of opium, cocaine, morphine, heroin, codeine, and other similar narcotics.

PART I CRIMES: Part I Crimes (also referred to as "Index Crimes") are the offenses of Homicide, Rape, Robbery, Aggravated Assault, Burglary, Larceny/Theft, Motor Vehicle Theft, and Arson.

PART II CRIMES: Part II Crimes encompass all other crime classifications outside those defined as Part I Crimes. Agencies that submit Summary based data collect only arrest data for Part II Crimes. Part II crimes include: Simple Assaults, Counterfeiting/Forgery, Fraud, Embezzlement, Stolen Property Offenses, Vandalism, Weapons Offenses, Prostitution and Commercialized Vice, Sex Offenses (except rape, prostitution), Drug Abuse Violations, Gambling, Family Offenses (non-violent), DUI, Liquor Laws, Drunkenness, Disorderly Conduct, Vagrancy, Curfew and Loitering, and All Other Offenses.

PEEPING TOM: To secretly look through a window, doorway, keyhole, or other aperture for the purpose of voyeurism.

PERSONAL WEAPON: Hands, fists, feet, teeth, etc.

PORNOGRAPHY/OBSCENE MATERIAL: The violation of laws or ordinances prohibiting the manufacture, publishing, sale, purchase, or possession of sexually explicit material, e.g., literature, photographs, etc.

PROPERTY CRIMES: The offenses of Burglary, Larceny/Theft, Motor Vehicle Theft, and Arson.

PROSTITUTION OFFENSES: To unlawfully engage in or promote sexual activities for profit.

RAPE: The carnal knowledge of a person, without the consent of the victim, including incidents where the victim is incapable of giving consent because of his/her age or because of his/her temporary or permanent mental or physical incapacity. For National Incident Based Reporting (NIBR) purposes, this falls under the category of "Sex Offenses".

ROBBERY: The taking, or attempting to take, anything of value under confrontational circumstances from the control, custody, or care of another person by force or threat of force or violence and/or by putting the victim in fear of immediate harm.

RUNAWAY: A person under 18 years of age who has left home without the permission of his/her parent(s) or legal guardian. **The FBI no longer collects runaway data as part of the FBI's UCR program*.*

SEX OFFENSES: Any sexual act directed against another person, without the consent of the victim, including incidents where the victim is incapable of giving consent. In National Incident

Based Reporting (NIBRS) this includes the categories of Rape, Sodomy, Sexual Assault with an Object, and Fondling.

SEX OFFENSES, NON-FORCIBLE OR CONSENSUAL: Unlawful, non-forcible sexual intercourse. In National Incident Based Reporting (NIBRS) this includes the categories of Incest and Statutory Rape.

SEX OFFENSES (NOT RAPE, PROSTITUTION): Include all offenses against chastity, common decency, morals, and the like, such as: Incest, Indecent Exposure, Indecent Liberties, Sodomy or Crime Against Nature, Statutory Rape (no force), etc.

SEXUAL ASSAULT WITH AN OBJECT: To use an object or instrument to unlawfully penetrate, however slightly, the genital or anal opening of the body of another person, without the consent of the victim, including instances where the victim is incapable of giving consent because of his/her age or because of his/her temporary or permanent mental or physical incapacity. For National Incident Based Reporting (NIBRS) purposes, this falls under the category of "Sex Offenses".

SIMPLE ASSAULT: All assaults which do not involve the use of a firearm, knife/cutting instrument, or other dangerous weapon and in which there were no serious or aggravated injuries to the victim.

Simple Assault is NOT considered an "Index Crime" and simple assaults are not included in breakdowns of "Index Crimes" or analyses of aggravated assaults. See the definition of Aggravated Assault.

SODOMY: Oral or anal sexual intercourse with another person, without the consent of the victim, including instances where the victim is incapable of giving consent because of his/her age or because of his/her temporary or permanent mental or physical incapacity. For National Incident Based Reporting (NIBRS) purposes, this falls under the category of "Sex Offenses".

STATUTORY RAPE: Non-forcible sexual intercourse with a person who is under the statutory age of consent. For National Incident Based Reporting (NIBRS) purposes, this falls under the category of "Sex Offenses, Non-forcible".

STOLEN PROPERTY OFFENSES: Receiving, buying, selling, possessing, concealing, or transporting any property with the knowledge that it has been unlawfully taken, as by burglary, embezzlement, fraud, larceny, robbery, etc.

SYNTHETIC NARCOTICS: The drug category "Synthetic Narcotics" includes all manufactured narcotics which can cause true drug addiction (Demerol, methadone, etc.).

THEFT: (also referred to as Larceny or Larceny/Theft) The unlawful taking, carrying, leading, or riding away of property from the possession, or constructive possession, of another person.

TOTAL CRIME INDEX: Total number of "Index Crimes" or "Part I Crimes" reported by an agency.

TRESPASS OF REAL PROPERTY: To unlawfully enter land, a dwelling, or other real property.

UNIFORM CRIME REPORTING (UCR): A city, county, and state law enforcement program that provides a nationwide view of crime based on the submission of statistics by law enforcement agencies throughout the country. Data submitted in the Summary based program is mostly limited to the reporting of known "Index Crimes" and criminal arrest data. Data submitted in the National Incident Based Reporting (NIBRS) program gathers more detailed data than does the Summary based program.

VAGRANCY: see Curfew/Loitering/Vagrancy Violations.

VANDALISM: see Destruction/Damage/Vandalism of Property.

VIOLENT CRIMES: The offenses of Homicide, Rape, Robbery, and Aggravated Assault.

WEAPON LAW VIOLATIONS: The violation of laws or ordinances prohibiting the manufacture, sale, purchase, transportation, possession, concealment, or use of firearms, cutting instruments, explosives, incendiary devices, or other deadly weapons.

WHITE - RACE: A person having origins in any of the original peoples of Europe, North Africa, or the Middle East. The other categories of race are Black, American Indian or Alaskan Native, Asian and Pacific Islander.