

### BUREAU OF CRIMINAL IDENTIFICATION

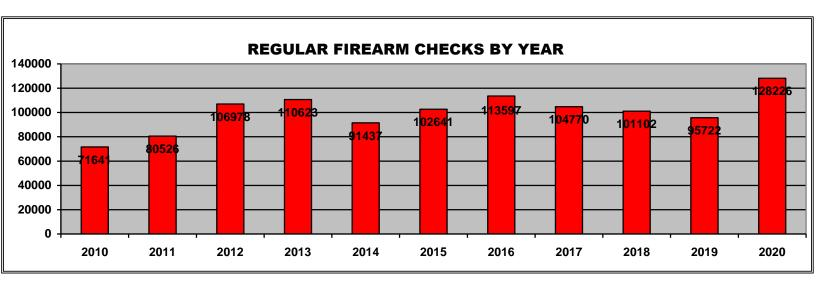
# FIREARM STATISTICAL REVIEW

**THIRD QUARTER 2020** 

## Brady Monthly Totals (12 Months) REGULAR FIREARM CHECKS (Not Individual Sales)

Month	Total	Denials	Denial Reasons						Denial %				
			WAR	Fel	State	D۷	Drug	Ment	IA	PΟ	PF	DD	
Sep '20	13,410	150	1	42	22	14	19	20	5	16	11	0	1.1%
Aug '20	12,627	134	2	42	28	7	12	5	5	19	14	0	1.1%
Jul '20	14,619	136	1	51	22	7	18	13	4	14	6	0	.93%
Jun '20	17,789	232	5	57	58	12	30	18	7	35	10	0	1.3%
May '20	13,458	211	4	41	51	16	36	11	5	35	12	0	1.6%
Apr '20	17,279	249	1	66	47	10	47	12	12	40	14	0	1.4%
Mar '20	23,211	343	4	100	80	16	77	14	23	25	4	0	1.5%
Feb '20	8538	139	4	25	33	12	20	4	8	22	11	0	1.6%
Jan '20	7295	101	2	25	20	10	17	5	1	17	4	0	1.4%
Dec '19	13427	146	8	26	31	14	24	6	3	28	6	0	1.1%
Nov '19	10024	120	4	29	25	6	23	5	3	18	7	0	1.2%
Oct '19	7609	144	10	30	33	10	20	2	6	25	8	0	1.9%
TOTALS	159286	2105	58	454	443	125	347	91	72	289	88	1	1.3%

<sup>\*</sup> Note: WAR = Warrant, FeI = Felony, State = State Prohibitor (includes Juvenile Adjudications, Court Orders, and domestic Assault under 76-5-102 that cannot be included in the federal MCDV numbers), DV = Domestic Violence, Drug = Drug Prohibitor, Ment = /Mental Defective, IA = Illegal Alien, P O = Protective Order, PF = Pending Felony, DD = Dishonorable Discharge



#### FIREARM CHECKS BY COUNTY

#### **THIRD QUARTER 2020**

There were 40,656 regular firearm requests to purchase or redeem weapons during the 3<sup>rd</sup> quarter of 2020. 420 requests were denied. The following tables reflect transfer requests by county, and the % of checks.

COUNTY	REQUESTS	PERCENT	COUNTY	REQUESTS	PERCENT
BEAVER	323	.79%	PIUTE	0	.0%
BOX ELDER	299	.74%	RICH	1	.002%
CACHE	2043	5.0%	SALT LAKE	12654	31.1%
CARBON	314	.77%	SAN JUAN	57	.14%
DAGGETT	0	0%	SANPETE	274	.67%
DAVIS	2856	7.0%	SEVIER	436	1.1%
DUCHESNE	336	.83%	SUMMIT	293	.72%
EMERY	83	.20%	TOOELE	823	2.0%
GARFIELD	86	.21%	UINTAH	1120	2.8%
GRAND	85	.21%	UTAH	8318	20.5%
IRON	1461	3.6%	WASATCH	545	1.3%
JUAB	88	.22%	WASHINGTON	3317	8.2%
KANE	102	.25%	WAYNE	46	.11%
MILLARD	283	.70%	WEBER	4339	10.7%
MORGAN	74	.18%	TOTAL	40,656	100%

- All percentages rounded
- Recording process for counties corrected in October 2014

#### **DENIALS**

Month	Total	Denials		Denial Reasons							Denial %		
			WAR	Fel	State	*D V	Drug	Ment	IA	*P O	PF	DD	
Sep '20	13,410	150	1	42	22	14	19	20	5	16	11	0	1.1%
Aug '20	12,627	134	2	42	28	7	12	5	5	19	14	0	1.1%
Jul '20	14,619	136	1	51	22	7	18	13	4	14	6	0	.93%

<sup>\*</sup> Note: WAR = Warrant, FeI = Felony, State = State Prohibitor (includes Juvenile Adjudications, Court Orders, and domestic Assault under 76-5-102 that cannot be included in the federal MCDV numbers), , DV = Domestic Violence, Drug = Drug Prohibitor, Ment = Mental Defective, IA = Illegal Alien, PO = Protective Order, PF = Pending Felony, DD = Dishonorable Discharge

1,210 Regular Firearm Requests were pawn redemptions, of which 21 (1.7%) were denied. 39,446 Regular Firearm Requests were sales of new or used weapons, of which 399 (1.0%) were denied.

There were 32,194 requests for Concealed Firearm Permit Verifications for the 3<sup>rd</sup> Qtr. of 2020 for the purchase or redemption of firearms.

#### **CONCEALED FIREARMS 3rd QUARTER 2020**

#### **OVERVIEW**

701,578 Total Valid Permits as of September 30, 2020 422,242 Permit Holders are non-residents 279,336 Permit Holders are Utah residents

21,189 Permits Issued 3rd Quarter 17,849 Permits Renewed 3rd Quarter 537 Applications Denied 3rd Quarter 109 Permits Revoked 3rd Quarter 308 Permits Suspended 3rd Quarter

3,128 Total Valid Provisional Permits as of September 30, 2020 79 Provisional Permit Holders are non-residents 3,049 Provisional Permit Holders are Utah residents

828 Provisional Permits Issued 3rd Quarter
7 Provisional Permits Denied 3rd Quarter
6 Provisional Permits Suspended 3rd Quarter
2 Provisional Permits Revoked 3rd Quarter

969 new concealed carry applications or active concealed firearm permits were denied, revoked or suspended during the 3rd quarter of 2020. The applicant has the right to appeal to the Concealed Firearm Review Board, which will review the reason for denial. Approximately 20 revocation, denial, and suspension appeals are reviewed by the Concealed Firearm Review Board each quarter; the Board overturns approximately 1% after review.

A permit application may be denied for any of the following reasons:

- 1. Felony conviction
- 2. Convicted of an offense involving the use of alcohol
- 3. Convicted of a crime of violence
- 4. Convicted of any offenses involving controlled substance
- 5. Convicted of an offense of moral turpitude (fraud, theft, tax evasion, issuing bad checks, robbery, bribery, perjury, extortion, arson, criminal mischief, falsifying government records, forgery, receiving stolen property, burglary, vandalism, kidnapping)
- 6. Convicted of an offense involving domestic violence
- 7. Has been adjudicated as mentally incompetent
- 8. Is not qualified to purchase and possess a dangerous weapon or handgun pursuant to federal or Utah state law
- 9. Cause to believe applicant may be a danger to self or others by evidence including but not restricted to:
  - A. Past pattern of behavior involving unlawful violence or threats of unlawful violence
  - B. Past participation in incidents involving unlawful violence or threats of unlawful violence
  - C. Conviction of any offense in involving weapons violations
- 10. Submitting insufficient fingerprints for the Federal Bureau of Investigation to conduct a search of its files for criminal history information.

When assessing good character the bureau may consider mitigating circumstances. Mitigating circumstances may include length of time since an offense, number of offenses, and type of offenses.

#### **DENIALS 3rd QUARTER 2020**

544 Concealed Carry Permit applications were denied during the 3rd quarter of 2020. Listed below are the reasons for denial.

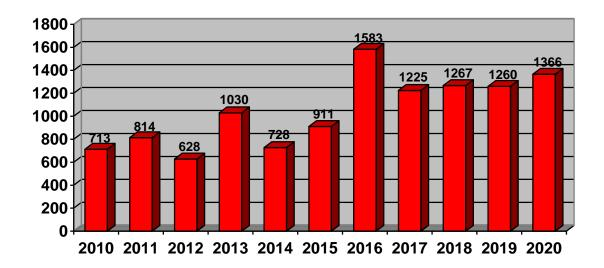
REASON	JULY '20	AUG '20	SEPT '20
ALCOHOL VIOLATION	22	34	35
PROTECTIVE ORDER	9	12	5
WANTED PERSON	2	2	3
FIREARM OFFENSE	0	0	0
THREAT TO SELF/OTHERS	3	3	1
DOMESTIC VIOLENCE	13	48	36
MORAL TURPITUDE	9	30	35
CONTROLLED SUBSTANCE	8	16	11
FELONY	19	36	56
INSUFFICIENT FINGERPRINTS	20	21	28
OTHER	4	11	12
TOTAL	109	213	222

#### Felonies included:

Wire Fraud
DUI with Injury
Possession of Controlled Substance
Rape
Rioting
Aggravated Assault

Lewd Acts with a Child Manslaughter Theft Witness Tampering Embezzlement Strangulation

#### **DENIALS**



<sup>\*</sup>Some permit holders had multiple charges, however only the most serious charge is represented.

#### **REVOCATIONS 3rd QUARTER 2020**

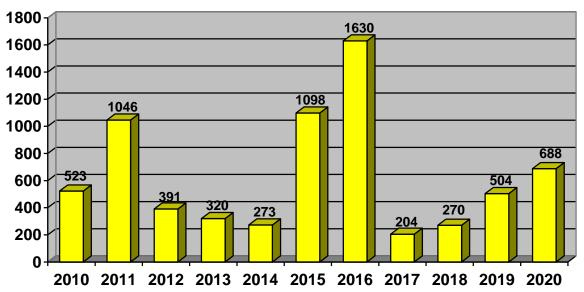
111 Concealed Carry Permits were revoked during the 3rd quarter of 2020. Listed below are the reasons for revocation.

REASON	JULY '20	AUG '20	SEPT '20
ALCOHOL VIOLATION	20	19	22
PROTECTIVE ORDER	0	0	0
WANTED PERSON	0	0	0
FIREARM OFFENSE	0	0	0
THREAT TO SELF/OTHERS	3	1	2
DOMESTIC VIOLENCE	3	4	3
MORAL TURPITUDE	6	5	7
CONTROLLED SUBSTANCE	1	1	2
FELONY	4	4	4
INSUFFICIENT FINGERPRINTS	0	0	0
OTHER	0	0	0
TOTAL	37	34	40

#### Felonies included:

Forcible Sex Abuse Possess of Control Substance Threat of Violence Burglary Aggravated Assault Fraud by Wire

#### **REVOCATIONS**



 $<sup>{}^{\</sup>star}$ Some permit holders had multiple charges, however only the most serious charge is represented.

#### **SUSPENSIONS 3rd QUARTER 2020**

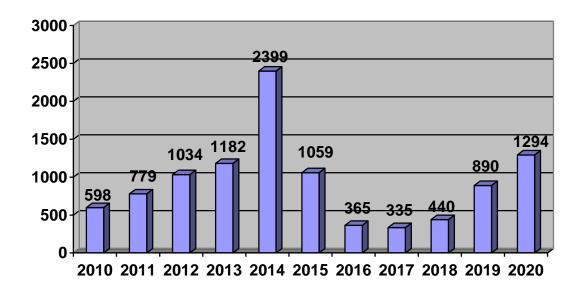
314 Concealed Carry Permits were suspended during the 3rd quarter of 2020. Listed below are the reasons for suspension.

REASON	JULY '20	AUG '20	SEPT '20
ALCOHOL VIOLATION	8	5	5
PROTECTIVE ORDER	29	31	51
WANTED PERSON	2	2	7
FIREARM OFFENSE	0	0	0
THREAT TO SELF/OTHERS	5	3	1
DOMESTIC VIOLENCE	6	4	2
MORAL TURPITUDE	10	7	9
CONTROLLED SUBSTANCE	1	0	4
FELONY	27	15	50
INSUFFICIENT FINGERPRINTS	0	0	0
OTHER	5	3	22
TOTAL	93	70	151

#### Felonies included:

Child Abuse Aggravated Sexual Abuse Rape of a Child Aggravated Assault Animal Torture Murder Incest Sexual Assault Kidnapping

#### **SUSPENSIONS**



<sup>\*</sup>Some permit holders had multiple charges, however only the most serious charge is represented.