

### BUREAU OF CRIMINAL IDENTIFICATION

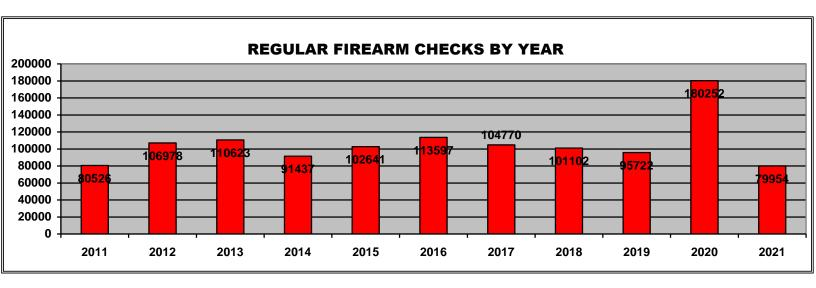
# FIREARM STATISTICAL REVIEW

**SECOND QUARTER 2021** 

## Brady Monthly Totals (12 Months) REGULAR FIREARM CHECKS (Not Individual Sales)

	Denial Reasons												
Month	Total	Denials		Delliai Reasolis						Denial %			
			WAR	Fel	State	DV	Drug	Ment	IA	PΟ	PF	DD	
Jun '21	8975	117	3	35	26	9	10	4	6	16	8	0	1.3%
May '21	10,336	149	5	53	20	11	17	8	4	24	7	0	1.4%
Apr '21	13,617	192	4	49	38	14	22	14	8	30	12	1	1.4%
Mar '21	17,665	227	7	60	38	15	37	12	6	25	27	0	1.3%
Feb '21	11,564	109	2	31	21	6	13	3	1	25	7	0	.94%
Jan '21	17,797	168	6	45	36	11	20	14	3	25	8	0	.94%
Dec '20	18,084	138	3	36	23	10	15	10	3	25	13	0	.76%
Nov '20	19,374	172	3	49	28	9	22	8	9	34	10	0	.90%
Oct '20	14,568	131	5	36	28	9	12	6	2	21	12	0	.90%
Sep '20	13,410	150	1	42	22	14	19	20	5	16	11	0	1.1%
Aug '20	12,627	134	2	42	28	7	12	5	5	19	14	0	1.1%
Jul '20	14,619	136	1	51	22	7	18	13	4	14	6	0	.93%
TOTALS	172,636	1823	42	529	330	122	217	117	56	274	135	1	1.1%

<sup>\*</sup> Note: WAR = Warrant, FeI = Felony, State = State Prohibitor (includes Juvenile Adjudications, Court Orders, and domestic Assault under 76-5-102 that cannot be included in the federal MCDV numbers), DV = Domestic Violence, Drug = Drug Prohibitor, Ment = /Mental Defective, IA = Illegal Alien, P O = Protective Order, PF = Pending Felony, DD = Dishonorable Discharge



#### FIREARM CHECKS BY COUNTY

#### **SECOND QUARTER 2021**

There were 32,928 regular firearm requests to purchase or redeem weapons during the 2<sup>nd</sup> quarter of 2021. 458 requests were denied. The following tables reflect transfer requests by county, and the % of checks.

COUNTY	REQUESTS	PERCENT	COUNTY	REQUESTS	PERCENT
BEAVER	234	.71%	PIUTE	0	.0%
BOX ELDER	285	.87%	RICH	2	.01%
CACHE	1685	5.1%	SALT LAKE	9969	30.28%
CARBON	308	.94%	SAN JUAN	100	.30%
DAGGETT	0	0%	SANPETE	312	.95%
DAVIS	2521	7.7%	SEVIER	377	1.1%
DUCHESNE	320	.97%	SUMMIT	255	.77%
EMERY	56	.17%	TOOELE	676	2.1%
GARFIELD	73	.22%	UINTAH	925	2.8%
GRAND	114	.35%	UTAH	6215	18.9%
IRON	1289	3.9%	WASATCH	422	1.3%
JUAB	104	.32%	WASHINGTON	2700	8.2%
KANE	88	.27%	WAYNE	23	.07%
MILLARD	225	.68%	WEBER	3597	10.9%
MORGAN	53	.16%	TOTAL	32,928	100%

- All percentages rounded
- Recording process for counties corrected in October 2014

#### **DENIALS**

Month	Total	Denials		Denial Reasons							Denial %		
			WAR	Fel	State	*D V	Drug	Ment	IA	*P O	PF	DD	
Jun '21	8975	117	3	35	26	9	10	4	6	16	8	0	1.3%
May '21	10,336	149	5	53	20	11	17	8	4	24	7	0	1.4%
Apr '21	13,617	192	4	49	38	14	22	14	8	30	12	1	1.4%

<sup>\*</sup> Note: WAR = Warrant, FeI = Felony, State = State Prohibitor (includes Juvenile Adjudications, Court Orders, and domestic Assault under 76-5-102 that cannot be included in the federal MCDV numbers), , DV = Domestic Violence, Drug = Drug Prohibitor, Ment = Mental Defective, IA = Illegal Alien, PO = Protective Order, PF = Pending Felony, DD = Dishonorable Discharge

950 Regular Firearm Requests were pawn redemptions, of which 8 (.84%) were denied. 31,978 Regular Firearm Requests were sales of new or used weapons, of which 450 (1.4%) were denied.

There were 32,149 requests for Concealed Firearm Permit Verifications for the 2<sup>nd</sup> Qtr. of 2021 for the purchase or redemption of firearms.

#### **CONCEALED FIREARMS 2nd QUARTER 2021**

#### **OVERVIEW**

727,290 Total Valid Permits as of June 30, 2021 429,985 Permit Holders are non-residents 297,305 Permit Holders are Utah residents

21,801 Permits Issued 2nd Quarter19,179 Permits Renewed 2nd Quarter479 Applications Denied 2nd Quarter83 Permits Revoked 2nd Quarter265 Permits Suspended 2nd Quarter

3,829 Total Valid Provisional Permits as of June 30, 2021 105 Provisional Permit Holders are non-residents 3,724 Provisional Permit Holders are Utah residents

512 Provisional Permits Issued 2nd Quarter17 Provisional Permits Denied 2nd Quarter7 Provisional Permits Suspended 2nd Quarter3 Provisional Permits Revoked 2nd Quarter

854 new concealed carry applications or active concealed firearm permits were denied, revoked or suspended during the 2nd quarter of 2021. The applicant has the right to appeal to the Concealed Firearm Review Board, which will review the reason for denial. Approximately 20 revocation, denial, and suspension appeals are reviewed by the Concealed Firearm Review Board each quarter; the Board overturns approximately 1% after review.

A permit application may be denied for any of the following reasons:

- 1. Felony conviction
- 2. Convicted of an offense involving the use of alcohol
- 3. Convicted of a crime of violence
- 4. Convicted of any offenses involving controlled substance
- 5. Convicted of an offense of moral turpitude (fraud, theft, tax evasion, issuing bad checks, robbery, bribery, perjury, extortion, arson, criminal mischief, falsifying government records, forgery, receiving stolen property, burglary, vandalism, kidnapping)
- 6. Convicted of an offense involving domestic violence
- 7. Has been adjudicated as mentally incompetent
- 8. Is not qualified to purchase and possess a dangerous weapon or handgun pursuant to federal or Utah state law
- 9. Cause to believe applicant may be a danger to self or others by evidence including but not restricted to:
  - A. Past pattern of behavior involving unlawful violence or threats of unlawful violence
  - B. Past participation in incidents involving unlawful violence or threats of unlawful violence
  - C. Conviction of any offense in involving weapons violations
- 10. Submitting insufficient fingerprints for the Federal Bureau of Investigation to conduct a search of its files for criminal history information.

When assessing good character, the bureau may consider mitigating circumstances. Mitigating circumstances may include length of time since an offense, number of offenses, and type of offenses.

#### **DENIALS 2nd QUARTER 2021**

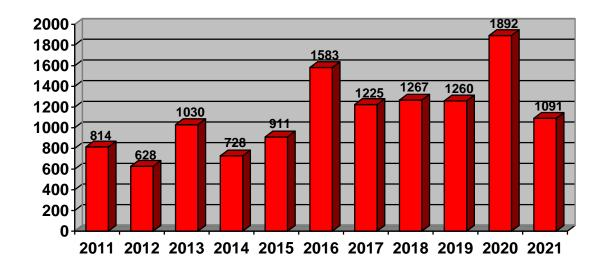
496 Concealed Carry Permit applications were denied during the 2nd quarter of 2021. Listed below are the reasons for denial.

REASON	APR '21	MAY '21	JUN '21
ALCOHOL VIOLATION	18	18	16
PROTECTIVE ORDER	10	2	5
WANTED PERSON	5	3	6
FIREARM OFFENSE	0	0	0
THREAT TO SELF/OTHERS	1	0	1
DOMESTIC VIOLENCE	34	33	32
MORAL TURPITUDE	17	17	15
CONTROLLED SUBSTANCE	14	7	5
FELONY	37	61	46
INSUFFICIENT FINGERPRINTS	27	27	20
OTHER	3	9	7
TOTAL	166	177	153

#### Felonies included:

Sex Abuse of a Child Battery False Imprisonment Witness Tampering Fraud Burglary Assault
Rape
Hit and Run
Stolen Credit Cards
Domestic Violence
Distribute Controlled Substance

#### **DENIALS**



<sup>\*</sup>Some permit holders had multiple charges, however only the most serious charge is represented.

#### **REVOCATIONS 2nd QUARTER 2021**

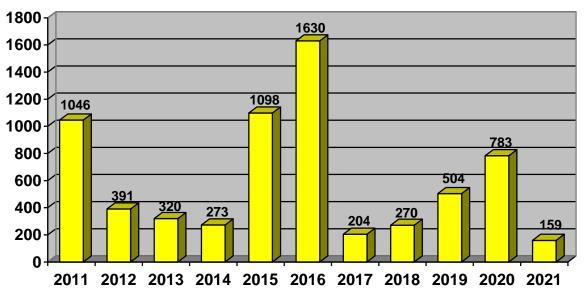
86 Concealed Carry Permits were revoked during the 2nd quarter of 2021. Listed below are the reasons for revocation.

REASON	APR '21	MAY '21	JUN '21
ALCOHOL VIOLATION	15	12	13
PROTECTIVE ORDER	0	0	0
WANTED PERSON	0	0	0
FIREARM OFFENSE	0	0	0
THREAT TO SELF/OTHERS	1	0	1
DOMESTIC VIOLENCE	4	1	5
MORAL TURPITUDE	3	11	2
CONTROLLED SUBSTANCE	1	1	0
FELONY	4	3	7
INSUFFICIENT FINGERPRINTS	0	0	0
OTHER	0	1	1
TOTAL	28	29	29

#### Felonies included:

Sexual Exploitation DUI Robbery Child Abuse Possession of Controlled Substance Assault

#### **REVOCATIONS**



 $<sup>{}^{\</sup>star}$ Some permit holders had multiple charges, however only the most serious charge is represented.

#### **SUSPENSIONS 2nd QUARTER 2021**

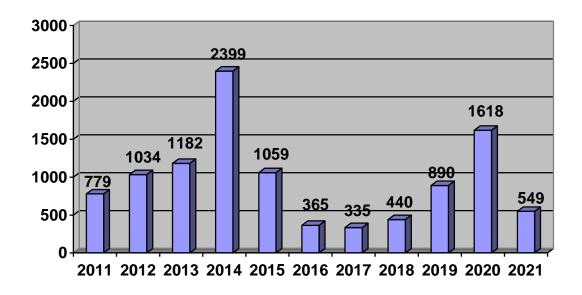
272 Concealed Carry Permits were suspended during the 2nd quarter of 2021. Listed below are the reasons for suspension.

REASON	APR '21	MAY '21	JUN '21
ALCOHOL VIOLATION	5	7	5
PROTECTIVE ORDER	19	28	32
WANTED PERSON	5	3	2
FIREARM OFFENSE	0	0	0
THREAT TO SELF/OTHERS	2	2	3
DOMESTIC VIOLENCE	2	8	2
MORAL TURPITUDE	5	12	6
CONTROLLED SUBSTANCE	0	4	2
FELONY	28	36	34
INSUFFICIENT FINGERPRINTS	0	0	0
OTHER	5	10	5
TOTAL	71	110	91

#### Felonies included:

Rape Poss W/intent to Distribute Aggravated Assault Forgery False Report to Police Inducing Panic Sex Abuse of a Child Sodomy on a Child

#### **SUSPENSIONS**



<sup>\*</sup>Some permit holders had multiple charges, however only the most serious charge is represented.