UTAH DEPARTMENT OF PUBLIC SAFETY



BUREAU OF CRIMINAL IDENTIFICATION

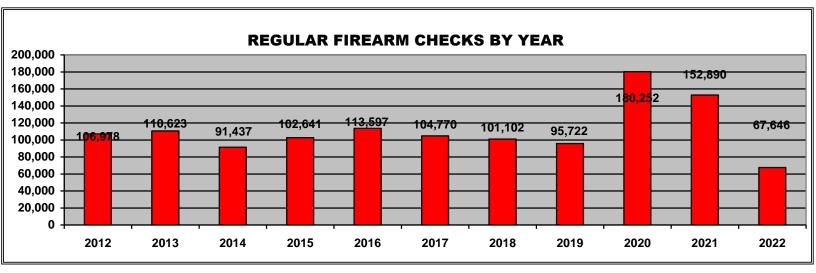
FIREARM STATISTICAL REVIEW

SECOND QUARTER 2022

Brady Monthly Totals (12 Months) REGULAR FIREARM CHECKS (Not Individual Sales)

Month	Total	Denials		Denial Reasons						Denial %			
			WAR	Fel	State	DV	Drug	Ment	IA	ΡO	PF	DD	
Jun '22	12,152	152	8	38	41	8	17	13	5	20	2	0	1.3%
May '22	10,119	139	4	33	25	9	30	11	2	21	4	0	1.4%
Apr '22	11,382	128	2	36	23	10	18	7	7	14	11	0	1.1%
Mar '22	13,914	172	8	39	41	15	34	4	7	18	6	0	1.2%
Feb '22	10,848	150	4	42	31	8	21	9	6	20	9	0	1.4%
Jan '22	9231	117	3	36	18	8	15	7	7	18	4	0	1.3%
Dec '21	17,320	170	6	47	24	24	14	12	7	25	11	0	.98%
Nov '21	14,249	150	4	46	27	14	15	7	11	18	8	0	1.05%
Oct '21	11,286	137	1	22	28	20	17	9	8	20	12	0	1.2%
Sep '21	10,683	136	6	31	29	7	16	4	13	20	9	1	1.3%
Aug '21	9942	110	1	32	18	13	19	9	3	11	3	1	1.1%
Jul '21	9456	101	2	26	17	9	13	10	3	12	9	0	1.1%
TOTALS	140,582	1662	49	428	322	145	229	102	79	217	88	2	1.2%

* Note: WAR = Warrant, FeI = Felony, State = State Prohibitor (includes Juvenile Adjudications, Court Orders, and domestic Assault under 76-5-102 that cannot be included in the federal MCDV numbers), DV = Domestic Violence, Drug = Drug Prohibitor, Ment = /Mental Defective, IA = Illegal Alien, P O = Protective Order, PF = Pending Felony, DD = Dishonorable Discharge



FIREARM CHECKS BY COUNTY

SECOND QUARTER 2022

There were 33,653 regular firearm requests to purchase or redeem weapons during the 2nd quarter of 2022. 419 requests were denied. The following tables reflect transfer requests by county, and the % of checks.

COUNTY	REQUESTS	PERCENT	COUNTY	REQUESTS	PERCENT
BEAVER	285	.85%	PIUTE	0	.0%
BOX ELDER	368	1.1%	RICH	4	.01%
CACHE	1457	4.3%	SALT LAKE	9768	29%
CARBON	297	.88%	SAN JUAN	60	.18%
DAGGETT	1	.003%	SANPETE	358	1.1%
DAVIS	2478	7.4%	SEVIER	361	1.1%
DUCHESNE	384	1.1%	SUMMIT	236	.70%
EMERY	103	.31%	TOOELE	957	2.8%
GARFIELD	62	.18%	UINTAH	900	2.7%
GRAND	179	.53%	UTAH	6591	19.6%
IRON	1284	3.8%	WASATCH	382	1.1%
JUAB	91	.27%	WASHINGTON	2899	8.6%
KANE	68	.20%	WAYNE	25	.07%
MILLARD	156	.46%	WEBER	3837	11.4%
MORGAN	62	.18%	TOTAL	33,653	100%

All percentages rounded

Recording process for counties corrected in October 2014

DENIALS

Month	Total	Denials		Denial Reasons							Denial %		
			WAR	Fel	State	*D V	Drug	Ment	IA	*P O	PF	DD	
Jun '22	12,152	152	8	38	41	8	17	13	5	20	2	0	1.3%
May '22	10,119	139	4	33	25	9	30	11	2	21	4	0	1.4%
Apr '22	11,382	128	2	36	23	10	18	7	7	14	11	0	1.1%

* Note: WAR = Warrant, FeI = Felony, State = State Prohibitor (includes Juvenile Adjudications, Court Orders, and domestic Assault under 76-5-102 that cannot be included in the federal MCDV numbers), , DV = Domestic Violence, Drug = Drug Prohibitor, Ment = Mental Defective, IA = Illegal Alien, PO = Protective Order, PF = Pending Felony, DD = Dishonorable Discharge

1,287 Regular Firearm Requests were pawn redemptions, of which 22 (1.7%) were denied. 32,366 Regular Firearm Requests were sales of new or used weapons, of which 397 (1.2%) were denied.

There were 28,792 requests for Concealed Firearm Permit Verifications for the 2nd Qtr. of 2022 for the purchase or redemption of firearms.

CONCEALED FIREARM SECOND QUARTER 2022

OVERVIEW
712,139 Total Valid Permits as of June 30, 2022
427,673 Permit Holders are non-residents
284,466 Permit Holders are Utah residents
10,312 Permits Issued 2nd Quarter
20,800 Permits Renewed 2nd Quarter
216 Applications Denied 2nd Quarter
92 Permits Revoked 2nd Quarter
254 Permits Suspended 2nd Quarter
2,842 Total Valid Provisional Permits as of June 30, 2022
89 Provisional Permit Holders are non-residents
2,753 Provisional Permit Holders are Utah residents
191 Provisional Permits Issued 2nd Quarter
2 Provisional Permits Denied 2nd Quarter
2 Provisional Permits Suspended 2nd Quarter
2 Provisional Permits Revoked 2nd Quarter

568 new concealed carry applications or active concealed firearm permits were denied, revoked or suspended during the 2nd Quarter of 2022. The applicant has the right to appeal to the Concealed Firearm Review Board, which will review the reason for denial. Approximately 20 revocation, denial, and suspension appeals are reviewed by the Concealed Firearm Review Board each quarter; the Board overturns approximately 1% after review.

A permit application may be denied for any of the following reasons:

1. Felony conviction

- 2. Convicted of an offense involving the use of alcohol
- 3. Convicted of a crime of violence
- 4. Convicted of any offenses involving controlled substance

5. Convicted of an offense of moral turpitude (fraud, theft, tax evasion, issuing bad checks, robbery, bribery, perjury, extortion, arson, criminal mischief, falsifying government records, forgery, receiving stolen property, burglary, vandalism, kidnapping)

6. Convicted of an offense involving domestic violence

7. Has been adjudicated as mentally incompetent

8. Is not qualified to purchase and possess a dangerous weapon or handgun pursuant to federal or Utah state law

9. Cause to believe applicant may be a danger to self or others by evidence including but not restricted to:

A. Past pattern of behavior involving unlawful violence or threats of unlawful violence

B. Past participation in incidents involving unlawful violence or threats of unlawful violence

C. Conviction of any offense in involving weapons violations

10. Submitting insufficient fingerprints for the Federal Bureau of Investigation to conduct a search of its files for criminal history information.

When assessing good character, the bureau may consider mitigating circumstances. Mitigating circumstances may include length of time since an offense, number of offenses, and type of offenses.

DENIALS 2nd QUARTER 2022

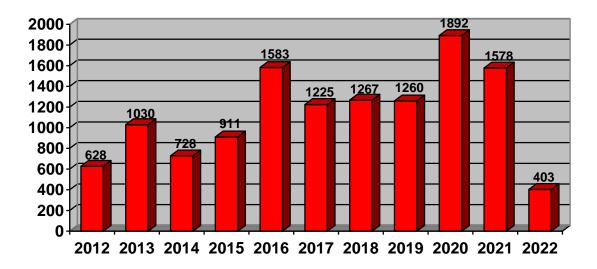
218 Concealed Carry Permit applications were denied during the 2nd Quarter of 2022. Listed below are the reasons for denial.

REASON	APRIL '22	MAY '22	JUNE '22
ALCOHOL VIOLATION	4	6	24
PROTECTIVE ORDER	2	3	3
WANTED PERSON	0	4	1
FIREARM OFFENSE	0	0	0
THREAT TO SELF/OTHERS	1	1	0
DOMESTIC VIOLENCE	12	16	19
MORAL TURPITUDE	11	8	15
CONTROLLED SUBSTANCE	3	1	2
FELONY	22	17	28
INSUFFICIENT FINGERPRINTS	0	0	0
OTHER	4	4	7
TOTAL	59	60	99

Felonies included:

Rape Assault Computer Crimes Burglary Criminal Mischief Grand Theft Murder Forgery Sex Abuse Possession of Controlled Substance Incest with Minor Battery on Police Officer

*Some permit holders had multiple charges, however only the most serious charge is represented.



DENIALS

REVOCATIONS 2nd QUARTER 2022

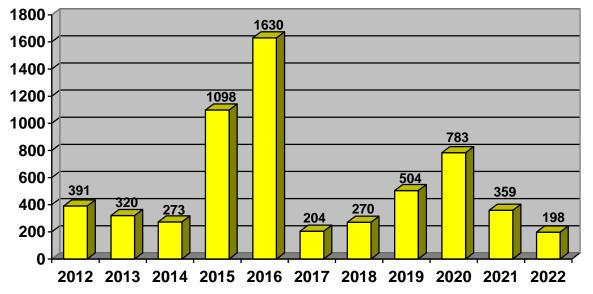
94 Concealed Carry Permits were revoked during the 2nd Quarter of 2022. Listed below are the reasons for revocation.

REASON	APRIL '22	MAY '22	JUNE '22
ALCOHOL VIOLATION	13	19	22
PROTECTIVE ORDER	0	0	0
WANTED PERSON	0	0	0
FIREARM OFFENSE	0	0	0
THREAT TO SELF/OTHERS	1	0	0
DOMESTIC VIOLENCE	0	2	1
MORAL TURPITUDE	7	6	9
CONTROLLED SUBSTANCE	0	3	0
FELONY	5	3	3
INSUFFICIENT FINGERPRINTS	0	0	0
OTHER	0	0	0
TOTAL	26	33	35

Felonies included:

Sexual Assault Hit and Run Fraud Unlawful Possession of a Weapon Child Sex Abuse Theft

*Some permit holders had multiple charges, however only the most serious charge is represented.



REVOCATIONS

SUSPENSIONS 2nd QUARTER 2022

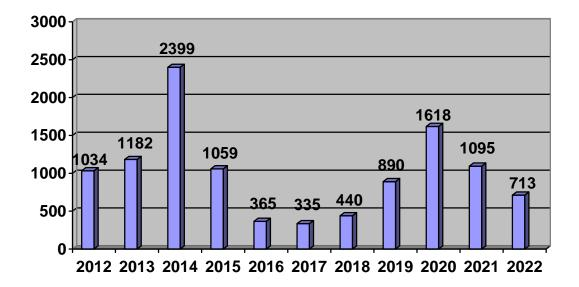
256 Concealed Carry Permits were suspended during the 2nd Quarter of 2022. Listed below are the reasons for suspension.

REASON	APRIL '22	MAY '22	JUNE '22
ALCOHOL VIOLATION	2	4	7
PROTECTIVE ORDER	22	38	29
WANTED PERSON	0	2	2
FIREARM OFFENSE	0	0	1
THREAT TO SELF/OTHERS	1	0	0
DOMESTIC VIOLENCE	2	3	4
MORAL TURPITUDE	7	10	17
CONTROLLED SUBSTANCE	4	3	5
FELONY	27	21	36
INSUFFICIENT FINGERPRINTS	0	0	0
OTHER	3	1	5
TOTAL	68	82	106

Felonies included:

Child Porn Theft Aggravated Assault Sex Abuse DUI with Death Entice Minor Over the Internet Sexual Exploitation Murder

*Some permit holders had multiple charges, however only the most serious charge is represented.



SUSPENSIONS