UTAH DEPARTMENT OF PUBLIC SAFETY



BUREAU OF CRIMINAL IDENTIFICATION

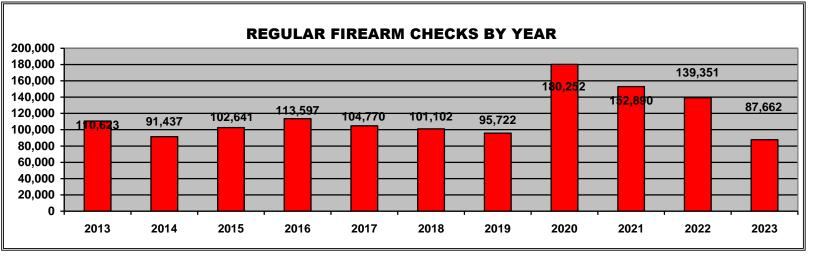
FIREARM STATISTICAL REVIEW

THIRD QUARTER 2023

Brady Monthly Totals (12 Months) REGULAR FIREARM CHECKS (Not Individual Sales)

Month	Total	Denials		Denial Reasons						Denial %			
			WAR	Fel	State	DV	Drug	Ment	IA	ΡO	PF	DD	
Sep '23	9,098	85	5	16	8	8	12	5	10	14	7	0	0.93%
Aug '23	8,471	90	1	26	6	9	16	6	8	7	11	0	1.0%
Jul '23	8,269	80	1	18	7	12	12	9	2	8	11	0	0.96%
Jun '23	9,081	99	7	32	18	8	15	6	0	8	5	0	1.1%
May '23	9,827	96	4	19	22	10	15	5	4	11	6	0	1.0%
Apr '23	10,430	111	4	37	18	9	18	3	6	15	1	0	1.1%
Mar '23	12,798	133	5	36	31	9	17	8	8	15	4	0	1.0%
Feb '23	10,320	109	5	19	20	11	19	9	3	15	8	0	1.1%
Jan '23	9,368	82	3	15	19	7	18	8	5	6	1	0	.88%
Dec '22	17,137	173	8	42	36	18	19	16	7	20	7	0	1.0%
Nov '22	14,179	152	9	41	32	8	23	9	13	14	3	0	1.1%
Oct '22	9,767	128	5	25	28	9	15	11	15	12	8	0	1.3%
TOTALS	128,745	1,338	60	326	245	118	199	95	81	145	72	0	1.1%

* Note: WAR = Warrant, FeI = Felony, State = State Prohibitor (includes Juvenile Adjudications, Court Orders, and domestic Assault under 76-5-102 that cannot be included in the federal MCDV numbers), DV = Domestic Violence, Drug = Drug Prohibitor, Ment = /Mental Defective, IA = Illegal Alien, P O = Protective Order, PF = Pending Felony, DD = Dishonorable Discharge



FIREARM CHECKS BY COUNTY

SECOND QUARTER 2023

There were 25,838 regular firearm requests to purchase or redeem weapons during the 3rd quarter of 2023. 255 requests were denied. The following tables reflect transfer requests by county, and the % of checks.

COUNTY	REQUESTS	PERCENT	COUNTY	REQUESTS	PERCENT
BEAVER	182	.7%	PIUTE	0	.0%
BOX ELDER	211	.82%	RICH	2	.01%
CACHE	1104	4.27%	SALT LAKE	7184	27.8%
CARBON	271	.1.05%	SAN JUAN	52	.2%
DAGGETT	0	0.0%	SANPETE	324	1.25%
DAVIS	2033	7.87%	SEVIER	307	1.19%
DUCHESNE	363	1.4%	SUMMIT	173	.67%
EMERY	75	.29%	TOOELE	674	2.61%
GARFIELD	65	.25%	UINTAH	864	3.34%
GRAND	126	.49%	UTAH	4937	19.11%
IRON	973	3.77%	WASATCH	313	1.21%
JUAB	75	.29%	WASHINGTON	2377	9.2%
KANE	57	.22%	WAYNE	31	.12%
MILLARD	193	.75%	WEBER	2772	10.73%
MORGAN	100	.39%	TOTAL	25,838	100%

All percentages rounded

Recording process for counties corrected in October 2014

DENIALS

Month	Total	Denials	Denial Reasons							Denial %			
			WAR	Fel	State	*D V	Drug	Ment	IA	*P O	PF	DD	
Sep '23	9098	85	5	16	8	8	12	5	10	14	7	0	0.93%
Aug '23	8471	90	1	26	6	9	16	6	8	7	11	0	1.0%
July '23	8269	80	1	18	7	12	12	9	2	8	11	0	0.96%

* Note: WAR = Warrant, FeI = Felony, State = State Prohibitor (includes Juvenile Adjudications, Court Orders, and domestic Assault under 76-5-102 that cannot be included in the federal MCDV numbers), , DV = Domestic Violence, Drug = Drug Prohibitor, Ment = Mental Defective, IA = Illegal Alien, PO = Protective Order, PF = Pending Felony, DD = Dishonorable Discharge

1,341 Regular Firearm Requests were pawn redemptions, of which 26 (1.9%) were denied. 24,497 Regular Firearm Requests were sales of new or used weapons, of which 229 (0.9%) were denied.

There were 19,897 requests for Concealed Firearm Permit Verifications for the 2nd Qtr. of 2023 for the purchase or redemption of firearms.

CONCEALED FIREARM THIRD QUARTER 2023

OVERVIEW
689,630 Total Valid Permits as of September 30, 2023
427,631 Permit Holders are non-residents
261,999 Permit Holders are Utah residents
10,541 Permits Issued 3rd Quarter
20,728 Permits Renewed 3rd Quarter
197 Applications Denied 3rd Quarter
112 Permits Revoked 3rd Quarter
320 Permits Suspended 3rd Quarter
2,059 Total Valid Provisional Permits as of September 30, 2023
89 Provisional Permit Holders are non-residents
1,970 Provisional Permit Holders are Utah residents
307 Provisional Permits Issued 3rd Quarter
1 Provisional Permits Denied 3rd Quarter
5 Provisional Permits Suspended 3rd Quarter
0 Provisional Permits Revoked 3rd Quarter

635 new concealed carry applications or active concealed firearm permits were denied, revoked or suspended during the 3rd Quarter of 2023. The applicant has the right to appeal to the Concealed Firearm Review Board, which will review the reason for denial. Approximately 20 revocation, denial, and suspension appeals are reviewed by the Concealed Firearm Review Board each quarter; the Board overturns approximately 1% after review.

A permit application may be denied for any of the following reasons:

1. Felony conviction

- 2. Convicted of an offense involving the use of alcohol
- 3. Convicted of a crime of violence
- 4. Convicted of any offenses involving controlled substance

5. Convicted of an offense of moral turpitude (fraud, theft, tax evasion, issuing bad checks, robbery, bribery, perjury, extortion, arson, criminal mischief, falsifying government records, forgery, receiving stolen property, burglary, vandalism, kidnapping)

6. Convicted of an offense involving domestic violence

7. Has been adjudicated as mentally incompetent

8. Is not qualified to purchase and possess a dangerous weapon or handgun pursuant to federal or Utah state law

9. Cause to believe applicant may be a danger to self or others by evidence including but not restricted to:

A. Past pattern of behavior involving unlawful violence or threats of unlawful violence

B. Past participation in incidents involving unlawful violence or threats of unlawful violence

C. Conviction of any offense in involving weapons violations

10. Submitting insufficient fingerprints for the Federal Bureau of Investigation to conduct a search of its files for criminal history information.

When assessing good character, the bureau may consider mitigating circumstances. Mitigating circumstances may include length of time since an offense, number of offenses, and type of offenses.

DENIALS 3rd QUARTER 2023

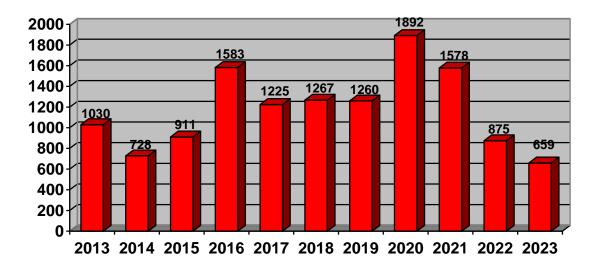
198 Concealed Carry Permit applications were denied during the 3rd Quarter of 2023. Listed below are the reasons for denial.

REASON	JULY '23	AUG '23	SEPT '23
ALCOHOL VIOLATION	17	11	9
PROTECTIVE ORDER	0	2	2
WANTED PERSON	1	1	2
FIREARM OFFENSE	0	0	0
THREAT TO SELF/OTHERS	2	0	0
DOMESTIC VIOLENCE	9	13	6
MORAL TURPITUDE	6	14	8
CONTROLLED SUBSTANCE	2	12	1
FELONY	21	35	11
INSUFFICIENT FINGERPRINTS	0	0	0
OTHER	3	6	4
TOTAL	61	94	43

Felonies included:

Forged Instrument Grand Theft Driving While Intoxicated Rape Burglary Assault on Police Officer Stalking Distribution of Cocaine Forgery Aggravated Sexual Battery Insurance Fraud Murder

*Some permit holders had multiple charges, however only the most serious charge is represented.



DENIALS

REVOCATIONS 3rd QUARTER 2023

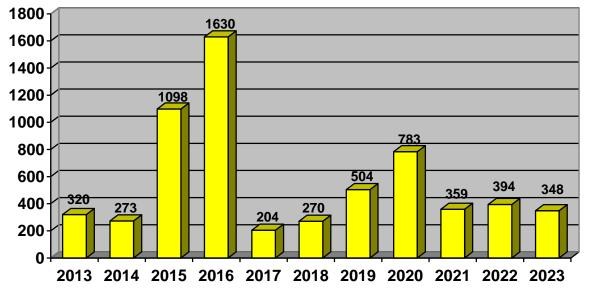
112 Concealed Carry Permits were revoked during the 3rd Quarter of 2023. Listed below are the reasons for revocation.

REASON	JULY '23	AUG '23	SEPT '23
ALCOHOL VIOLATION	27	13	25
PROTECTIVE ORDER	0	0	0
WANTED PERSON	0	0	0
FIREARM OFFENSE	0	0	0
THREAT TO SELF/OTHERS	3	2	3
DOMESTIC VIOLENCE	0	3	4
MORAL TURPITUDE	2	6	6
CONTROLLED SUBSTANCE	1	1	3
FELONY	1	7	5
INSUFFICIENT FINGERPRINTS	0	0	0
OTHER	0	0	0
TOTAL	34	32	46

Felonies included:

Assault Theft Possession of Controlled Substance Threats of Violence Criminal Recklessness Wire Fraud

*Some permit holders had multiple charges, however only the most serious charge is represented.



REVOCATIONS

SUSPENSIONS 3rd QUARTER 2023

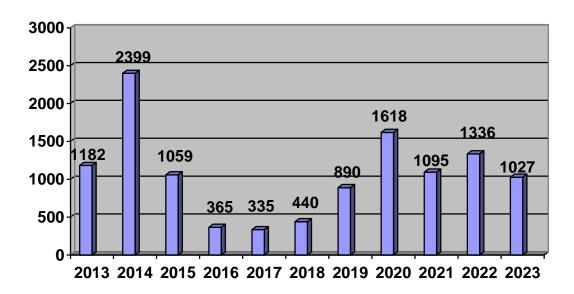
325 Concealed Carry Permits were suspended during the 3rd Quarter of 2023. Listed below are the reasons for suspension.

REASON	JULY '23	AUG '23	SEPT '23
ALCOHOL VIOLATION	4	3	13
PROTECTIVE ORDER	37	25	49
WANTED PERSON	5	5	6
FIREARM OFFENSE	0	0	0
THREAT TO SELF/OTHERS	2	6	4
DOMESTIC VIOLENCE	2	4	3
MORAL TURPITUDE	15	5	17
CONTROLLED SUBSTANCE	2	3	4
FELONY	36	25	37
INSUFFICIENT FINGERPRINTS	0	0	0
OTHER	4	5	4
TOTAL	107	81	137

Felonies included:

Domestic Violence Sex with Minor Aggravated Assault Homicide Aggravated Robbery Sodomy on a Child Damage Jails Forcible Sex Abuse

*Some permit holders had multiple charges, however only the most serious charge is represented.



SUSPENSIONS